
FUND UPDATE YOUR INVESTMENT PERFORMANCE







CONTENTS



🖺 Market Outlook 🔓 Fund Performance 🔓 Contents 🗳 Individual Funds 🗳 Group Funds 🚮 < 🔪 🖂

INDIVIDUAL FUNDS

Click on the Fund Name for details

MARKET OUTLOOK	2	KOTAK GUARANTEED GROWTH FUND (ULIF-013-27/06/03-GRTGWTFND-107)	26
FUND PERFORMANCE OF ULIP FUNDS	7	KOTAK GUARANTEED BALANCED FUND (ULIF-010-27/06/03-GRTBALFND-107)	27
PRODUCT - FUND MATRIX	10	PENSION CLASSIC OPPORTUNITIES FUND (ULIF-042-07/01/10-PNCLAOPFND-107)	28
CLASSIC OPPORTUNITIES FUND (ULIF-033-16/12/09-CLAOPPFND-107)	12	KOTAK PENSION OPPORTUNITIES FUND (ULIF-032-17/07/09-PNOPPFND-107)	29
FRONTLINE EQUITY FUND (ULIF-034-17/12/09-FRLEQUFND-107)	13	PENSION FRONTLINE EQUITY FUND (ULIF-044-11/01/10-PNFRLEQFND-107)	30
DYNAMIC FLOOR FUND II (ULIF-035-17/12/09-DYFLRFND2-107)	14	PENSION GUARANTEE FUND (ULIF-038-21/12/09-PNGRTFND-107)	31
BALANCED FUND (ULIF-037-21/12/09-BALKFND-107)	15	KOTAK PENSION GROWTH FUND (ULIF-030-07/01/09-PNGWTFND-107)	32
KOTAK OPPORTUNITIES FUND (ULIF-029-02/10/08-OPPFND-107)	16	KOTAK PENSION FLOOR FUND (ULIF-031-13/07/09-PNFLRFND-107)	33
KOTAK AGGRESSIVE GROWTH FUND (ULIF-018-13/09/04-AGRGWTFND-107)	17	PENSION FLOOR FUND II (ULIF-043-08/01/10-PNFLRKFND2-107)	34
GUARANTEE FUND (ULIF-048-05/02/10-GRTFND-107)	18	KOTAK PENSION BALANCED FUND (ULIF-011-27/06/03-PNBALFND-107)	35
MONEY MARKET FUND (ULIF-041-05/01/10-MNMKKFND-107)	19	PENSION BALANCED FUND II (ULIF-046-24/01/10-PNBALFND2-107)	36
KOTAK DYNAMIC GROWTH FUND (ULIF-012-27/06/03-DYGWTFND-107)	20	KOTAK PENSION BOND FUND (ULIF-017-15/04/04-PNBNDFND-107)	37
DYNAMIC FLOOR FUND (ULIF-028-14/11/06-DYFLRFND-107)	21	KOTAK PENSION GILT FUND (ULIF-008-27/06/03-PNGLTFND-107)	38
KOTAK DYNAMIC BALANCED FUND (ULIF-009-27/06/03-DYBALFND-107)	22	KOTAK PENSION FLOATING RATE FUND (ULIF-022-07/12/04-PNFLTRFND-107)	39
KOTAK DYNAMIC BOND FUND (ULIF-015-15/04/04-DYBNDFND-107)	23	PENSION MONEY MARKET FUND II (ULIF-039-28/12/09-PNMNMKFND-107)	40
KOTAK DYNAMIC GILT FUND (ULIF-006-27/06/03-DYGLTFND-107)	24	KOTAK ADVANTAGE MULTIPLIER FUND II (ULIF-026-21/04/06-ADVMULFND2-107)	41
KOTAK DYNAMIC FLOATING RATE FUND (ULIF-020-07/12/04-DYFLTRFND-107)	25	DISCONTINUED POLICY FUND (ULIF-050-23/03/11-DISPOLFND-107)	42

GROUP FUNDS

Click on the Fund Name for details

KOTAK GROUP DYNAMIC FLOOR FUND (ULGF-015-07/01/10-DYFLRFND-107)	44	KOTAK GROUP SECURE CAPITAL FUND (ULGF-016-12/04/11-SECCAPFND-107)	50
KOTAK GROUP BALANCED FUND (ULGF-003-27/06/03-BALFND-107)	45	KOTAK GROUP SHORT TERM BOND FUND (ULGF-018-18/12/13-SHTRMBND-107)	51
KOTAK GROUP BOND FUND (ULGF-004-15/04/04-BNDFND-107)	46	KOTAK GROUP PRUDENT FUND (ULGF-019-04/07/17-KGPFFND-107)	52
KOTAK GROUP GILT FUND (ULGF-002-27/06/03-GLTFND-107)	47	ANNEXURE	53
KOTAK GROUP FLOATING RATE FUND (ULGF-005-07/12/04-FLTRFND-107)	48	DISCLAIMER	57
KOTAK GROUP MONEY MARKET FUND (ULGF-001-27/06/03-MNMKFND-107)	49		



🖺 Market Outlook 🔓 Fund Performance 🔓 Contents 🔮 Individual Funds 🗳 Group Funds 🚮 🔍 🔪 🖂

Month Gone By – Markets

Month Gone By – Markets (period ended September 30, 2021)

Markets continued to tick up in the month of September although they scaled back from the highs registered during the month. The Nifty index was up 2.8% for the month of September. Realty, Telecom and Utilities have been the frontrunner sectors while Metals and Materials have been the laggards. The INR has been broadly on a depreciating trend over the month. Energy prices have been on a boil and that has put pressure on the Indian Rupee. The 10y benchmark averaged at 6.18% in September and ended the month flat at 6.22%.

One of the major events for the month of September was the Fed signalling that tapering could begin this year. FOMC members generally believe that asset purchases could be completed by middle of 2022, which would mean an announcement of tapering could come as soon as Novermber with the actual tapering beginning in December implying a faster rate of tapering this time than in 2013. As per the FOMC dot plot, the median projection of Fed rate lift-off has been advanced to 2022 as opposed to 2023 (June FOMC projection). Further, FOMC now projects 3 rate hikes by end 2023 compared to 2 hikes in the previous projections. Nonetheless, Jay Powell mentioned that criteria for lift-off will be a lot more stringent than criteria for tapering.

In the eastern part of the world, China saw the emergence of a crisis arising from real-estate giant Evergrande on the brink of default. Evergrande is China's second largest real estate company, owns more than 1300 projects in 280 cities, has 200,000 employees and its equity and debt is included in indices across Asia. After expanding rapidly for years and snapping up assets as China's economy boomed, Evergrande is now snowed under a crushing debt of USD 300bn. While Evergrande by itself is huge but a global financial contagion is unlikely given that China is an inward looking economy financially. However, a slowdown in the Chinese economy is quite possible and consequently the world economy.

In commodities, brent crude averaged USD 74.5/bbl as energy prices soared over the month. Brent crude was up 11% and Natural gas price was up 27%. The OPEC+ is expected to agree on raising output in its next meeting to ease the price pressure so as not to weaken the post-pandemic global recovery. Gold ended the month weaker by 3% as the risk assets continue to dominate globaly.

	1 Month	1 Year	5 Year (CAGR)
Nifty	2.8%	56.6%	15.4%
NSE Midcap 50	10.3%	77.4%	15.9%
NSE Small cap 50	4.0%	83.4%	9.7%
Crisil Composite Bond Index	0.7%	5.8%	7.8%
Gold(\$/oz)	-3.1%	-6.8%	5.9%
Brent Crude(\$/bbl)	7.6%	91.7%	9.9%

Source: Bloomberg



🖺 Market Outlook 🖺 Fund Performance 🔓 Contents 🔓 Individual Funds 🔓 Group Funds 🚮 < 🔪 🖂

Economy



Source: Bloomberg

IIP: July IIP registered an uptick of 11.5% (June: 13.6%) led largely by a pick-up in sequential momentum (7.2% mom). On a sectoral basis, mining activity picked up by 19.5% yoy (June: 23.1%), electricity production by 11.1% (8.3%), and manufacturing activity by 10.5% (13%). Compared to July 2019, IIP was 0.3% lower, with manufacturing activity lower by 2.1%. However, electricity production and mining activity were higher by 8.3% and 4.4% respectively. As per the use-based classification, capital goods production grew by 29.5% (June: 26.6%), consumer durables by 20.2% (27.9%), and intermediate goods by 14.1% (22.7). Meanwhile, consumer non-durables production continued to remain weak for the second time in a row ((-) 1.8% compared to (-)4.5% in June) signaling persistence of fragmented pickup in demand.

CPI: August CPI inflation moderated to 5.3% (June: 5.59%) led largely by lower-than-expected food inflation even though core inflation remained elevated. Sequentially, the headline CPI increased 0.2% (compared to 0.7% mom in July). Food and beverages inflation eased to 3.8% compared to 4.5% in July with the food index declining sequentially by 0.1% (+1% mom in July) led by fall in prices of meat and fish, eggs, fruits, and pulses. Core inflation (CPI excluding food, fuel and pan, tobacco) remained flat from July at 5.9% but rose sequentially by 0.5% mom (0.7% mom increase in July). Prices increased across all categories except personal care which declined by 0.1% mom.

Trade Deficit: Trade deficit in September increased sharply to USD 22.9bn (August: USD 13.8 bn) and USD 78.4bn in 1HFY22 (USD 25.9bn in 1HFY21 and USD 88.9bn in 1HFY20). Exports in September increased 21.3% to USD 33.4bn, growing sequentially by 0.5% (July: USD 33.3 bn). Non-oil exports at USD 28.5bn increased 18.7% but declined by 0.2% sequentially. Imports in August rose sharply by 84.7% to USD 56.3bn while increasing sequentially by 19.7% (July: USD 46.4bn). Non-oil imports grew 57.8% to USD 38.9bn (9.9% sequentially). The sharp rise in imports was due to oil imports at USD 17.4bn (50% sequentially) and electronics imports at USD 6.9bn (16.4% sequentially).

Fiscal deficit: The fiscal deficit stood at 31.1% of the Budget Estimates, as compared to 109.3% in the same period last year. In absolute terms, the fiscal deficit was at Rs 4,68,009 crore at the end of August. The main contributors to the lower fiscal deficit were higher net tax revenues at 41.7% of BE vs 17.4% in the corresponding period previous year and non-tax revenues at 61.2% vs 22.4% in the same period last year. At the same time, total expenditure was lower at 36.7% for the period vs 41% in the same period last year.



🖺 Market Outlook 🔓 Fund Performance 🔓 Contents 🗳 Individual Funds 🗳 Group Funds 🚮 < 🔪 🖂

FLOWS

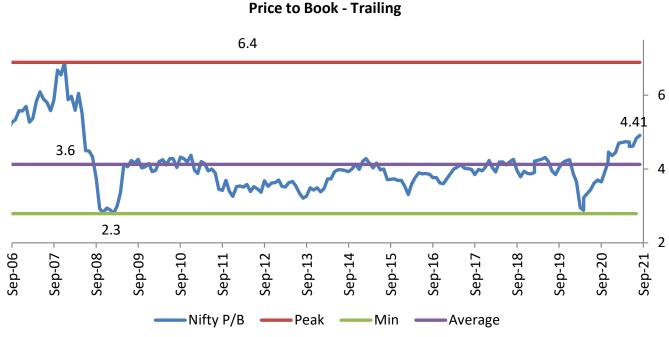
CY Ending	Net FII Flows (\$ Billion)	Net FII Debt (\$ Billion)	Net DII Flows (\$ Billion)
CY 16	3.2	(6.4)	5.4
CY 17	7.8	23.0	14.1
CY 18	(4.4)	(6.9)	15.9
CY 19	14.4	3.7	6.0
CY 20	23.0	(14.1)	(4.8)
YTD CY 21	8.5	3.6	3.7

Source: Bloomberg

Deal flow moderated in September with 16 deals worth ~USD 2.2bn executed (vs 18 deals worth ~USD 3 bn in August). Notable deals included stake sales in SBI Cards (~USD 443mn), HDFC AMC (~USD 411mn) and SBI Life (~USD 366mn).

FIIs were net buyers to the tune of +USD 1.1bn in September (YTD +USD 8.5bn) vs +USD 1bn in August while DII buying was +USD 0.8bn (YTD + USD 3.7bn) vs +USD 0.9bn in August. DII buying was largely driven by Domestic MFs who bought +USD 0.9bn (YTD +USD 3.7bn).

Equity Market Outlook



Source: Bloomberg



📱 Market Outlook 💱 Fund Performance 🗳 Contents 🗳 Individual Funds 🗳 Group Funds 🚮 < 🔪 🖂

Quarterly Earnings: The BSE AllCap index (864 stocks) delivered 166% YoY growth in adjusted profits in 1QFY22 – in part due to favorable base effects from 2020. Close to 45% of YoY growth was on account of materials companies. Among the early releases for next quarter, we expect QoQ revenue growth acceleration across most of IT covered companies led by deal ramp-ups and reversal of supply issues. At the same time, the Auto Cos are likely to post muted nos on the back of Supply side issues related to the Chip Shortage which is currently a world wide problem. The availability of chips going forward will be keenly watched by the market.

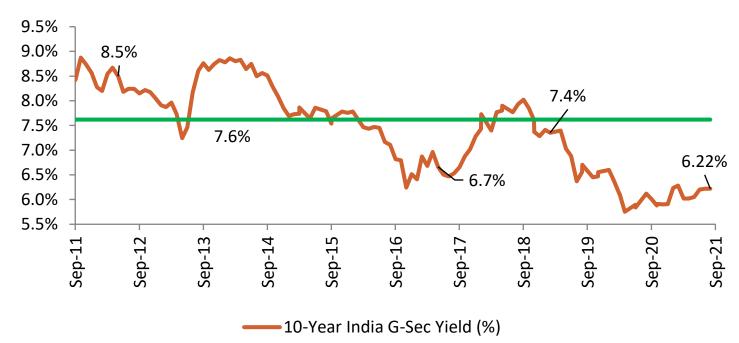
Stock returns are driven more by earnings surprises than by growth. Anticipating business performance vs. expectations is an important part of investing. This has become particularly difficult now as a) the pandemic creates economic volatility, and b) the extent of 'pent up' demand is difficult to ascertain. The reopening / rebound narrative can be used to justify a wide range of forecasts; YoY growth numbers are no longer a benchmark / anchor.

- **Covid:** Daily infection numbers in the state of Kerala have come down too (7DMA from 30K a day to 15K now; positivity rate is down from c.19% in early Sept to 14%+ now). India's positivity rate has come down to 1.6%. The 7DMA of vaccine shots administered has increased sharply from under 2mn a day in the middle of May to over 7.0/8.0mn now. As of 29 September, c.883mn shots have been administered in India, c.48% of population has taken one shot+.
- **Unlock:** With fall in Covid cases, states eased restrictions by allowing restaurants to open with 50% capacity, longer working hours etc. However, Delta Plus variant poses a risk to phase-wise unlocking in some states.
- Vaccination: With over 890mn+ doses administered till date, India's vaccination rollout became the largest globally. ~70% of adult population received at least one dose and ~25% both doses as pace ramped up to ~8mn/day.
- **Monsoon:** After disappointing in July and August, monsoon gathered momentum in September (29% above average). This along with delayed withdrawal restored the expectations of normal average rainfall for the entire season.

kotak life

🖺 Market Outlook 💱 Fund Performance 🗳 Contents 🗳 Individual Funds 🗳 Group Funds 🚮 🔇 🔪 🖂





Source: Bloomberg

It was a tale of two different halves of the month as the fist half saw G-Sec yields start strongly as system liquidity remained well on the surplus side. With CPI also moderating and coming in much lower than expectation coupled with repeated guidance from governor and MPC member on slow pace of accommodation withdrawal, yields came off by 10bps by mid-month. The second half of the month saw some of the rally being reversed with most benchmark bonds closing unchanged for the month except for very short end where yields were higher by 10-15bps. In an indication of RBI's plan for withdrawal of Igiudity, the remaining GSAPs were announced in the form of a twist instead of outright purchase indicating no intention of infusing additonal liquidity. In another indication of RBI attempting to nomrlaize the liquidity in the market, the RBI has been mopping up systemic lgiduity by conducting a series of Variable Rate Reverse Repo (VRRR) auction of varying tenors. This has exerted upward pressure on short-end yields. Surging oil prices breaching USD 80/bbl mark and uptick in USTs were the other factors contributing to the reversal of yields in second half. The H2FY22 G-Sec borrowing calendar came in line with market expectations with no incremental borrowing for shortfall in GST compensation cess. This, however, has not helped market recoup losses given the uncertainty around liquidity absorption.

FUND PERFORMANCE OF ULIP FUNDS



🖫 Market Outlook 🖺 Fund Performance 🖺 Contents 📲 Individual Funds 📲 Group Funds 🚮 🔇 🔪 🖂

Funds available with insurance plans launched on & post Sept. 1, 2010.

Returns As On 30th September 2021	Classic Opportunities Fund (AUM: ₹ 8,74,655.40 Lakhs)	Frontline Equity Fund (AUM: ₹ 1,26,061.53 Lakhs)	Dynamic Floor Fund II (AUM: ₹ 36,543.20 Lakhs)	Balanced Fund (AUM: ₹ 27,200.74 Lakhs)	Guarantee Fund (AUM: ₹ 724.61 Lakhs)	Kotak Dynamic Bond Fund (AUM: ₹ 1,82,969.54 Lakhs)	Kotak Dynamic Gilt Fund (AUM: ₹ 22,168.71 Lakhs)	Kotak Dynamic Floating Rate Fund (AUM: ₹ 2,064.52 Lakhs)	Money Market Fund (AUM: ₹ 60,386.75 Lakhs)	Discontinued Policy Fund (AUM: ₹ 67,974.59 Lakhs)
1 month	2.3	2.6	1.2	1.8	1.8	0.8	0.7	0.1	0.2	0.2
3 months	11.2	11.2	4.0	7.2	6.9	2.2	2.1	1.2	0.7	1.5
6 months	20.4	21.2	6.6	13.1	11.6	3.1	2.7	2.1	1.4	2.3
1 year	56.6	60.6	12.1	33.2	27.6	5.4	4.7	3.6	3.3	4.1
2 years	24.6	26.6	2.8	16.9	12.7	8.2	7.4	4.8	4.2	4.3
3 years	19.0	19.9	5.7	14.7	10.3	10.5	10.2	6.2	5.1	5.0
4 years	14.5	15.9	4.6	11.5	9.3	7.7	7.5	5.4	5.4	5.3
5 years	14.8	15.6	5.6	11.3	9.2	7.5	7.3	5.6	5.7	5.4
6 years	14.6	15.2	6.6	11.5	9.2	8.2	8.1	6.0	6.0	5.7
7 years	14.4	14.7	6.1	11.6	8.3	8.9	9.1	6.4	6.3	6.0
10 years	15.6	15.6	7.3	12.2	8.9	9.0	8.9	7.4	7.1	6.9
Inception	13.7	13.1	6.5	10.9	8.4	8.5	7.6	7.1	6.9	6.9

Funds available with insurance plans launched Prior to Sept. 1, 2010.

Returns As On 30th September 2021	Kotak Opportunities Fund (AUM: ₹ 1,03,223.09 Lakhs)	Kotak Aggressive Growth Fund (AUM: ₹ 31,620.34 Lakhs)	Kotak Dynamic Growth Fund (AUM: ₹6,970.89 Lakhs)	Dynamic Floor Fund (AUM: ₹ 67,051.79 Lakhs)	Kotak Dynamic Balanced Fund (AUM: ₹ 2,001.64 Lakhs)
1 month	2.3	1.7	2.1	1.1	1.5
3 months	11.2	10.4	9.2	3.7	6.7
6 months	20.2	18.9	16.8	6.1	11.0
1 year	56.2	55.1	44.8	11.1	26.8
2 years	24.1	23.7	20.4	2.6	13.5
3 years	18.4	17.5	16.8	5.6	12.6
4 years	13.8	14.4	13.1	4.4	10.0
5 years	14.1	14.2	13.0	5.3	10.1
6 years	13.9	13.9	12.9	6.5	10.4
7 years	13.7	13.5	12.7	6.0	10.7
10 years	15.0	14.7	13.6	7.0	11.7
Inception	17.1	16.1	14.6	8.2	12.8

Returns As On 30th September 2021	Kotak Guaranteed Growth Fund (AUM: ₹ 42,891.46 Lakhs)	Kotak Guaranteed Balanced Fund (AUM: ₹ 3,499.79 Lakhs)	Pension Classic Opportunities Fund (AUM: ₹2,158.89 Lakhs)	Kotak Pension Opportunities Fund (AUM: ₹ 143.84 Lakhs)	Pension Frontline Equity Fund (AUM: ₹ 624.44 Lakhs)	Pension Guarantee Fund (AUM: ₹ 2,092.23 Lakhs)
1 month	1.0	1.1	2.2	2.0	2.1	1.8
3 months	3.4	3.3	9.0	9.2	9.9	7.3
6 months	6.0	5.5	13.7	14.7	16.1	12.1
1 year	10.9	10.2	42.6	42.5	47.1	28.8
2 years	-1.1	0.9	18.3	19.5	21.2	13.9
3 years	2.7	4.4	15.0	15.5	16.6	11.0
4 years	2.5	3.8	11.5	11.7	13.5	9.9
5 years	4.1	5.0	12.4	12.4	13.5	9.7
6 years	5.4	6.2	12.7	12.5	13.5	9.6
7 years	6.4	7.1	12.7	12.5	13.3	8.7
10 years	8.0	8.3	14.5	14.0	14.6	9.1
Inception	11.1	10.5	13.0	12.3	12.9	8.1

FUND PERFORMANCE OF ULIP FUNDS



🖫 Market Outlook 🖺 Fund Performance 🖺 Contents 📲 Individual Funds 📲 Group Funds 🚮 < 🔪 🖂

Funds available with insurance plans launched Prior to Sept. 1, 2010.

Returns As On 30th September 2021	Kotak Pension Growth Fund (AUM: ₹ 249.37 Lakhs)	Kotak Pension Floor Fund (AUM: ₹ 254.99 Lakhs)	Pension Floor Fund II (AUM: ₹ 862.00 Lakhs)	Kotak Pension Balanced Fund (AUM: ₹ 4,671.95 Lakhs)	Pension Balanced Fund II (AUM: ₹ 64.74 Lakhs)	Kotak Pension Bond Fund (AUM: ₹ 845.50 Lakhs)	Kotak Pension Gilt Fund (AUM: ₹ 220.14 Lakhs)	Kotak Pension Floating Rate Fund (AUM: ₹ 74.54 Lakhs)	Pension Money Market Fund II (AUM: ₹ 236.84 Lakhs)
1 month	0.5	0.9	0.8	0.9	0.9	0.7	0.5	0.1	0.2
3 months	2.3	3.3	2.9	2.8	4.3	2.0	1.9	1.0	0.6
6 months	3.9	5.3	4.7	4.3	7.6	3.0	3.0	1.8	1.2
1 year	7.6	10.3	9.7	8.0	20.5	5.8	5.3	3.6	2.4
2 years	-3.1	1.5	1.2	0.0	12.6	8.2	7.0	4.8	3.6
3 years	1.4	4.7	4.7	3.8	11.5	10.6	9.9	6.3	4.7
4 years	1.6	3.8	3.9	3.1	9.3	7.7	7.3	5.5	5.1
5 years	3.3	4.8	5.0	4.5	9.6	7.5	7.2	5.7	5.4
6 years	4.7	6.0	6.1	5.7	10.0	8.2	8.0	6.0	5.8
7 years	5.7	5.6	5.7	6.7	10.3	8.9	8.9	6.5	6.2
10 years	7.5	6.8	7.0	8.0	11.4	9.0	8.8	7.4	7.0
Inception	8.4	6.0	6.3	10.5	10.0	8.6	7.7	7.1	6.8

FUND PERFORMANCE OF ULIP FUNDS



🖺 Market Outlook 💱 Fund Performance 🗳 Contents 🗳 Individual Funds 🗳 Group Funds 🚮 🔇 🔪 🖂

KOTAK GROUP PLANS

Returns As On 30th September 2021	Kotak Group Dynamic Floor Fund (AUM: ₹ 422.69 Lakhs)	Kotak Group Balanced Fund (AUM: ₹ 1,75,247.34 Lakhs)	Kotak Group Bond Fund (AUM: ₹ 2,23,672.98 Lakhs)	Kotak Group Gilt Fund (AUM: ₹ 13,388.27 Lakhs)	Kotak Group Floating Rate Fund (AUM: ₹ 10,922.34 Lakhs)	Kotak Group Money Market Fund (AUM:₹ 3.93 Lakhs)	Kotak Group Secure Capital Fund (AUM: ₹ 86,049.64 Lakhs)	Kotak Group Prudent Fund (AUM: ₹ 21,364.06 Lakhs)
1 month	0.5	1.8	0.8	0.8	0.2	-0.1	0.8	1.2
3 months	2.1	7.5	2.3	2.1	1.3	-0.2	2.2	3.7
6 months	3.4	13.9	3.3	2.8	2.4	0.5	3.2	6.1
1 year	6.3	34.4	5.8	4.8	4.0	11.8	5.7	13.6
2 years	1.6	18.6	8.8	7.6	5.2	13.5	8.6	11.1
3 years	5.0	16.1	11.1	10.4	6.7	9.8	10.8	12.4
4 years	4.1	12.7	8.2	7.7	5.9	8.6	8.0	n.a
5 years	5.0	12.5	8.0	7.5	6.1	7.7	7.9	n.a
6 years	6.0	12.4	8.7	8.4	6.5	7.4	8.5	n.a
7 years	5.7	12.5	9.4	9.3	6.9	7.5	9.2	n.a
10 years	7.0	13.1	9.5	9.1	7.9	n.a	9.3	n.a
Inception	6.2	13.6	9.1	7.9	7.5	7.7	9.2	43.8

KOTAK FIXED MATURITY PLANS

Returns As On 30th September 2021	Kotak Group Short Term Bond Fund (AUM: ₹ 10,664.47 Lakhs)
1 month	0.3
3 months	1.7
6 months	2.8
1 year	4.6
2 years	6.2
3 years	7.6
4 years	6.5
5 years	6.6
6 years	n.a
7 years	n.a
10 years	n.a
Inception	7.0

KOTAK PRIVILEDEGE ASSURANCE PLANS

Returns As 30th September 2021	Kotak Advantage Multiplier Fund II (AUM: ₹ 0.45 Lakhs)
1 month	0.3
3 months	1.5
6 months	1.5
1 year	1.3
2 years	2.4
3 years	3.9
4 years	3.0
5 years	3.0
6 years	3.2
7 years	3.6
10 years	4.3
Inception	4.5

Returns less than or equal to a year are absolute. Returns greater than a year are compounded annualised.

NO. OF FUNDS MANAGED BY FUND MANAGER								
Sr No.	Fund Manager	Equity	Debt	Balanced				
1	Gajendra Manavalan	NA	15	25				
2	Hemant Kanawala	5	NA	9				
3	Rohit Agarwal	2	NA	9				

Mr. Gajendra Manavalan – Debt Fund Manager

Mr. Gajendra has overall experience of over 16 years and has been associated with the Kotak Group since July 2012. His key responsibilities include management of fixed income portfolios in Unit Linked portfolios. Gajendra is a Bachelor of Engineering (2001) from Bangalore University and has done MBA (Finance), ICFAI Business School (2004).

Mr. Hemant Kanawala – Head Equities

Mr. Kanawala has over 24 years of experience in capital markets, of which 19 years has been with Kotak Group. While in Kotak he has managed Funds in PMS, Offshore and Life Insurance Mr. Kanawala has done PGDBM, IIM Lucknow (1995) and BE, Mumbai University (1993)

Mr. Rohit Agarwal– Equity Fund Manager

Mr. Rohit Agarwal has over 10 years of experience in capital markets, looks at the Unit Linked Equity funds at Kotak Life Insurance. Before joining Kotak in 2011, Mr. Agarwal was associated with JP Morgan for about 6 years. Rohit is a Bachelor of Commerce (2001) and has done PGDBM, Symbiosis Pune (2005).

PRODUCT - FUND MATRIX*



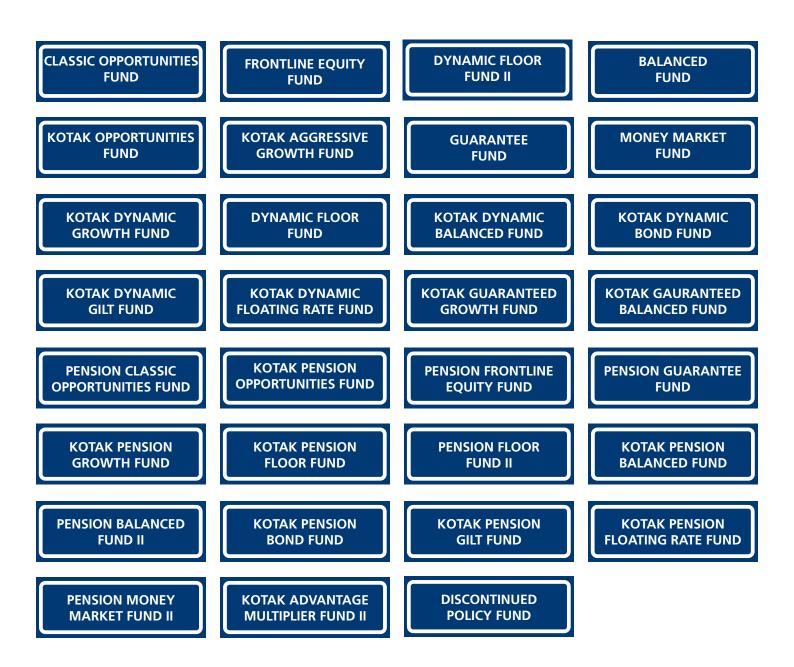
🖺 Market Outlook 🖺 Fund Performance 🖺 Contents 🔓 Individual Funds 🔓 Group Funds 🚮 < 📡 🖂

		Kotak Wealth Insurance	Kotak Ace Investment	Kotak Single Invest Advantage	Kotak Headstart Child Assure	Kotak Platinum	Kotak Invest Maxima
	Classic Opportunities Fund	\checkmark	\checkmark	\checkmark	✓	✓	✓
Funds	Frontline Equity Fund	\checkmark	\checkmark	\checkmark	✓	\checkmark	✓
	Balanced Fund	\checkmark	\checkmark	×	✓	\checkmark	✓
	Dynamic Bond Fund	\checkmark	\checkmark	\checkmark	✓	\checkmark	\checkmark
Fur	Dynamic Floating Rate Fund	\checkmark	\checkmark	×	✓	\checkmark	×
	Money Market Fund	\checkmark	\checkmark	\checkmark	\checkmark	\checkmark	\checkmark
	Dynamic Gilt Fund	\checkmark	\checkmark	\checkmark	✓	\checkmark	×
	Discontinued Policy Fund	\checkmark	\checkmark	\checkmark	✓	✓	✓

*currently active plans



Sundarket Outlook Sundare Fund Performance Contents Sundaridual Funds Sundaria Contents Sundaria



CLASSIC OPPORTUNITIES FUND

(ULIF-033-16/12/09-CLAOPPFND-107)

🔮 Market Outlook 💱 Fund Performance 🗳 Contents 🗳 Individual Funds 🗳 Group Funds 🚮 🔇 🔪 🖂

Investment Objective


Aims to maximize opportunity for you through long-term capital growth, by holding a significant portion in a diversified and flexible mix of large / medium sized company equities

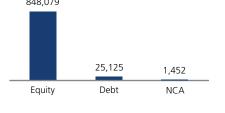
1	Date of Incep	otion
16 th Dece	mber 2009	
₹	AUM (in Lal	chs)
8,74,655	.40	
₹	NAV	
45.3002		
<u>R</u>	Fund Manag	ger
Equity :	Hemant Kan	iawala
Debt :	Gajendra Ma	anavalan
A		
B	enchmark D	etails
Equity - 1	00% (BSE 200))
J L	lodified Dur	ation
	lodified Dur	ation
Debt & N		o.003


🕒 Asset Allocation		
	Approved (%)	Actual (%)
Equity	75 - 100	97
Gsec / Debt	00 - 25	0
MMI / Others	00 - 25	3

Performance Meter				
	Classic Opportunities Fund (%)	Benchmark (%)		
1 month	2.3	3.1		
3 months	11.2	11.6		
6 months	20.4	21.1		
1 year	56.6	59.3		
2 years	24.6	26.0		
3 years	19.0	18.0		
4 years	14.5	15.5		
5 years	14.8	15.4		
6 years	14.6	14.7		
7 years	14.4	12.9		
10 years	15.6	14.1		
Inception	13.7	11.4		
	ormance is not of future perfor			

🗐 Portfolio	
Holdings	% to Fund
Equity	96.96
Reliance Industries Ltd	6.96
Infosys Ltd	6.06
ICICI Bank Ltd	5.91
Larsen And Toubro Ltd	4.07
SBI ETF Nifty Bank	4.00
Tata Consultancy Services Ltd	3.80
HDFC Bank Ltd	3.50
Kotak Banking ETF - Dividend Payout Option	3.32
Hindustan Unilever Ltd	2.40
Bharti Airtel Ltd	2.35
UltraTech Cement Ltd	2.34
State Bank of India	2.31
Bajaj Finance Ltd	2.29
Maruti Suzuki India Ltd	1.71
S R F Ltd	1.66
HCL Technologies Ltd	1.63
Sun Pharmaceuticals Ltd	1.59
Axis Bank Ltd	1.49
Housing Development Finance Corp. Ltd	1.49
Mahindra & Mahindra Ltd	1.47
Others	36.61
ММІ	2.87
NCA	0.17









FRONTLINE EQUITY FUND

(ULIF-034-17/12/09-FRLEQUFND-107)

🔮 Market Outlook 🗳 Fund Performance 🗳 Contents 🗳 Individual Funds 🗳 Group Funds 🚮 🔇 🔪 🖂

Investment Objective

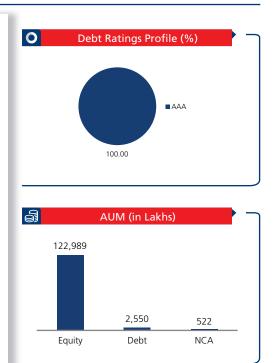
Aims for a high level of capital growth for you, by holding a significant portion in large sized company equities

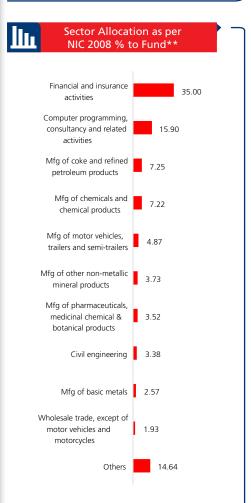
1 C	Date of Ince	ption
17 th Dece	mber 2009	
7		
	AUM (in La	khs)
1,26,061.	.55	
₹	NAV	
42.7052		
L.	Fund Mana	ger
Equity : Debt :	Rohit Agarw Gajendra M	
<mark>Р</mark> В	enchmark D	Details
Equity - 1	00% (BSE 100)
D N	lodified Du	ration
-		

🕒 Asset Allocation		
	Approved (%)	Actual (%)
Equity	60 - 100	98
Gsec / Debt	00 - 40	0
MMI / Others	00 - 40	2

P	Performance Meter				
	Frontline Equity Fund (%)	Benchmark (%)			
1 month	2.6	2.9			
3 months	11.2	11.7			
6 months	21.2	20.3			
1 year	60.6	57.0			
2 years	26.6	24.3			
3 years	19.9	17.1			
4 years	15.9	15.1			
5 years	15.6	15.1			
6 years	15.2	14.2			
7 years	14.7	12.1			
10 years	15.6	13.6			
Inception	13.1	11.0			
Past perfo indicative of	Past performance is not necessarily indicative of future performance				

Holdings	% to Fund
Equity	97.56
Reliance Industries Ltd	7.25
Infosys Ltd	6.85
ICICI Bank Ltd	5.81
Tata Consultancy Services Ltd	5.36
SBI ETF Nifty Bank	3.90
ICICI Prudential Bank ETF Nifty Bank Index	3.67
HDFC Bank Ltd	3.52
Larsen And Toubro Ltd	3.38
Kotak Banking ETF - Dividend Payout Option	3.09
State Bank of India	2.63
Axis Bank Ltd	2.55
S R F Ltd	2.17
ICICI Prudential IT ETF	2.07
Housing Development Finance Corp. Ltd	2.04
Maruti Suzuki India Ltd	1.99
Hindustan Unilever Ltd	1.80
Bajaj Finance Ltd	1.77
Mahindra & Mahindra Ltd	1.68
Hindalco Industries Ltd	1.48
UltraTech Cement Ltd	1.47
Others	33.10
MMI	2.02
NCA	0.41








DYNAMIC FLOOR FUND II

(ULIF-035-17/12/09-DYFLRFND2-107)

🔮 Market Outlook 💱 Fund Performance 🗳 Contents 🗳 Individual Funds 🗳 Group Funds 🚮 🔍 🔪 🖂

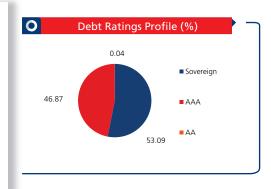
Investment Objective

Aims to provide you with stable long-term inflation beating growth over medium to long-term and defend your capital against short-term capital shocks.

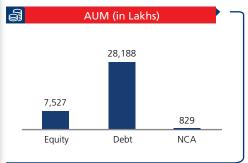


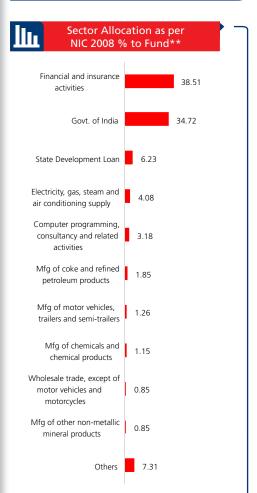
Debt	00 - 100	76
MMI / Others	00 - 40	3
1 F	Performance	Meter
	Dynamic Floor Fund II (%)	Benchmark (%)
1 month	1.2	1.5
3 months	4.0	5.7
6 months	6.6	9.4
1 year	12.1	22.9
2 years	2.8	14.9
3 years	5.7	13.4
4 years	4.6	11.2
5 years	5.6	11.0
6 years	6.6	10.9
7 years	6.1	10.5
10 years	7.3	10.9
Inception	6.5	9.7

Holdings	% to Fund
Equity	20.60
Reliance Industries Ltd	1.54
Infosys Ltd	1.45
ICICI Bank Ltd	1.26
Tata Consultancy Services Ltd	1.01
SBI ETF Nifty Bank	0.87
ICICI Prudential Bank ETF Nifty Bank Index	0.78
Kotak Banking ETF - Dividend Payout Option	0.77
HDFC Bank Ltd	0.75
Larsen And Toubro Ltd	0.65
State Bank of India	0.62
Axis Bank Ltd	0.62
Maruti Suzuki India Ltd	0.50
ICICI Prudential IT ETF	0.44
Mahindra & Mahindra Ltd	0.42
S R F Ltd	0.41
Housing Development Finance Corp. Ltd	0.39
Bajaj Finance Ltd	0.37
Hindalco Industries Ltd	0.36
UltraTech Cement Ltd	0.34
Somany Ceramics Ltd	0.32
Others	6.74
G-Sec	47.09
GOI FRB - 22.09.2033	12.54
6.10% GOI - 12.07.2031	3.20
6.76% GOI - 22.02.2061	2.91
6.79% GOI - 15.05.2027	2.90
6.79% GOI - 26.12.2029	2.56
8.54% REC - 15.11.2028	2.55
1.44% INFLATION INDEX GS 2023	2.49
6.67% GOI - 17.12.2050	2.33
6.64% GOI - 16.06.2035	1.30
7.69% GOI - 17.06.2043	1.09
Others	13.22
Corporate Debt	29.25
7.35% Bajaj Finance Ltd - 10.11.2022	2.58
8.56% REC - 29.11.2028	2.34
8.55% HDFC - 27.03.2029	1.52
7.85% PFC - 03.04.2028	1.51
7.25% HDFC - 17.06.2030	1.50
8.5383% Bajaj Finance Ltd - 07.06.2022	1.21
7.09% HDB Financial services Ltd - 17.04.2023	0.79
9.39% LIC Housing Finance - 23.08.2024 - P - 26.08.15	0.78
5.78% HDFC - 25.11.2025	0.74
5.10% Sundaram Finance - 01.12.2023	0.69
Others	15.59
ммі	0.79
NCA	2.27



kotak life





**NIC 2008 - Industrial sector as defined under National Industrial Classification 2008.

Past performance is not necessarily

indicative of future performance

BALANCED FUND

(ULIF-037-21/12/09-BALKFND-107)

📱 Market Outlook 🖺 Fund Performance 🗳 Contents 🗳 Individual Funds 🗳 Group Funds 🚮 🔇 🔪 🖂

cokotak life

Investment Objective

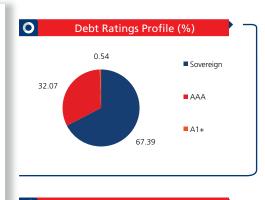
Aims for moderate growth for you by holding a diversified mix of equities and fixed interest instruments.

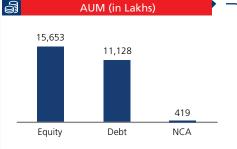
 Date of Inception 21th December 2009 AUM (in Lakhs) 27,200.74 NAV 33.7352 Fund Manager Equity : Rohit Agarwal 	_
AUM (in Lakhs) 27,200.74 NAV 33.7352 Fund Manager Equity :	_
27,200.74	
27,200.74	
₹ NAV 33.7352 X Fund Manager Equity : Rohit Agarwal	-
33.7352	
33.7352	
Fund Manager Equity : Rohit Agarwal	. –
Equity : Rohit Agarwal	
Equity : Rohit Agarwal	_
.,	
Debt : Gajendra Manavalan	
	_
🙅 Benchmark Details	
Equity - 60% (BSE 100);	
Debt - 40% (Crisil Composite Bond)	_
Modified Duration	
Debt & Money	
Market Instruments : 4.46	
Asset Allocation	_


	Approved (%)	Actual (%)
Equity	30 - 60	58
Gsec / Debt	20 - 70	39
MMI / Others	00 - 40	4

Performance Meter		
	Balanced Fund (%)	Benchmark (%)
1 month	1.8	2.0
3 months	7.2	7.7
6 months	13.1	13.3
1 year	33.2	34.4
2 years	16.9	18.5
3 years	14.7	14.9
4 years	11.5	12.6
5 years	11.3	12.5
6 years	11.5	12.2
7 years	11.6	11.3
10 years	12.2	12.0
Inception	10.9	10.3
Past performance is not necessarily indicative of future performance		

Portfolio	
Holdings	% to Fund
Equity	57.55
Infosys Ltd	4.55
Reliance Industries Ltd	4.33
ICICI Bank Ltd	3.66
Tata Consultancy Services Ltd	3.08
SBI ETF Nifty Bank	2.30
HDFC Bank Ltd	2.19
Larsen And Toubro Ltd	1.99
Kotak Banking ETF - Dividend Payout Option	1.91
ICICI Prudential Bank ETF Nifty Bank Index	1.83
State Bank of India	1.60
Axis Bank Ltd	1.50
S R F Ltd	1.38
Housing Development Finance Corp. Ltd	1.35
ICICI Prudential IT ETF	1.25
Maruti Suzuki India Ltd	1.20
Mahindra & Mahindra Ltd	1.17
Hindustan Unilever Ltd	1.11
Hindalco Industries Ltd	0.92
UltraTech Cement Ltd	0.91
Bharti Airtel Ltd	0.78
Others	18.54
G-Sec	30.56
GOI FRB - 22.09.2033	9.95
6.10% GOI - 12.07.2031	3.43
6.67% GOI - 17.12.2050	2.31
6.76% GOI - 22.02.2061	2.18
6.79% GOI - 15.05.2027	1.73
6.42% NABARD - 25.11.2030	1.23
6.67% GOI - 15.12.2035	1.10
8.15% GOI FCI Bonds - 16.10.22	0.96
6.64% GOI - 16.06.2035	0.86
8.54% REC - 15.11.2028	0.66
Others	6.16
Corporate Debt	8.28
7.35% Bajaj Finance Ltd - 10.11.2022	0.99
5.65% Bajaj Finance Ltd - 10.05.2024	0.58
8.56% REC - 29.11.2028	0.58
7.09% HDB Financial services Ltd - 17.04.2023	0.49
5.78% HDFC - 25.11.2025	0.44
7.85% PFC - 03.04.2028	0.40
7.34% PGC - 15.07.2034	0.39
5.10% Sundaram Finance - 01.12.2023	0.33
7.10% Bajaj Finance Ltd - 10.02.2023	0.23
8.5383% Bajaj Finance Ltd - 07.06.2022	0.23
Others	3.62
MMI	2.08
	2.00







KOTAK OPPORTUNITIES FUND

(ULIF-029-02/10/08-OPPFND-107)

🔮 Market Outlook 💱 Fund Performance 🗳 Contents 🗳 Individual Funds 🗳 Group Funds 🚮 🔇 🔪 🖂

Investment Objective

Aims to maximize opportunity for long term capital growth, by holding a significant portion in a diversified and flexible mix of large/medium sized company equities.

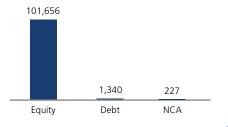
 D	ate of Incer	ation	•
02 nd Octo		JUON	
02 0010	bei 2008		
₹	AUM (in Lal	khs)	•
1,03,223	3.09		
₹	NAV		•
77.9547			
			_
R.	Fund Mana	ger	•
Equity :	Hemant Kar	iawala	•
		iawala	•
Equity : Debt :	Hemant Kan Gajendra Ma	awala anavalan	•
Equity : Debt :	Hemant Kan Gajendra Ma enchmark D	aawala anavalan etails	•
Equity : Debt :	Hemant Kan Gajendra Ma	aawala anavalan etails	•
Equity : Debt :	Hemant Kan Gajendra Ma enchmark D	aawala anavalan etails	•
Equity : Debt : Equity - 1	Hemant Kan Gajendra Ma enchmark D	etails	
Equity : Debt : Equity - 1	Hemant Kan Gajendra Ma enchmark D 00% (BSE 200) lodified Dur	etails	


œ	Asset Allocation	
	Approved (%)	Actual (%)
Equity	75 - 100	98
Gsec / Debt	00 - 25	0
MMI / Others	00 - 25	2

1	Performance Meter	
	Opportunities Fund (%)	Benchmark (%)
1 month	2.3	3.1
3 months	11.2	11.6
6 months	20.2	21.1
1 year	56.2	59.3
2 years	24.1	26.0
3 years	18.4	18.0
4 years	13.8	15.5
5 years	14.1	15.4
6 years	13.9	14.7
7 years	13.7	12.9
10 years	15.0	14.1
Inception	17.1	12.7
Past performance is not necessarily indicative of future performance		

🗐 Portfolio		
Holdings	% to Fund	
Equity	98.48	
Reliance Industries Ltd	7.02	
Infosys Ltd	6.10	
ICICI Bank Ltd	5.96	
SBI ETF Nifty Bank	4.12	
Larsen And Toubro Ltd	4.10	
Tata Consultancy Services Ltd	3.87	
HDFC Bank Ltd	3.57	
Kotak Banking ETF - Dividend Payout Option	3.44	
Hindustan Unilever Ltd	2.40	
Bharti Airtel Ltd	2.37	
UltraTech Cement Ltd	2.36	
Bajaj Finance Ltd	2.33	
State Bank of India	2.33	
Maruti Suzuki India Ltd	1.74	
S R F Ltd	1.66	
HCL Technologies Ltd	1.63	
Sun Pharmaceuticals Ltd	1.59	
Housing Development Finance Corp. Ltd	1.55	
Mahindra & Mahindra Ltd	1.52	
Axis Bank Ltd	1.50	
Others	37.34	
ММІ	1.30	
NCA	0.22	







**NIC 2008 - Industrial sector as defined under National Industrial Classification 2008.

kotak life

KOTAK AGGRESSIVE GROWTH FUND

(ULIF-018-13/09/04-AGRGWTFND-107)

📱 Market Outlook 💱 Fund Performance 🗳 Contents 🗳 Individual Funds 🗳 Group Funds 🚮 🔇 🔪 🖂

kotak life

Investment Objective

Aims for a high level of capital growth by holding a significant portion in large sized company equities.

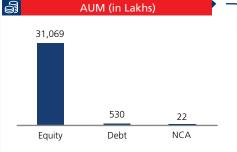
D D	Date of Inception	
13 th Septe	ember 2004	J
۷.	AUM (in Lakhs)	٦
31,620.3	34	J
₹	NAV	ר
126.869	95	
<u>111</u>	Fund Manager	ר
Equity :	Rohit Agarwal	
Debt :		
Dept :	Gajendra Manavalan	J
	Gajendra Manavalan	J
	Gajendra Manavalan enchmark Details	ך ר
В	-	ן ן
В	enchmark Details)]
Equity - 10	enchmark Details	
Equity - 10	enchmark Details	ן] ר

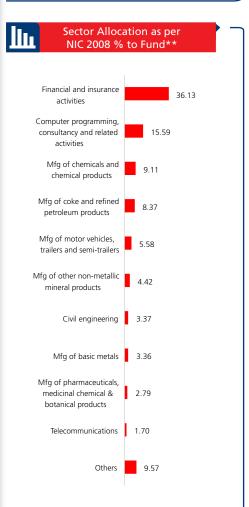
C	Asset Allocation	
	Approved (%)	Actual (%)
Equity	60 - 100	98
Gsec / Debt	00 - 40	0
MMI / Others	00 - 40	2

A Performance Meter		
	Aggressive Growth Fund (%)	Benchmark (%)
1 month	1.7	2.9
3 months	10.4	11.7
6 months	18.9	20.3
1 year	55.1	57.0
2 years	23.7	24.3
3 years	17.5	17.1
4 years	14.4	15.1
5 years	14.2	15.1
6 years	13.9	14.2
7 years	13.5	12.1
10 years	14.7	13.6
Inception	16.1	13.9
Past performance is not necessarily indicative of future performance		

🗐 Portfolio		
Holdings	% to Fund	
Equity	98.26	
Reliance Industries Ltd	7.97	
Infosys Ltd	6.96	
ICICI Bank Ltd	6.65	
Tata Consultancy Services Ltd	5.36	
SBI ETF Nifty Bank	4.59	
HDFC Bank Ltd	3.72	
Kotak Banking ETF - Dividend Payout Option	3.45	
Larsen And Toubro Ltd	3.37	
State Bank of India	3.03	
ICICI Prudential Bank ETF Nifty Bank Index	3.02	
Housing Development Finance Corp. Ltd	2.81	
Axis Bank Ltd	2.78	
S R F Ltd	2.55	
Maruti Suzuki India Ltd	2.30	
Hindustan Unilever Ltd	2.14	
UltraTech Cement Ltd	2.13	
Mahindra & Mahindra Ltd	1.95	
Hindalco Industries Ltd	1.85	
Asian Paints Ltd	1.84	
ICICI Prudential IT ETF	1.77	
Others	28.01	
ММІ	1.68	
NCA	0.07	







GUARANTEE FUND

(ULIF-048-05/02/10-GRTFND-107)

📱 Market Outlook 🖺 Fund Performance 🗳 Contents 🗳 Individual Funds 🗳 Group Funds 🚮 🔇 🔪 🖂

Investment Objective

Aims to provide stable, long-term inflation beating growth over medium to long-term and defend capital against short-term capital shocks

	Date of Ince	ption
05 th Feb	oruary 2010	
Č	AUM (in La	ikhs)
724.6	1	
1	NAV	-
25.53	12	
	- 1. A.A.	-
<u>u</u>	Fund Mana	<u> </u>
Equity Debt :	: Hemant Ka Gajendra N	
	-	
ন্ত	Benchmark I	Details
1 2	37.5% (Nifty);	anasita Dand)
Dept - 6	52.5% (Crisil Con	nposite Bond)
	Modified Du	ration
Debt &		
Market	Instruments :	2.41
	A	-
G	Asset Alloc	
	Approved (%)	Actual (%)
Equity	00 - 75	54

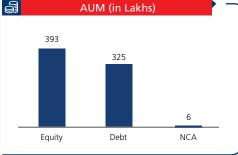
	Approved (%)	Actual (%)
Equity	00 - 75	54
Gsec / Debt	00 - 100	36
MMI / Others	00 - 100	10


🧎 Р	Performance Meter		
	Guarantee Fund (%)	Benchmark (%)	
1 month	1.8	1.5	
3 months	6.9	5.7	
6 months	11.6	9.4	
1 year	27.6	22.9	
2 years	12.7	14.9	
3 years	10.3	13.4	
4 years	9.3	11.2	
5 years	9.2	11.0	
6 years	9.2	10.9	
7 years	8.3	10.5	
10 years	8.9	10.9	
Inception	8.4	10.0	
	rmance is no of future perfo		

Portfolio			
Holdings	% to Fund		
Equity	54.23		
Reliance Industries Ltd	5.00		
Infosys Ltd	3.69		
HDFC Bank Ltd	3.55		
Housing Development Finance Corp. Ltd	2.53		
ICICI Bank Ltd	2.47		
Tata Consultancy Services Ltd	2.32		
Hindustan Unilever Ltd	2.27		
I T C Ltd	2.09		
Larsen And Toubro Ltd	2.08		
Bharti Airtel Ltd	1.83		
Asian Paints Ltd	1.29		
Maruti Suzuki India Ltd	1.24		
Sun Pharmaceuticals Ltd	1.12		
UltraTech Cement Ltd	1.08		
Bajaj Finance Ltd	1.00		
Axis Bank Ltd	1.04		
Mahindra & Mahindra Ltd	0.98		
State Bank of India	0.89		
Hindalco Industries Ltd	0.85		
National Thermal Power Corporation Ltd	0.86		
Others	16.06		
G-Sec	15.88		
1.44% INFLATION INDEX GS 2023	5.74		
7.10% PFC - 11.01.2027	1.44		
9.72% PN SDL - 28.08.2023	0.62		
8.20% GOI - 15.02.22			
8.20% GOT- 15.02.22 8.90% KA SDL - 19.12.2022	0.56		
	0.51		
8.30% Fertilizer Co GOI - 07.12.23	0.48		
8.58% GJ SDL - 23.01.2023	0.23		
8.72% TN SDL -19.09.2026	0.23		
8.84% PN SDL - 11.06.2024	0.22		
7.04% GJ SDL - 07.08.2026	0.21		
Others	5.63		
Corporate Debt 7.85% PFC - 03.04.2028	20.02		
	4.47		
7.63% PFC - 14.08.2026	2.93		
9.30% PGC - 28.06.2024	1.90		
9.30% PGC - 28.06.2022	1.79		
8.57% REC - 21.12.2024	1.51		
9.39% LIC Housing Finance - 23.08.2024 - P - 26.08.15	1.51		
9.24% LIC Housing Finance - 30.09.2024	1.51		
7.95% REC - 12.03.2027	1.49		
7.83% LIC Housing Finance - 25.09.2026 P 26.11.2020	1.43		
7.35% Bajaj Finance Ltd - 10.11.2022	1.43		
Others	0.04		
MMI	8.97		
NCA	0.90		



kotak life





MONEY MARKET FUND

(ULIF-041-05/01/10-MNMKKFND-107)

🔓 Market Outlook 🔓 Fund Performance 🔓 Contents 🗳 Individual Funds 🗳 Group Funds 📶 🔇 🔪 🖾



Investment Objective

Aims to protect your capital and not have downside risks

₩	Date of Ince	ption		Portfolio	-		Debt Ratii	ngs Profile (%
05 th Jan	uary 2010		Holdings MMI		% to Fund 124.63		10.31	
X	A 1 1 A 4 1 A 4		NCA		-24.63			■ Sc
€0,386	AUM (in La	akhs)				26.1	7	■ A.
00,580).75							
₹	NAV	ר						• A 63.52
21.867	74							
	Fund Mana							
							AUM	(in Lakhs)
Debt :	Gajendra N	lanavalan						
ন্ত	Benchmark I	Details					75,258	
Equity -	0% (NA);							
Debt - 1	00% (CRISIL Li	quid)						
	Modified Du	ration						NC
Debt & I	Money Instruments :	0.26					Debt	-14,
IVIdIKet	instruments .	0.20						
œ	Asset Alloc	ation				lin,	Sector All	location as pe
	Approved (%)	Actual (%)					NIC 2008	% to Fund**
MMI /		100						
	100	100						
MMI / Others	100						Gout of India	
MMI / Others	100 Performance	Meter					Govt. of India	
MMI / Others	100						Govt. of India	
MMI / Others	100 Performance Money Market Fund	Meter Benchmark					Govt. of India	
MMI / Others	100 Performance Money Market Fund (%) 0.2	Meter Benchmark (%)					Govt. of India	
MMI / Others	100 Performance Money Market Fund (%) 0.2 0.7	Meter Benchmark (%) 0.3					cial and insurance	45.46
MMI / Others	100 Performance Money Market Fund (%) 0.2 0.7	Meter Benchmark (%) 0.3 0.9						45.46
MMI / Others 1 month 3 months 6 months	100 Performance Money Market Fund (%) 0.2 0.7 1.4	Meter Benchmark (%) 0.3 0.9 1.8					cial and insurance	45.46
MMI / Others 1 month 3 months 6 months 1 year	100 Performance Money Market Fund (%) 0.2 0.7 1.4 3.3	Meter Benchmark (%) 0.3 0.9 1.8 3.6					cial and insurance	45.46
MMI / Others 1 month 3 months 6 months 1 year 2 years	100 Performance Money Market Fund (%) 0.2 0.7 1.4 3.3 4.2	Meter Benchmark (%) 0.3 0.9 1.8 3.6 4.4					cial and insurance	45.46
MMI / Others 1 month 3 months 6 months 1 year 2 years 3 years	100 Performance Money Market Fund (%) 0.2 0.7 1.4 3.3 4.2 5.1	Meter Benchmark (%) 0.3 0.9 1.8 3.6 4.4 5.4					cial and insurance activities	45.46 Others
MMI / Others P 1 month 3 months 6 months 6 months 1 year 2 years 3 years 4 years 5 years	100 Performance Money Market Fund (%) 0.2 0.7 1.4 3.3 4.2 5.1 5.4	Meter Benchmark (%) 0.3 0.9 1.8 3.6 4.4 5.4 5.8 6.0					cial and insurance activities	
MMI / Others 1 month 3 months 6 months 1 year 2 years 3 years 4 years 5 years 6 years	100	Meter Benchmark (%) 0.3 0.9 1.8 3.6 4.4 5.4 5.8 6.0 6.3					cial and insurance activities	
MMI / Others 1 month 3 months 6 months 1 year 2 years 3 years 4 years 5 years 6 years 7 years	100 erformance Money Market Fund (%) 0.2 0.7 1.4 3.3 4.2 5.1 5.4 5.7 6.0 6.3	Meter Benchmark (%) 0.3 0.9 1.8 3.6 4.4 5.4 5.8 6.0 6.3 6.6					cial and insurance activities	
MMI / Others 1 month 3 months 6 months 1 year 2 years 3 years 4 years 5 years 6 years	100	Meter Benchmark (%) 0.3 0.9 1.8 3.6 4.4 5.4 5.8 6.0 6.3					cial and insurance activities	

KOTAK DYNAMIC GROWTH FUND

(ULIF-012-27/06/03-DYGWTFND-107)

📱 Market Outlook 💱 Fund Performance 🗳 Contents 🗳 Individual Funds 🗳 Group Funds 🚮 🔇 🔪 🖂

kotak life

Investment Objective

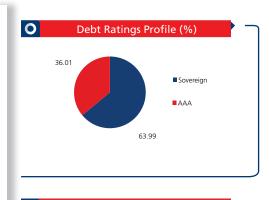
Aims for a high level of capital growth by holding a significant portion in large sized company equities.

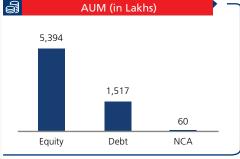
🛗 Date of Inception
27 th June 2003
AUM (in Lakhs)
6,970.89
120.0451
Eund Manager
Equity : Rohit Agarwal Debt : Gajendra Manavalan
🕸 Benchmark Details
Equity - 80% (BSE 100);
Debt - 20% (Crisil Composite Bond)
Modified Duration
Debt & Money
Market Instruments : 4.63
Asset Allocation
Approved (%) Actual (%)


	Approved (%)	Actual (%)
Equity	40 - 80	77
Gsec / Debt	20 - 60	21
MMI / Others	00 - 40	1

A Performance Meter		
	Kotak Dynamic Growth Fund (%)	Benchmark (%)
1 month	2.1	2.5
3 months	9.2	9.7
6 months	16.8	16.8
1 year	44.8	45.3
2 years	20.4	21.5
3 years	16.8	16.1
4 years	13.1	14.0
5 years	13.0	13.9
6 years	12.9	13.3
7 years	12.7	11.8
10 years	13.6	12.9
Inception	14.6	13.7

Portfolio				
Holdings	% to Fund			
Equity	77.38			
Reliance Industries Ltd	5.80			
Infosys Ltd	5.67			
ICICI Bank Ltd	4.90			
Tata Consultancy Services Ltd	4.21			
SBI ETF Nifty Bank	3.14			
Kotak Banking ETF - Dividend Payout Option	3.10			
ICICI Prudential Bank ETF Nifty Bank Index	2.91			
HDFC Bank Ltd	2.72			
Larsen And Toubro Ltd	2.65			
State Bank of India	2.14			
Axis Bank Ltd	2.14			
S R F Ltd	1.83			
Housing Development Finance Corp. Ltd	1.78			
Maruti Suzuki India Ltd	1.69			
ICICI Prudential IT FTF	1.65			
Hindustan Unilever Ltd	1.48			
Mahindra & Mahindra I td	1.43			
Bajaj Finance Ltd	1.38			
Hindalco Industries Ltd	1.23			
UltraTech Cement Ltd	1.21			
Others	24.36			
G-Sec	14.58			
6.22% GOI - 16.03.2035	1.55			
7.59% GOI - 11.01.2026	1.54			
7.16% GOI - 20.09.2050	1.32			
5.22% GOI - 15.06.2025	1.01			
8.17% GOI - 01.12.2044	0.90			
6.79% GOI - 15.05.2027	0.80			
6.65% Fertilizer Co GOI - 29.01.23	0.74			
5.63% GOI - 12.04.2026	0.72			
8.30% GOI - 02.07.2040	0.66			
8.70% REC - 28.09.2028	0.65			
Others	4.68			
Corporate Debt	6.83			
7.20% HDFC - 13.04.2023	5.43			
8.56% REC - 29.11.2028	0.48			
8.65% PFC - 28.12.2024	0.47			
	0.30			
9.02% REC - 19.11.2022	0.50			
9.02% REC - 19.11.2022 9.75% REC - 11.11.2021.	0.14			







DYNAMIC FLOOR FUND

(ULIF-028-14/11/06-DYFLRFND-107)

🖞 Market Outlook 🗳 Fund Performance 🗳 Contents 🗳 Individual Funds 🗳 Group Funds 🚮 🔍 🔪 🖂

Investment Objective

Aims to provide you with stable long-term inflation beating growth over medium to long-term and defend your capital against short-term capital shocks.

	Date of Ince	ption
14 th No	vember 2006	
2	AUM (in La	khs)
67,05	1.79	
₹	NAV	
32.42	71	
<u>u</u>	Fund Mana	iger
Equity Debt :	: Rohit Agarv Gajendra N	
Debt .		
<u>T</u> ≏	Benchmark [Details
	- 37.5% (Nifty);	
Debt -	62.5% (Crisil Co	mposite Bond)
	M. PC. ID	
Dobt &	Modified Du Money	ration
	Instruments :	4.45
Ð	Asset Alloca	ation
	Approved (%)	Actual (%)
Equity	00 - 75	19
	1	1

Debt	00 - 100	77
MMI / Others	00 - 40	5
л́Г	Performance	Meter
	Dynamic Floor Fund (%)	Benchmark (%)
1 month	1.1	1.5
3 months	3.7	5.7
6 months	6.1	9.4
1 year	11.1	22.9
2 years	2.6	14.9
3 years	5.6	13.4
4 years	4.4	11.2
5 years	5.3	11.0
6 years	6.5	10.9
7 years	6.0	10.5
10 years	7.0	10.9
Inception	8.2	9.5

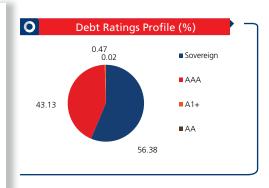
00 - 100

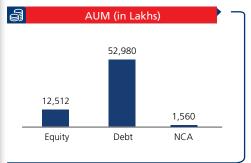
77

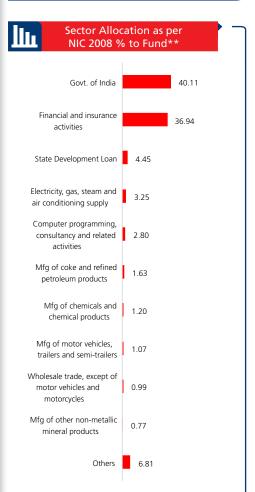
Gsec /

Past performance is not necessarily indicative of future performance

Portfolio	
Holdings	% to Fund
Equity	18.66
Reliance Industries Ltd	1.38
Infosys Ltd	1.34
ICICI Bank Ltd	1.19
Tata Consultancy Services Ltd	1.05
SBI ETF Nifty Bank	0.84
ICICI Prudential Bank ETF Nifty Bank Index	0.79
Kotak Banking ETF - Dividend Payout Option	0.71
HDFC Bank Ltd	0.71
Larsen And Toubro Ltd	0.61
State Bank of India	0.58
Axis Bank Ltd	0.58
Maruti Suzuki India Ltd	0.44
Mahindra & Mahindra Ltd	0.39
S R F Ltd	0.37
Housing Development Finance Corp. Ltd	0.37
Hindalco Industries Ltd	0.34
UltraTech Cement Ltd	0.31
Somany Ceramics Ltd	0.28
Hindustan Unilever Ltd	0.28
Titan Industries Ltd	0.26
Others	5.85
G-Sec	50.12
GOI FRB - 22.09.2033	15.65
6.10% GOI - 12.07.2031	5.86
6.79% GOI - 26.12.2029	3.93
6.76% GOI - 22.02.2061	3.13
6.79% GOI - 15.05.2027	2.34
8.54% REC - 15.11.2028	1.99
6.67% GOI - 17.12.2050	1.88
6.67% GOI - 15.12.2035	1.66
6.64% GOI - 16.06.2035	1.46
1.44% INFLATION INDEX GS 2023	1.28
Others	10.94
Corporate Debt	26.39
6.99% IRFC - 04.06.2041	2.17
5.78% HDFC - 25.11.2025	1.88
8.56% REC - 29.11.2028	1.83
8.55% HDFC - 27.03.2029	1.74
7.85% PFC - 03.04.2028	1.34
5.65% Bajaj Finance Ltd - 10.05.2024	0.99
	0.85
7.35% Bajaj Finance Ltd - 10.11.2022	
7.35% Bajaj Finance Ltd - 10.11.2022 7.09% HDB Financial services Ltd - 17.04.2023	0.72
	0.72
7.09% HDB Financial services Ltd - 17.04.2023	
7.09% HDB Financial services Ltd - 17.04.2023 7.50% Sundaram Finance - 07.11.2022	0.60
7.09% HDB Financial services Ltd - 17.04.2023 7.50% Sundaram Finance - 07.11.2022 5.10% Sundaram Finance - 01.12.2023	0.60 0.59







KOTAK DYNAMIC BALANCED FUND

(ULIF-009-27/06/03-DYBALFND-107)

🖺 Market Outlook 🔓 Fund Performance 🔓 Contents 🔓 Individual Funds 🔓 Group Funds 🚮 🔇 🔪 🖂

kotak life

Investment Objective

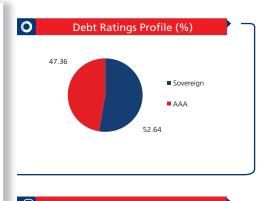
Aims for moderate growth by holding a diversified mix of equities and fixed interest instruments.

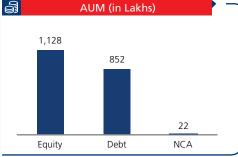
🛗 D	ate of Incep	tion
27 th June	2003	
ě		
2,001.64	AUM (in Lak	ns)
2,001.02	+	
₹	NAV	-
90.3986		
Щ	Fund Manag	er -
Equity :	Hemant Kana	
Debt :	Gajendra Ma	navalan
а́ра́ В	enchmark De	etails
	0% (BSE 100);	
Debt - 40	% (Crisil Compo	osite Bond)
		_
⊎_ №	lodified Dura	ation
Debt & M Market In	oney struments :	2.06


œ	Asset Allocation	
	Approved (%)	Actual (%)
Equity	30 - 60	56
Gsec / Debt	20 - 70	32
MMI / Others	00 - 40	11

Performance Meter		
	Dynamic Balanced Fund (%)	Benchmark (%)
1 month	1.5	2.0
3 months	6.7	7.7
6 months	11.0	13.3
1 year	26.8	34.4
2 years	13.5	18.5
3 years	12.6	14.9
4 years	10.0	12.6
5 years	10.1	12.5
6 years	10.4	12.2
7 years	10.7	11.3
10 years	11.7	12.0
Inception	12.8	12.2
Past performance is not necessarily indicative of future performance		

📋 Portfolio	
Holdings	% to Fund
Equity	56.34
ICICI Bank Ltd	4.44
Infosys Ltd	4.16
Reliance Industries Ltd	4.04
HDFC Bank Ltd	3.92
SBI ETF Nifty Bank	2.70
Larsen And Toubro Ltd	2.68
Tata Consultancy Services Ltd	2.60
Asian Paints Ltd	1.78
Hindustan Unilever Ltd	1.76
Bharti Airtel Ltd	1.63
	1.51
Kotak Banking ETF - Dividend Payout Option	
UltraTech Cement Ltd	1.47
Housing Development Finance Corp. Ltd	1.29
ITCLtd	1.22
Bajaj Finance Ltd	1.07
Shree Cement Ltd	1.00
Brigade Enterprises Ltd	0.99
Max Financial Services Ltd	0.98
Dr Reddys Laboratories Ltd	0.97
Axis Bank Ltd	0.97
Others	15.15
G-Sec	22.41
6.18% GOI - 04.11.2024	18.10
8.15% GOI FCI Bonds - 16.10.22	1.30
1.44% INFLATION INDEX GS 2023	0.86
6.67% GOI - 17.12.2050	0.28
6.45% GOI - 07.10.2029	0.15
8.30% Fertilizer Co GOI - 07.12.23	0.11
6.97% GOI - 06.09.2026	0.09
9.18% PN SDL - 09.11.2021	0.08
8.72% TN SDL -19.09.2026	0.06
6.65% Fertilizer Co GOI - 29.01.23	0.05
Others	1.34
Corporate Debt	9.92
7.20% HDFC - 13.04.2023	4.09
8.56% REC - 29.11.2028	1.12
7.85% PFC - 03.04.2028	1.08
8.85% PGC - 19.10.2025	0.69
8.57% REC - 21.12.2024	0.55
9.39% LIC Housing Finance - 23.08.2024 - P - 26.08.15	0.55
9.75% REC - 11.11.2021.	0.50
10.08% IOT Utkal Energy Services Limited - 20.03.2026	0.34
10.08% IOT Utkal Energy Services Limited - 20.03.2025	0.28
10.08% IOT Utkal Energy Services Limited - 20.03.2024	0.27
Others	0.46
ММІ	10.24
	1.08







DYNAMIC BOND FUND

(ULIF-015-15/04/04-DYBNDFND-107)

📱 Market Outlook 🖺 Fund Performance 📲 Contents 🗣 Individual Funds 🗳 Group Funds 🚮 🔍 🔪 🖂

Investment Objective

Aims to preserve capital and minimize downside risk, with investment in debt and government instruments.

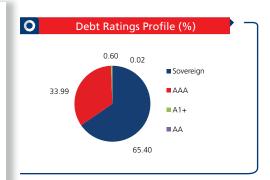
	Date of Inception
15 th April	2004
Č	AUM (in Lakhs)
1,82,96	9.54
₹	NAV
41.8881	J
ж	Fund Manager
Debt :	Gajendra Manavalan
₫ ₽́ B	enchmark Details
Debt - 10	0% (Crisil Composite Bond)
	Nodified Duration
Debt & N	loney

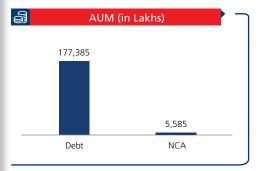
Market Instruments : 4.47

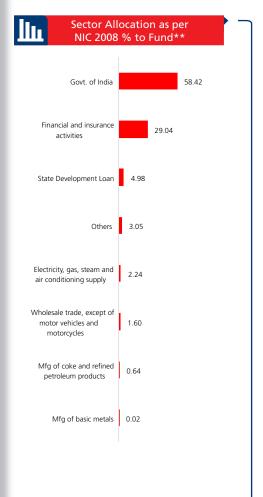
	Approved (%)	Actual (%)
Gsec	00 - 75	69
Debt	25 - 100	27
MMI / Others	00 - 40	4

Performance Meter		
	Dynamic Bond Fund (%)	Benchmark (%)
1 month	0.8	0.7
3 months	2.2	2.0
6 months	3.1	3.4
1 year	5.4	5.8
2 years	8.2	8.6
3 years	10.5	10.2
4 years	7.7	7.7
5 years	7.5	7.8
6 years	8.2	8.4
7 years	8.9	9.0
10 years	9.0	8.7
Inception	8.5	7.0
Past performance is not necessarily indicative of future performance		

Portfolio	
Holdings	% to Fund
G-Sec	68.96
GOI FRB - 22.09.2033	25.13
6.10% GOI - 12.07.2031	5.83
6.76% GOI - 22.02.2061	5.22
6.67% GOI - 17.12.2050	5.00
6.79% GOI - 15.05.2027	4.92
6.67% GOI - 15.12.2035	2.59
6.79% GOI - 26.12.2029	2.00
8.54% REC - 15.11.2028	1.84
6.64% GOI - 16.06.2035	1.76
6.45% REC - 07.01.2031	1.53
Others	13.14
Corporate Debt	27.20
7.35% Bajaj Finance Ltd - 10.11.2022	2.18
5.78% HDFC - 25.11.2025	1.64
8.55% HDFC - 27.03.2029	1.58
8.56% REC - 29.11.2028	1.46
7.09% HDB Financial services Ltd - 17.04.2023	1.27
5.65% Bajaj Finance Ltd - 10.05.2024	1.27
5.10% Sundaram Finance - 01.12.2023	1.25
7.25% HDFC - 17.06.2030	1.19
6.99% HDFC - 13.02.2023	1.06
6.99% IRFC - 04.06.2041	0.88
Others	13.41
MMI	0.79
NCA	3.05









KOTAK DYNAMIC GILT FUND

(ULIF-006-27/06/03-DYGLTFND-107)

📱 Market Outlook 🗣 Fund Performance 🗣 Contents 🗣 Individual Funds 🗳 Group Funds 🚮 🔇 🔪 🖂



Investment Objective

Aims to preserve your capital and minimize your downside risk, with investment in debt and government instruments.

	Date of Inception	
27th June	2003	
ě	AUM (in Lakhs)	ר
22,168.	71	
₹	NAV	ך
38.3833		
Ж	Fund Manager	ך 🕨
Debt :	Gajendra Manavalan	
аја в	enchmark Details	
	0% (IBEX)	

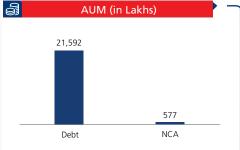
	Modified Dura	tion
Debt	& Money	
Mark	et Instruments :	4.78

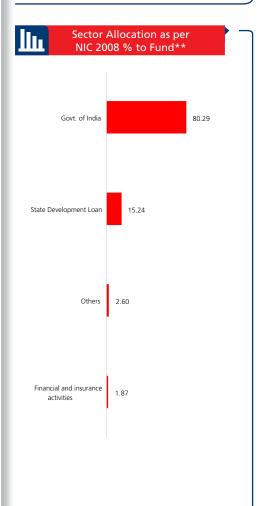
\bigcirc	Asset Allocation	
	Approved (%)	Actual (%)
Gsec	80 - 100	96
MMI / Others	00 - 40	4

Performance Meter		
	Dynamic Gilt Fund (%)	Benchmark (%)
1 month	0.7	0.7
3 months	2.1	2.1
6 months	2.7	3.6
1 year	4.7	5.2
2 years	7.4	7.9
3 years	10.2	10.2
4 years	7.5	8.1
5 years	7.3	7.9
6 years	8.1	8.6
7 years	9.1	9.2
10 years	8.9	9.1
Inception	7.6	7.8
Past performance is not necessarily indicative of future performance		

Portfolio	
Holdings	% to Fund
G-Sec	95.52
GOI FRB - 22.09.2033	24.52
6.79% GOI - 15.05.2027	9.38
6.67% GOI - 17.12.2050	8.88
6.10% GOI - 12.07.2031	7.69
7.17% GOI - 08.01.2028	4.21
7.69% GOI - 17.06.2043	3.35
6.84% GOI - 19.12.2022	3.26
6.76% GOI - 22.02.2061	3.24
6.67% GOI - 15.12.2035	2.87
8.15% GOI - 24.11.2026	2.13
Others	26.01
ммі	1.87
NCA	2.60







KOTAK DYNAMIC FLOATING RATE FUND

(ULIF-020-07/12/04-DYFLTRFND-107)

📱 Market Outlook 🗣 Fund Performance 🗣 Contents 🗣 Individual Funds 🗳 Group Funds 🚮 🔇 🔪 🖂



Investment Objective

Aims to preserve capital and minimize downside risk, with investment in debt and government instruments.

	Date of Inception	• –
	mber 2004	
ě	AUM (in Lakhs)	ר
2,064.5	2	
₹ 31.5969	NAV	
Ж	Fund Manager	ך 1
Debt :	Gajendra Manavalan	
В	enchmark Details	ך 🕈
Debt - 10	0% (CRISIL Liquid)	

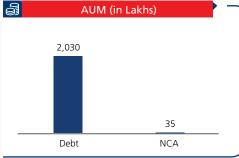
\bigcirc	Modified Dura	ation
Debt	& Money	
Mark	et Instruments :	1.00

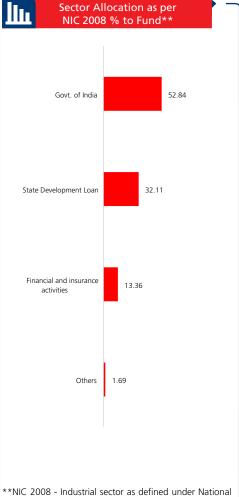
œ	Asset Allocation	
	Approved (%)	Actual (%)
Gsec	00 - 75	52
Debt	25 - 100	38
MMI / Others	00 - 40	10

Performance Meter		
	Dynamic Floating Rate Fund (%)	Benchmark (%)
1 month	0.1	0.3
3 months	1.2	0.9
6 months	2.1	1.8
1 year	3.6	3.6
2 years	4.8	4.4
3 years	6.2	5.4
4 years	5.4	5.8
5 years	5.6	6.0
6 years	6.0	6.3
7 years	6.4	6.6
10 years	7.4	7.3
Inception	7.1	6.9
	ormance is not of future perfor	

Portfolio		
Holdings	% to Fund	
G-Sec	52.10	
6.84% GOI - 19.12.2022	15.01	
9.37% MAH SDL - 04.12.2023	12.41	
7.20% MH SDL -09.08.2027	3.52	
8.84% PN SDL - 11.06.2024	2.71	
8.51% PN SDL - 10.04.2023	2.30	
9.65% TN SDL - 12.03.2024	1.95	
8.92% RJ SDL - 21.11.2022	1.94	
8.39% RJ SPL SDL - 15.03.2022	1.93	
8.85% TN SDL - 17.10.2022	1.83	
8.30% Fertilizer Co GOI - 07.12.23	1.71	
Others	6.79	
Corporate Debt	37.73	
GOI FRB - 07.11.2024	23.97	
GOI FRB - 22.09.2033	8.88	
HDB Financial services Ltd FBIL MIBOR 3M - 20.10.2022	4.89	
MMI	8.48	
NCA	1.69	







KOTAK GUARANTEED GROWTH FUND

(ULIF-013-27/06/03-GRTGWTFND-107)

📱 Market Outlook 💱 Fund Performance 🗳 Contents 🗳 Individual Funds 🗳 Group Funds 🚮 🔇 🔪 🖂

kotak life

Investment Objective

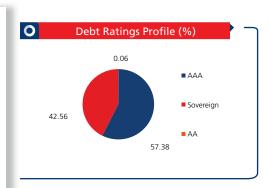
Aims for a high level of capital growth by holding a significant portion in large sized company equities.

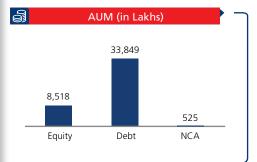
🛗 Date of Inception 🗧
27 th June 2003
💰 🛛 AUM (in Lakhs)
42,891.46
₹ NAV
68.6334
😃 Fund Manager 🗧
Equity : Rohit Agarwal Debt : Gajendra Manavalan
😳 Benchmark Details
Equity - 40% (BSE 100); Debt - 60% (Crisil Composite Bond)
Modified Duration
Debt & Money Market Instruments : 3.72
Asset Allocation

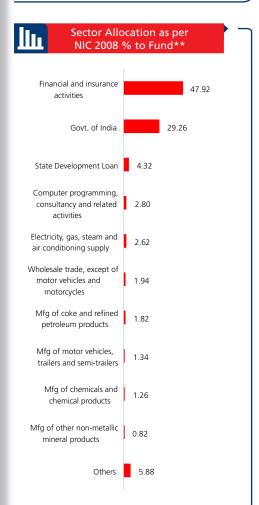
G	Asset Alloca	ation	
	Approved (%)	Actual (%)	
Equity	00 - 80	20	
Gsec / Debt	20 - 60	58	
MMI / Others	00 - 40	22	

Performance Meter		
	Guaranteed Growth Fund (%)	Benchmark (%)
1 month	1.0	1.6
3 months	3.4	5.8
6 months	6.0	9.9
1 year	10.9	24.3
2 years	-1.1	15.4
3 years	2.7	13.5
4 years	2.5	11.1
5 years	4.1	11.1
6 years	5.4	11.1
7 years	6.4	10.6
10 years	8.0	11.0
Inception	11.1	11.5

Portfolio	
Holdings	% to Fund
Equity	19.86
Reliance Industries Ltd	1.60
Infosys Ltd	1.40
ICICI Bank Ltd	1.26
Tata Consultancy Services Ltd	1.14
ICICI Prudential Bank ETF Nifty Bank Index	0.92
SBI ETF Nifty Bank	0.89
Kotak Banking ETF - Dividend Payout Option	0.80
HDFC Bank Ltd	0.74
Larsen And Toubro Ltd	0.65
Axis Bank Ltd	0.61
State Bank of India	0.61
Maruti Suzuki India Ltd	0.52
Mahindra & Mahindra Ltd	0.32
S R F Ltd	
	0.42
UltraTech Cement Ltd	0.38
Somany Ceramics Ltd	0.34
Housing Development Finance Corp. Ltd	0.32
Hindalco Industries Ltd	0.31
Titan Industries Ltd	0.31
Hindustan Unilever Ltd	0.30
Others	5.88
G-Sec	38.98
6.10% GOI - 12.07.2031	11.15
GOI FRB - 22.09.2033	4.15
1.44% INFLATION INDEX GS 2023	2.87
6.67% GOI - 17.12.2050	2.31
6.79% GOI - 15.05.2027	2.25
6.85% NABARD - 21.03.2031	1.44
8.54% REC - 15.11.2028	1.31
6.67% GOI - 15.12.2035	1.25
7.88% GOI - 19.03.2030	1.24
6.64% GOI - 16.06.2035	0.84
Others	10.18
Corporate Debt	18.99
8.56% REC - 29.11.2028	1.44
8.55% HDFC - 27.03.2029	1.35
7.85% PFC - 03.04.2028	0.93
5.65% Bajaj Finance Ltd - 10.05.2024	0.69
7.25% HDFC - 17.06.2030	0.60
5.78% HDFC - 25.11.2025	0.58
7.50% Sundaram Finance - 07.11.2022	0.58
10.08% IOT Utkal Energy Services Limited - 20.03.2025	0.52
5.10% Sundaram Finance - 01.12.2023	0.52
9.39% LIC Housing Finance - 23.08.2024 - P - 26.08.15	0.46
Others	11.30
MMI	20.95
	1.22







KOTAK GUARANTEED BALANCED FUND

(ULIF-010-27/06/03-GRTBALFND-107)

🔮 Market Outlook 💱 Fund Performance 🗳 Contents 🗳 Individual Funds 🗳 Group Funds 🚮 🔇 🔪 🖂



Investment Objective

Aims for moderate growth by holding a diversified mix of equities and fixed interest instruments.

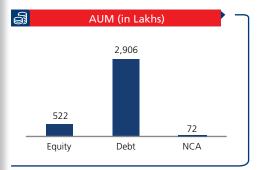
🛗 C	ate of Incept	ion 🗧
27 th June	2003	
ě	AUM (in Lakh	s)
3,499.79	9	
₹	NAV	-
62.0885		
<u></u>	Fund Manage	er 🕨 –
Equity : Debt :	Rohit Agarwal Gajendra Man	avalan
б <mark>р</mark> В	enchmark Det	tails
	0% (BSE 100);	
Debt - 70	% (Crisil Compos	site Bond)
	lodified Durat	tion
Debt & M		
	struments :	3.64
Ċ .	Asset Allocati	on 🕨 –
Δ	nproved (%) Ac	tual (%)


\sim		
	Approved (%)	Actual (%)
Equity	00 - 60	15
Gsec / Debt	20 - 70	68
MMI / Others	00 - 40	17

Performance Meter		
	Guaranteed Balanced Fund (%)	Benchmark (%)
1 month	1.1	1.4
3 months	3.3	4.8
6 months	5.5	8.3
1 year	10.2	19.4
2 years	0.9	13.7
3 years	4.4	12.8
4 years	3.8	10.3
5 years	5.0	10.3
6 years	6.2	10.4
7 years	7.1	10.3
10 years	8.3	10.5
Inception	10.5	10.4

Portfolio	
Holdings	% to Fund
Equity	14.91
Reliance Industries Ltd	1.08
Infosys Ltd	1.00
ICICI Bank Ltd	0.99
Tata Consultancy Services Ltd	0.83
SBI ETF Nifty Bank	0.68
ICICI Prudential Bank ETF Nifty Bank Index	0.61
Kotak Banking ETF - Dividend Payout Option	0.59
HDFC Bank Ltd	0.55
Larsen And Toubro Ltd	0.48
Axis Bank Ltd	0.46
Maruti Suzuki India Ltd	0.37
Mahindra & Mahindra Ltd	0.32
S R F Ltd	0.32
UltraTech Cement Ltd	0.31
Housing Development Finance Corp. Ltd	0.30
State Bank of India	0.29
Hindalco Industries Ltd	0.28
Hindustan Unilever Ltd	0.27
Bajaj Finance Ltd	0.23
Titan Industries Ltd	0.22
Others	4.71
G-Sec	32.72
8.54% REC - 15.11.2028	3.21
6.79% GOI - 15.05.2027	2.62
6.67% GOI - 17.12.2050	2.02
8.24% NABARD - 22.03.2029	1.59
7.69% GOI - 17.06.2043	1.59
1.44% INFLATION INDEX GS 2023	1.57
GOI FRB - 22.09.2033	1.50
7.43% NABARD - 31.01.2030	1.50
6.45% REC - 07.01.2031	1.30
	1.41
6.10% GOI - 12.07.2031	
Others	14.32
Corporate Debt	35.32
7.25% HDFC - 17.06.2030	2.57
8.56% REC - 29.11.2028	2.25
8.55% HDFC - 27.03.2029	2.23
7.85% PFC - 03.04.2028	1.85
10.08% IOT Utkal Energy Services Limited - 20.03.2023	1.60
10.08% IOT Utkal Energy Services Limited - 20.03.2024	1.50
7.35% Bajaj Finance Ltd - 10.11.2022	1.48
7.09% HDB Financial services Ltd - 17.04.2023	1.47
10.08% IOT Utkal Energy Services Limited - 20.03.2026	1.36
10.08% IOT Utkal Energy Services Limited - 20.03.2025	1.22
Others	17.79
ммі	15.00
NCA	2.05







PENSION CLASSIC OPPORTUNITIES FUND


(ULIF-042-07/01/10-PNCLAOPFND-107)

📱 Market Outlook 🖺 Fund Performance 🔓 Contents 🗳 Individual Funds 🗳 Group Funds 🚮 🔇 🔪 🖂



Investment Objective

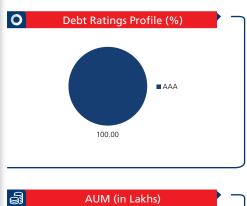
Aims to maximize opportunity for long term capital growth by holding significant portions in a diversified and flexible mix of large/medium sized stocks.

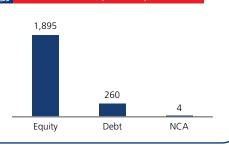



C	Asset Allocation	
	Approved (%)	Actual (%)
Equity	75 - 100	88
Gsec / Debt	00 - 25	0
MMI / Others	00 - 25	12

Performance Meter		Meter
	Pension Classic Opportunities Fund (%)	Benchmark (%)
1 month	2.2	3.1
3 months	9.0	11.6
6 months	13.7	21.1
1 year	42.6	59.3
2 years	18.3	26.0
3 years	15.0	18.0
4 years	11.5	15.5
5 years	12.4	15.4
6 years	12.7	14.7
7 years	12.7	12.9
10 years	14.5	14.1
Inception	13.0	11.1
Past performance is not necessarily indicative of future performance		

🗐 Portfolio	
Holdings	% to Fund
Equity	87.76
Reliance Industries Ltd	8.30
Infosys Ltd	6.43
ICICI Bank Ltd	6.38
Tata Consultancy Services Ltd	5.77
HDFC Bank Ltd	5.69
SBI ETF Nifty Bank	5.05
Larsen And Toubro Ltd	4.28
Hindustan Unilever Ltd	4.26
Housing Development Finance Corp. Ltd	4.17
I T C Ltd	3.96
Bharti Airtel Ltd	3.21
ICICI Prudential Bank ETF Nifty Bank Index	3.02
Bajaj Finance Ltd	2.80
Kotak Banking ETF - Dividend Payout Option	2.51
Maruti Suzuki India Ltd	2.23
UltraTech Cement Ltd	2.04
Axis Bank Ltd	1.89
Titan Industries Ltd	1.70
Mahindra & Mahindra Ltd	1.64
Dr Reddys Laboratories Ltd	1.58
Others	10.84
Corporate Debt	0.01
5.50% Britannia Industries Ltd - 03.06.2024	0.01
MMI	12.04
NCA	0.18







KOTAK PENSION OPPORTUNITIES FUND

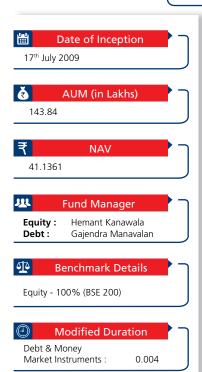
(ULIF-032-17/07/09-PNOPPFND-107)

🐒 Market Outlook 💱 Fund Performance 🗳 Contents 🗳 Individual Funds 🗳 Group Funds 🚮 🔇 🔪 🖂

kotak life

Investment Objective

Aims to maximize opportunity for long term capital growth by holding significant portions in a diversified and flexible mix of large/medium sized stocks

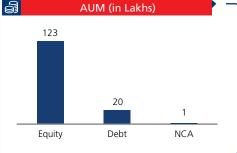


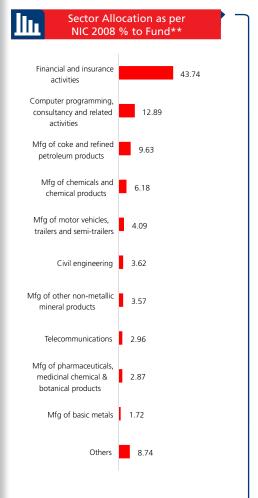
G	Asset Allocation	
	Approved (%)	Actual (%)
Equity	75 - 100	86
Gsec / Debt	00 - 25	0
MMI / Others	00 - 25	14

Performance Meter		Meter
	Pension Opportunities Fund (%)	Benchmark (%)
1 month	2.0	3.1
3 months	9.2	11.6
6 months	14.7	21.1
1 year	42.5	59.3
2 years	19.5	26.0
3 years	15.5	18.0
4 years	11.7	15.5
5 years	12.4	15.4
6 years	12.5	14.7
7 years	12.5	12.9
10 years	14.0	14.1
Inception	12.3	12.3
Past performance is not necessarily indicative of future performance		

Portfolio	
Holdings	% to Fund
Equity	85.55
Reliance Industries Ltd	8.74
Infosys Ltd	6.29
HDFC Bank Ltd	5.49
ICICI Bank Ltd	5.27
SBI ETF Nifty Bank	4.68
Housing Development Finance Corp. Ltd	4.12
Tata Consultancy Services Ltd	3.94
Hindustan Unilever Ltd	3.72
Larsen And Toubro Ltd	3.62
Bharti Airtel Ltd	2.91
Bajaj Finance Ltd	2.72
Asian Paints Ltd	2.46
Maruti Suzuki India Ltd	2.24
UltraTech Cement Ltd	2.01
Axis Bank Ltd	2.00
State Bank of India	1.93
Mahindra & Mahindra Ltd	1.84
ICICI Prudential Bank ETF Nifty Bank Index	1.84
Hindalco Industries Ltd	1.72
Titan Industries Ltd	1.56
Others	16.46
Corporate Debt	0.01
5.50% Britannia Industries Ltd - 03.06.2024	0.01
MMI	13.90
NCA	0.53







PENSION FRONTLINE EQUITY FUND

(ULIF-044-11/01/10-PNFRLEQFND-107)

📱 Market Outlook 💱 Fund Performance 🗳 Contents 🗳 Individual Funds 🗳 Group Funds 🚮 🔍 📡 🖂

kotak life

Investment Objective

Aims for a high level of capital growth by holding a significant portion in large sized company equities.

E C	Date of Inception	ר
11 th Janua	ary 2010	
		_
ě	AUM (in Lakhs)	ר 🖊
624.44		
-		_
र	NAV	
41.5487		
W.	Fund Manager	ר 🖊
Equity : Debt :	Hemant Kanawala Gajendra Manavalan	J
<u>а</u> р	enchmark Details	ר 📘
Equity - 1	00% (BSE 100)	J
	lodified Duration	ר 🛉
Debt & M	onev	

Asset Allocation		
	Approved (%)	Actual (%)
Equity	60 - 100	85
Gsec / Debt	00 - 40	0
MMI / Others	00 - 40	15

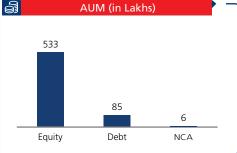
0.004

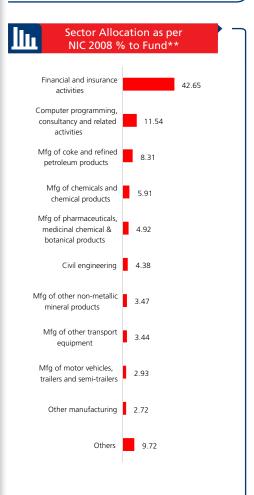
Market Instruments :

P P	erformance	Meter
	Pension Frontline Equity Fund (%)	Benchmark (%)
1 month	2.1	2.9
3 months	9.9	11.7
6 months	16.1	20.3
1 year	47.1	57.0
2 years	21.2	24.3
3 years	16.6	17.1
4 years	13.5	15.1
5 years	13.5	15.1
6 years	13.5	14.2
7 years	13.3	12.1
10 years	14.6	13.6
Inception	12.9	10.7

Portfolio	
Holdings	% to Fund
Equity	85.39
Reliance Industries Ltd	6.18
Infosys Ltd	6.18
ICICI Bank Ltd	5.62
HDFC Bank Ltd	4.72
Larsen And Toubro Ltd	4.38
SBI ETF Nifty Bank	4.29
Tata Consultancy Services Ltd	3.89
Axis Bank Ltd	3.60
Hindustan Unilever Ltd	3.38
Bajaj Finance Ltd	3.00
Titan Industries Ltd	2.72
Hindalco Industries Ltd	2.61
Bharti Airtel Ltd	2.57
Asian Paints Ltd	2.54
I T C Ltd	2.50
Bharat Petroleum Corporation Ltd	2.13
ICICI Prudential Bank ETF Nifty Bank Index	2.03
Eicher Motors Ltd	2.01
Kotak Banking ETF - Dividend Payout Option	2.01
Cipla Ltd	1.93
Others	17.10
Corporate Debt	0.01
5.50% Britannia Industries Ltd - 03.06.2024	0.01
MMI	13.61
NCA	0.99







PENSION GUARANTEE FUND

(ULIF-038-21/12/09-PNGRTFND-107)

📱 Market Outlook 💱 Fund Performance 🗳 Contents 🗳 Individual Funds 🗳 Group Funds 🚮 🔇 🔪 🖂

Investment Objective

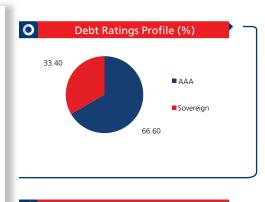
Aims to provide stable, long-term inflation beating growth over medium to long-term and defend capital against short-term capital shocks

🛗 Date of Inception
21 st December 2009
AUM (in Lakhs)
2,092.23
₹ NAV
24.9221
👭 Fund Manager
Equity : Hemant Kanawala Debt : Gajendra Manavalan
Benchmark Details
Equity - 37.5% (Nifty); Debt - 62.5% (Crisil Composite Bond)
Modified Duration
Debt & Money
Market Instruments : 2.26
Asset Allocation
Approved (%) Actual (%)

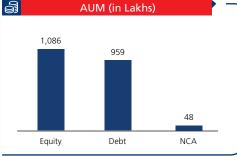
	Approved (%)	Actual (%)
Equity	00 - 75	52
Gsec / Debt	00 - 100	31
MMI / Others	00 - 100	17


A Performance Meter		
	Pension Guarantee Fund (%)	Benchmark (%)
1 month	1.8	1.5
3 months	7.3	5.7
6 months	12.1	9.4
1 year	28.8	22.9
2 years	13.9	14.9
3 years	11.0	13.4
4 years	9.9	11.2
5 years	9.7	11.0
6 years	9.6	10.9
7 years	8.7	10.5
10 years	9.1	10.9
Inception	8.1	9.8
Past performance is not necessarily indicative of future performance		

Portfolio		
Holdings	% to Fund	
Equity	51.90	
Reliance Industries Ltd	4.64	
Infosys Ltd	3.62	
HDFC Bank Ltd	3.38	
Housing Development Finance Corp. Ltd	2.41	
ICICI Bank Ltd	2.36	
Tata Consultancy Services Ltd	2.30	
Hindustan Unilever Ltd	2.25	
IT C Ltd		
	2.00	
Larsen And Toubro Ltd Bharti Airtel I td	1.98	
	1.77	
Asian Paints Ltd	1.31	
Maruti Suzuki India Ltd	1.18	
Sun Pharmaceuticals Ltd	1.07	
UltraTech Cement Ltd	1.03	
Bajaj Finance Ltd	0.99	
Axis Bank Ltd	0.96	
Mahindra & Mahindra Ltd	0.93	
State Bank of India	0.84	
National Thermal Power Corporation Ltd	0.82	
Hindalco Industries Ltd	0.81	
Others	15.38	
G-Sec	17.35	
1.44% INFLATION INDEX GS 2023	5.56	
9.72% PN SDL - 28.08.2023	0.65	
8.90% KA SDL - 19.12.2022	0.55	
8.09% REC - 21.03.2028	0.52	
8.06% REC - 27.03.2028	0.52	
7.60% PFC - 20.02.2027	0.51	
7.10% PFC - 11.01.2027	0.50	
8.30% Fertilizer Co GOI - 07.12.23	0.49	
8.13% GOI - 22.06.2045	0.43	
6.67% GOI - 17.12.2050	0.32	
Others	7.30	
Corporate Debt	13.89	
8.57% REC - 21.12.2024	1.05	
7.70% REC - 10.12.2027	1.03	
8.83% EXIM- 09.01.2023	1.00	
7.83% LIC Housing Finance - 25.09.2026 P 26.11.2020	0.99	
6.73% IRFC - 06.07.2035	0.02	
	0.93	
8.85% PGC - 19.10.2021	0.60	
8.95% PFC - 10.10.2028	0.55	
9.09% IRFC - 29.03.2026	0.54	
8.63% REC - 25.08.2028	0.54	
9.34% REC - 25.08.2024	0.53	
Others	6.14	
MMI	14.58	
NCA	2.28	



kotak life





KOTAK PENSION GROWTH FUND

(ULIF-030-07/01/09-PNGWTFND-107)

📱 Market Outlook 🖺 Fund Performance 🗣 Contents 🖺 Individual Funds 🗳 Group Funds 🚮 🔍 🔪 🖂

Investment Objective

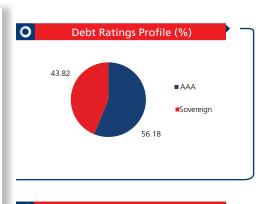
Aims for a high level of capital growth by holding a significant portion in large sized company equities.

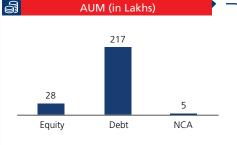
.	Date of Incept	ion
07 th Janu	iary 2009	
	AUM (in Lakh	ıs)
249.37		
F	NAV	
27.991		
<u>u</u>	Fund Manage	er
Equity : Debt :	Hemant Kanav Gajendra Man	
P	Benchmark De	tails
Equity - 4	40% (BSE 100);	
Debt - 60	0% (Crisil Compos	site Bond)
	Modified Dura	tion
Debt & N	/loney nstruments :	2.06

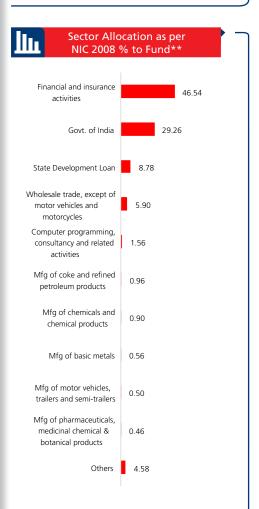
G	Asset Allocation	
	Approved (%)	Actual (%)
Equity	00 - 80	11
Gsec / Debt	20 - 60	53
MMI / Others	00 - 40	36

P	Performance Meter	
	Pension Growth Fund (%)	Benchmark (%)
1 month	0.5	1.6
3 months	2.3	5.8
6 months	3.9	9.9
1 year	7.6	24.3
2 years	-3.1	15.4
3 years	1.4	13.5
4 years	1.6	11.1
5 years	3.3	11.1
6 years	4.7	11.1
7 years	5.7	10.6
10 years	7.5	11.0
Inception	8.4	11.3

Portfolio		
Holdings	% to Fund	
Equity	11.24	
Reliance Industries Ltd	0.85	
Infosys Ltd	0.73	
Housing Development Finance Corp. Ltd	0.63	
SBI ETF Nifty Bank	0.53	
HDFC Bank Ltd	0.51	
Tata Consultancy Services Ltd	0.45	
Hindustan Unilever Ltd	0.44	
I T C Ltd	0.42	
Larsen And Toubro Ltd	0.41	
ICICI Bank Ltd	0.40	
ICICI Prudential Bank ETF Nifty Bank Index	0.38	
Bharti Airtel Ltd	0.33	
Kotak Banking ETF - Dividend Payout Option	0.27	
Asian Paints Ltd	0.26	
Axis Bank Ltd	0.24	
State Bank of India	0.22	
Sun Pharmaceuticals Ltd	0.22	
Bajaj Finance Ltd	0.22	
Maruti Suzuki India Ltd	0.21	
Hindalco Industries Ltd	0.21	
Others	3.31	
G-Sec	38.05	
6.79% GOI - 15.05.2027	16.68	
1.44% INFLATION INDEX GS 2023	8.00	
8.30% Fertilizer Co GOI - 07.12.23	0.83	
9.72% PN SDL - 28.08.2023	0.61	
9.39% GJ SDL - 20.11.2023	0.54	
8.98% PN SDL - 14.10.2021	0.48	
8.13% GOI - 22.06.2045	0.48	
8.72% TN SDL -19.09.2026	0.43	
9.69% PN SDL - 12.02.2024	0.39	
6.65% Fertilizer Co GOI - 29.01.23	0.39	
Others	9.22	
Corporate Debt	14.69	
8.57% REC - 21.12.2024	4.39	
9.39% LIC Housing Finance - 23.08.2024 - P - 26.08.15	4.39	
10.08% IOT Utkal Energy Services Limited - 20.03.2025	4.06	
10.08% IOT Utkal Energy Services Limited - 20.03.2027	1.84	
ММІ	34.09	
NCA	1.94	







**NIC 2008 - Industrial sector as defined under National Industrial Classification 2008.

kotak life

KOTAK PENSION FLOOR FUND

(ULIF-031-13/07/09-PNFLRFND-107)

🖁 Market Outlook 🔮 Fund Performance 🔓 Contents 🔮 Individual Funds 🔮 Group Funds 🚮 🄇 🔪 🖂

Holdings

Equity

Investment Objective

Aims to provide stable, long-term inflation beating growth over medium to long-term and defend capital against short-term capital shocks.

% to Fund

13.18

0.12

7.84

1.68

🛗 Date of Inception 🗧
13 th July 2009
🭝 🛛 AUM (in Lakhs)
254.99
₹ NAV
20.2721
😃 🛛 Fund Manager 🛁 🗕
Equity : Hemant Kanawala Debt : Gajendra Manavalan
🕂 Benchmark Details
Equity - 37.5% (Nifty);
Debt - 62.5% (Crisil Composite Bond)
Modified Duration
Debt & Money Market Instruments : 3.04
Asset Allocation

G	Asset Allocation	
	Approved (%)	Actual (%)
Equity	00 - 75	13
Gsec / Debt	00 - 100	77
MMI / Others	00 - 40	10

Performance Meter		
	Pension Floor Fund (%)	Benchmark (%)
1 month	0.9	1.5
3 months	3.3	5.7
6 months	5.3	9.4
1 year	10.3	22.9
2 years	1.5	14.9
3 years	4.7	13.4
4 years	3.8	11.2
5 years	4.8	11.0
6 years	6.0	10.9
7 years	5.6	10.5
10 years	6.8	10.9
Inception	6.0	10.2
Past perfo	ormance is not	necessarily

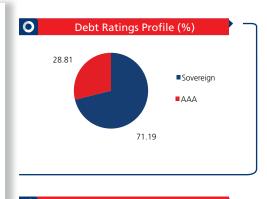
	Reliance Industries Ltd	1.00
ר	Infosys Ltd	0.92
	Housing Development Finance Corp. Ltd	0.67
	SBI ETF Nifty Bank	0.63
_	HDFC Bank Ltd	0.61
	Tata Consultancy Services Ltd	0.59
J	Hindustan Unilever Ltd	0.53
	ICICI Bank Ltd	0.51
	Larsen And Toubro Ltd	0.50
	I T C Ltd	0.50
	ICICI Prudential Bank ETF Nifty Bank Index	0.45
\mathcal{I}	Bharti Airtel Ltd	0.39
	Asian Paints Ltd	0.32
Γ	Axis Bank Ltd	0.29
	Bajaj Finance Ltd	0.27
J	State Bank of India	0.26
	Sun Pharmaceuticals Ltd	0.26
	Hindalco Industries Ltd	0.24
	Oil & Natural Gas Corporation Ltd	0.23
	UltraTech Cement Ltd	0.23
\mathcal{I}	Others	3.78
	G-Sec	64.69
٦	1.44% INFLATION INDEX GS 2023	29.52
	7.10% PFC - 11.01.2027	4.09
	8.13% GOI - 22.06.2045	1.24
	8.72% TN SDL -19.09.2026	1.11
	9.50% MAH SDL - 18.12.2023	1.05
	6.65% Fertilizer Co GOI - 29.01.23	0.99
	7.40% GOI 2035 - 09.09.35	
		0.91
	8.44% RJ SDL - 27.06.2028	0.91
	8.44% RJ SDL - 27.06.2028 9.29% PN SDL - 09.10.2023	
		0.91
	9.29% PN SDL - 09.10.2023	0.91 0.86
ן ר	9.29% PN SDL - 09.10.2023 8.17% GOI - 01.12.2044	0.91 0.86 0.84
 	9.29% PN SDL - 09.10.2023 8.17% GOI - 01.12.2044 Others	0.91 0.86 0.84 23.16
	9.29% PN SDL - 09.10.2023 8.17% GOI - 01.12.2044 Others Corporate Debt	0.91 0.86 0.84 23.16 12.60
	9.29% PN SDL - 09.10.2023 8.17% GOI - 01.12.2044 Others Corporate Debt 7.70% REC - 10.12.2027	0.91 0.86 0.84 23.16 12.60 4.23

8.49% NTPC - 25.03.2025

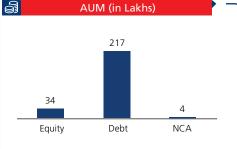
MMI


NCA

Portfolio



kotak life





**NIC 2008 - Industrial sector as defined under National Industrial Classification 2008.

indicative of future performance

PENSION FLOOR FUND II

(ULIF-043-08/01/10-PNFLRKFND2-107)

🖞 Market Outlook 💱 Fund Performance 🗳 Contents 🗳 Individual Funds 🗳 Group Funds 🚮 🔇 🔪 🖂

Investment Objective

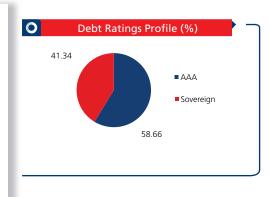
Aims to provide stable, long-term inflation beating growth over medium to long-term and defend capital against short-term capital shocks.

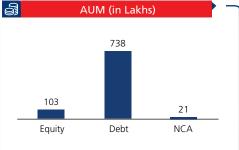
	Date of Incepti	on
08 th Janua	ary 2010	
Č	AUM (in Lakh	s)
862.00		
₹	NAV	
20.4299		
R	Fund Manage	r
Equity : Debt :	Hemant Kanaw Gajendra Mana	vala
В	enchmark Det	ails
1 2	7.5% (Nifty); .5% (Crisil Comp	osite Bond)
.	lodified Durat	tion
Debt & M Market In	oney struments :	2.63
10	Asset Allocatio	

G	Asset Allocation	
	Approved (%)	Actual (%)
Equity	00 - 75	12
Gsec / Debt	00 - 100	76
MMI / Others	00 - 40	12

A Performance Meter		
	Pension Floor Fund II (%)	Benchmark (%)
1 month	0.8	1.5
3 months	2.9	5.7
6 months	4.7	9.4
1 year	9.7	22.9
2 years	1.2	14.9
3 years	4.7	13.4
4 years	3.9	11.2
5 years	5.0	11.0
6 years	6.1	10.9
7 years	5.7	10.5
10 years	7.0	10.9
Inception	6.3	9.6
	ormance is not of future perfor	

Portfolio		
Holdings	% to Fund	
Equity	11.98	
Reliance Industries Ltd	0.85	
Infosys Ltd	0.79	
Housing Development Finance Corp. Ltd	0.64	
ICICI Bank Ltd	0.56	
SBI ETF Nifty Bank	0.53	
Tata Consultancy Services Ltd	0.51	
HDFC Bank Ltd	0.46	
Hindustan Unilever Ltd	0.46	
Larsen And Toubro Ltd	0.42	
I T C Ltd	0.42	
ICICI Prudential Bank ETF Nifty Bank Index	0.38	
Bharti Airtel Ltd	0.33	
Kotak Banking ETF - Dividend Payout Option	0.30	
Asian Paints Ltd	0.28	
Bajaj Finance Ltd	0.27	
Axis Bank Ltd	0.25	
State Bank of India	0.23	
Sun Pharmaceuticals Ltd	0.22	
Maruti Suzuki India Ltd	0.22	
UltraTech Cement Ltd	0.21	
Others	3.65	
G-Sec	40.35	
1.44% INFLATION INDEX GS 2023	14.89	
8.20% GOI - 15.02.22	1.53	
9.72% PN SDL - 28.08.2023	1.53	
8.09% REC - 21.03.2028	1.27	
8.06% REC - 27.03.2028	1.26	
7.60% PFC - 20.02.2027	1.24	
7.10% PFC - 11.01.2027	1.21	
8.94% GJ SDL - 07.03.2022	1.09	
8.30% Fertilizer Co GOI - 07.12.23	1.02	
9.18% PN SDL - 09.11.2021	0.77	
Others	14.54	
Corporate Debt	35.35	
7.85% PFC - 03.04.2028	3.76	
7.35% Bajaj Finance Ltd - 10.11.2022	3.60	
8.57% REC - 21.12.2024	2.54	
8.83% EXIM- 09.01.2023	2.44	
6.73% IRFC - 06.07.2035	2.25	
9.30% PGC - 28.06.2024	1.60	
9.25% PGC - 26.12.2023	1.59	
8.85% PGC - 19.10.2021	1.45	
9.09% IRFC - 29.03.2026	1.31	
9.34% REC - 25.08.2024	1.28	
Others	13.54	
MMI	9.86	
NCA	2.46	







KOTAK PENSION BALANCED FUND

(ULIF-011-27/06/03-PNBALFND-107)

📱 Market Outlook 💱 Fund Performance 🗳 Contents 🗳 Individual Funds 🗳 Group Funds 🚮 🔇 🔪 🖂

kotak life

Investment Objective

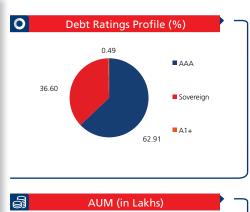
Aims for moderate growth by holding a diversified mix of equities and fixed interest instruments.

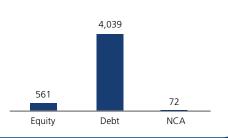
Date of Inception	
27 th June 2003	
	_
AUM (in Lakhs)	-
4,671.95	
	_
₹ NAV	-
61.5807	
😃 🛛 Fund Manager	-
Equity :Hemant KanawalaDebt :Gajendra Manavalan	_
💁 Benchmark Details	-
Equity - 30% (BSE 100);	
Debt - 70% (Crisil Composite Bond)	_
Modified Duration	_
Debt & Money Market Instruments : 3.87	
() Asset Allocation	_

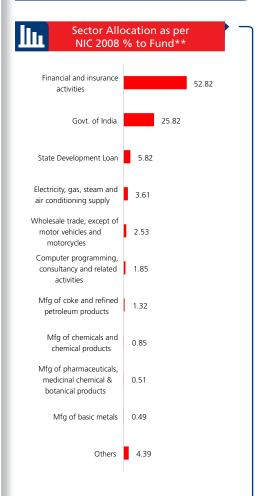
\bigcirc	Asset Anotation	
	Approved (%)	Actual (%)
Equity	00 - 60	12
Gsec / Debt	20 - 70	67
MMI / Others	00 - 40	21

Performance Meter		
	Pension Balanced Fund (%)	Benchmark (%)
1 month	0.9	1.4
3 months	2.8	4.8
6 months	4.3	8.3
1 year	8.0	19.4
2 years	0.0	13.7
3 years	3.8	12.8
4 years	3.1	10.3
5 years	4.5	10.3
6 years	5.7	10.4
7 years	6.7	10.3
10 years	8.0	10.5
Inception	10.5	10.4

Portfolio	
Holdings	% to Fund
Equity	12.00
Reliance Industries Ltd	1.01
Infosys Ltd	0.87
Housing Development Finance Corp. Ltd	0.61
ICICI Bank Ltd	0.58
HDFC Bank Ltd	0.58
Tata Consultancy Services Ltd	0.57
SBI ETF Nifty Bank	0.55
ICICI Prudential Bank ETF Nifty Bank Index	0.33
Hindustan Unilever Ltd	
Larsen And Toubro Ltd	0.42
	0.40
T C Ltd	0.37
Kotak Banking ETF - Dividend Payout Option	0.37
Bharti Airtel Ltd	0.32
Asian Paints Ltd	0.25
Bajaj Finance Ltd	0.23
Axis Bank Ltd	0.21
HCL Technologies Ltd	0.20
Maruti Suzuki India Ltd	0.20
UltraTech Cement Ltd	0.19
Sun Pharmaceuticals Ltd	0.19
Others	3.43
G-Sec	38.73
GOI FRB - 22.09.2033	5.72
6.76% GOI - 22.02.2061	4.42
6.10% GOI - 12.07.2031	3.39
6.67% GOI - 17.12.2050	2.89
6.79% GOI - 15.05.2027	2.43
8.54% REC - 15.11.2028	2.16
6.64% GOI - 16.06.2035	1.37
6.45% REC - 07.01.2031	1.06
7.05% AP SDL 01.09.2035	1.04
7.10% PFC - 11.01.2027	0.89
Others	13.36
Corporate Debt	28.36
8.56% REC - 29.11.2028	1.69
8.55% HDFC - 27.03.2029	1.67
7.25% HDFC - 17.06.2030	1.49
9.39% LIC Housing Finance - 23.08.2024 - P - 26.08.15	0.94
7.85% PFC - 03.04.2028	0.93
10.08% IOT Utkal Energy Services Limited - 20.03.2025	0.89
7.35% Bajaj Finance Ltd - 10.11.2022	0.89
10.08% IOT Utkal Energy Services Limited - 20.03.2027	0.76
8.57% REC - 21.12.2024	0.70
7.63% PFC - 14.08.2026	0.68
Others	17.72
ммі	19.37
NCA	1.54







PENSION BALANCED FUND II (ULIF-046-24/01/10-PNBALFND2-107)

📱 Market Outlook 💱 Fund Performance 🖺 Contents 🗳 Individual Funds 🗳 Group Funds 🚮 🔇 🔪 🖂

kotak life

Investment Objective

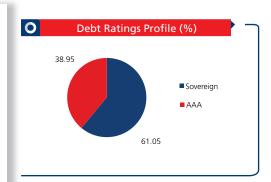
Aims for moderate growth by holding a diversified mix of equities and fixed interest instruments.

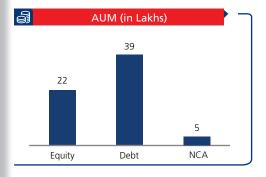
📰 D	Date of Inceptior	ı 🕨 🗖
24 th Janua	ary 2010	
<u>ج</u>	AUM (in Lakhs)	
64.74		
₹	NAV	- •
30.5141		
30.5141		
	Fund Manager	
Equity :	Hemant Kanawala	
Ш.		
Equity : Debt :	Hemant Kanawala	lan
Equity : Debt :	Hemant Kanawala Gajendra Manava	lan
Equity : Debt :	Hemant Kanawala Gajendra Manava enchmark Detai	lan Is
Equity : Debt :	Hemant Kanawala Gajendra Manava enchmark Detai 0% (BSE 100);	lan Is
Equity : Debt : Equity - 60 Debt - 40'	Hemant Kanawala Gajendra Manava enchmark Detai 0% (BSE 100);	lan Is Bond)
Equity : Debt : Equity - 60 Debt - 40 Debt - 40 Debt & M	Hemant Kanawala Gajendra Manava enchmark Detai 0% (BSE 100); % (Crisil Composite lodified Duratio	lan Is Bond)


œ	Asset Allocation	
	Approved (%)	Actual (%)
Equity	30 - 60	33
Gsec / Debt	20 - 70	36
MMI / Others	00 - 40	30

A P	Performance Meter	
	Pension Balanced Fund II (%)	Benchmark (%)
1 month	0.9	2.0
3 months	4.3	7.7
6 months	7.6	13.3
1 year	20.5	34.4
2 years	12.6	18.5
3 years	11.5	14.9
4 years	9.3	12.6
5 years	9.6	12.5
6 years	10.0	12.2
7 years	10.3	11.3
10 years	11.4	12.0
Inception	10.0	10.2
	rmance is not of future perfor	

Portfolio	
Holdings	% to Fund
Equity	33.41
Infosys Ltd	2.82
Reliance Industries Ltd	2.61
ICICI Bank Ltd	2.14
HDFC Bank Ltd	2.04
SBI ETF Nifty Bank	2.04
Kotak Banking ETF - Dividend Payout Option	2.03
Tata Consultancy Services Ltd	1.98
I T C Ltd	1.69
Larsen And Toubro Ltd	1.63
Axis Bank Ltd	1.42
Titan Industries Ltd	1.27
UltraTech Cement Ltd	1.26
Asian Paints Ltd	1.15
Bharti Airtel Ltd	1.12
Hindalco Industries Ltd	1.03
Bajaj Finance Ltd	0.95
Dr Reddys Laboratories Ltd	0.90
Maruti Suzuki India Ltd	0.79
Cipla Ltd	0.76
Britannia Industries Ltd	0.67
Others	3.10
G-Sec	36.33
5.63% GOI - 12.04.2026	13.88
8.15% GOI FCI Bonds - 16.10.22	8.03
1.44% INFLATION INDEX GS 2023	5.72
8.30% Fertilizer Co GOI - 07.12.23	0.59
9.72% PN SDL - 28.08.2023	0.35
9.39% GJ SDL - 20.11.2023	0.34
8.72% TN SDL -19.09.2026	0.29
6.65% Fertilizer Co GOI - 29.01.23	0.27
8.84% PN SDL - 11.06.2024	0.27
9.69% PN SDL - 12.02.2024	0.26
Others	6.33
Corporate Debt	0.01
5.50% Britannia Industries Ltd - 03.06.2024	0.005
MMI	23.17
NCA	7.09







KOTAK PENSION BOND FUND

(ULIF-017-15/04/04-PNBNDFND-107)

📱 Market Outlook 🔓 Fund Performance 🗣 Contents 🗳 Individual Funds 🗳 Group Funds 👘 < 📡 🖂

kotak life

Investment Objective

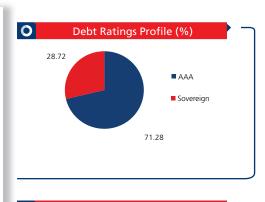
Aims to preserve capital and minimize downside risk, with investment in debt and government instruments.

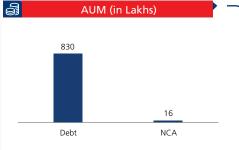
E C	Date of Incepti	on
15th Apri	l 2004	
X		
845.50	AUM (in Lakh	S)
₹	NAV	
42.0414		J
业	Fund Manage	r
Debt :	Gajendra Mana	avalan
_	enchmark Det	
Equity - 0		ails
Equity - 0	% (NA);	ails
Equity - 0 Debt - 10	% (NA);	ails

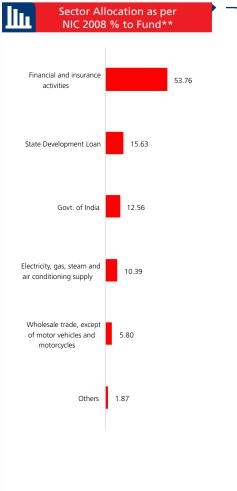
Ð	Asset Allocation	
	Approved (%)	Actual (%)
Gsec	00 - 75	41
Debt	25 - 100	42
MMI / Others	00 - 40	17

F P	erformance	Meter
	Pension Bond Fund (%)	Benchmark (%)
1 month	0.7	0.7
3 months	2.0	2.0
6 months	3.0	3.4
1 year	5.8	5.8
2 years	8.2	8.6
3 years	10.6	10.2
4 years	7.7	7.7
5 years	7.5	7.8
6 years	8.2	8.4
7 years	8.9	9.0
10 years	9.0	8.7
Inception	8.6	7.0
	ormance is not of future perfor	

🗐 Portfolio	
Holdings	% to Fund
G-Sec	41.02
1.44% INFLATION INDEX GS 2023	3.98
8.80% REC - 22.01.2029	2.66
8.06% REC - 27.03.2028	2.56
7.10% PFC - 11.01.2027	2.47
8.30% Fertilizer Co GOI - 07.12.23	1.66
8.29% NABARD - 24.01.2029	1.32
8.09% REC - 21.03.2028	1.29
8.01% REC - 24.03.2028	1.27
7.60% PFC - 20.02.2027	1.26
8.98% PN SDL - 14.10.2021	0.97
Others	21.57
Corporate Debt	41.74
7.70% REC - 10.12.2027	2.55
8.02% EXIM- 20.04.2026	2.55
10.08% IOT Utkal Energy Services Limited - 20.03.2027	2.45
8.90% PFC - 18.03.2028	1.34
9.33% IRFC - 10.05.2026	1.34
8.63% REC - 25.08.2028	1.33
8.54% NHPC - 26.11.2028	1.32
9.35% PGC - 29.08.2025	1.32
8.78% NHPC - 11.02.2026	1.31
8.15% EXIM- 21.01.2030	1.31
Others	24.91
ММІ	15.38
NCA	1.87







KOTAK PENSION GILT FUND

(ULIF-008-27/06/03-PNGLTFND-107)

🖇 Market Outlook 🗳 Fund Performance 🗳 Contents 🗳 Individual Funds 🗳 Group Funds 🚮 🔇 🔪 🖂



Investment Objective

Aims to preserve your capital and minimize your downside risk, with investment in debt and government instruments.

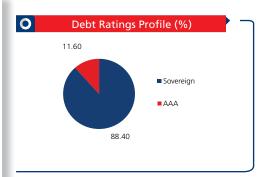


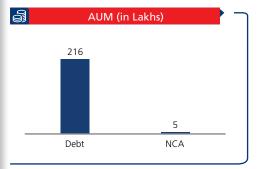
Modified Dura	tion
& Money t Instruments :	3.41

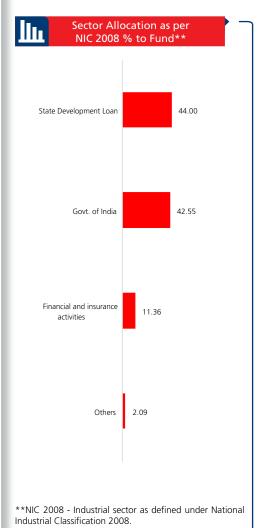
œ	Asset Allocation	
	Approved (%)	Actual (%)
Gsec	80 - 100	87
MMI / Others	00 - 40	13

Performance Meter		Meter
	Pension Gilt Fund (%)	Benchmark (%)
1 month	0.5	0.7
3 months	1.9	2.1
6 months	3.0	3.6
1 year	5.3	5.2
2 years	7.0	7.9
3 years	9.9	10.2
4 years	7.3	8.1
5 years	7.2	7.9
6 years	8.0	8.6
7 years	8.9	9.2
10 years	8.8	9.1
Inception	7.7	7.8
Past performance is not necessarily indicative of future performance		

🗐 Portfolio	
Holdings	% to Fund
G-Sec	86.55
7.88% GOI - 19.03.2030	9.10
1.44% INFLATION INDEX GS 2023	6.60
7.71% GJ SDL - 01.03.2027	5.54
7.38% MP SDL - 14.09.2026	5.45
6.65% Fertilizer Co GOI - 29.01.23	5.21
5.22% GOI - 15.06.2025	3.77
9.25% RJ SDL - 09.10.2023	3.75
7.00% GOI Fertilizer Bond - 10.12.22	3.35
7.63% GOI - 17.06.2059	3.17
8.91% MAH SDL - 05.09.2022	3.11
Others	37.50
ММІ	11.36
NCA	2.09







KOTAK PENSION FLOATING RATE FUND


(ULIF-022-07/12/04-PNFLTRFND-107)

📱 Market Outlook 🔓 Fund Performance 🖺 Contents 🕞 Individual Funds 🕞 Group Funds 🚮 🔇 🔪 🖂



Investment Objective

Aims to preserve capital and minimize downside risk, with investment in debt and government instruments.

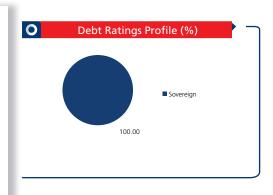


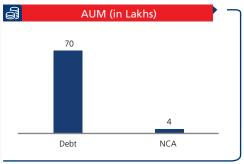
	Modified Dura	ation
Debt	& Money	
Marl	ket Instruments :	1.01

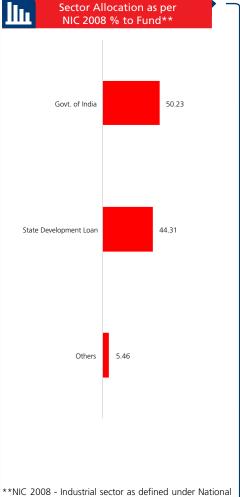
œ	Asset Allocation		
	Approved (%)	Actual (%)	
Gsec	00 - 75	53	
Debt	25 - 100	41	
MMI / Others	00 - 40	5	

A P	Performance	Meter
	Pension Floating Rate Fund (%)	Benchmark (%)
1 month	0.1	0.3
3 months	1.0	0.9
6 months	1.8	1.8
1 year	3.6	3.6
2 years	4.8	4.4
3 years	6.3	5.4
4 years	5.5	5.8
5 years	5.7	6.0
6 years	6.0	6.3
7 years	6.5	6.6
10 years	7.4	7.3
Inception	7.1	6.9
Past performance is not necessarily indicative of future performance		

Portfolio	
Holdings	% to Fund
G-Sec	53.38
9.37% MAH SDL - 04.12.2023	20.04
8.84% PN SDL - 11.06.2024	5.55
8.39% RJ SPL SDL - 15.03.2022	2.86
8.90% MH SDL -19.12.2022	2.83
8.92% RJ SDL - 21.11.2022	2.82
8.51% PN SDL - 10.04.2023	2.78
8.15% GOI FCI Bonds - 16.10.22	2.69
8.21% RJ SPL SDL - 31.03.2022	2.66
6.13% GOI - 04.06.2028	2.41
8.30% Fertilizer Co GOI - 07.12.23	2.15
Others	6.59
Corporate Debt	41.16
GOI FRB - 07.11.2024	41.16
ММІ	0.00
NCA	5.46







PENSION MONEY MARKET FUND II

(ULIF-039-28/12/09-PNMNMKFND-107)

🖺 Market Outlook 🔓 Fund Performance 🖺 Contents 🔮 Individual Funds 🔮 Group Funds 🚮 🔍 💽 🖂



Investment Objective

Aims to protect your capital and not have downside risks

	Date of Inc	eption
	ember 2009	
236.84	AUM (in L	akhs)
230.04	+	
₹	NAV	
21.652	24	
<u>I</u> I	Fund Man	
	Fund Man	
Debt :	Gajendra N	vianavalan
	Benchmark	Details
Equity -	0% (NA);	
Debt - 1	00% (CRISIL Li	quid)
Ð	Modified D	iration
Debt &	Money Instruments :	0.003
Market	instruments .	0.005
9	Asset Alloc	ation
	Approved (%)	Actual (%)
IMI / thers	100	100
1	Performance	Meter
	Pension Money	Benchmark
		Benchmark
	Market	(%)
month		
	Market Fund II (%)	(%)
months	Market Fund II (%) 0.2 0.6	(%) 0.3
months months	Market Fund II (%) 0.2 0.6 1.2	(%) 0.3 0.9
months months year	Market Fund II (%) 0.2 0.6 1.2 2.4	(%) 0.3 0.9 1.8 3.6
3 months 5 months 1 year 2 years	Market Fund II (%) 0.2 0.6 1.2 2.4 3.6	(%) 0.3 0.9 1.8 3.6 4.4
month months months year years years	Market Fund II (%) 0.2 0.6 1.2 2.4 3.6 4.7	 (%) 0.3 0.9 1.8 3.6 4.4 5.4
e months 5 months 9 year 2 years 2 years 2 years	Market Fund II (%) 0.2 0.6 1.2 2.4 3.6 4.7 5.1	(%) 0.3 0.9 1.8 3.6 4.4 5.4 5.8
months months year years years years years	Market Fund II (%) 0.2 0.6 1.2 2.4 3.6 4.7 5.1 5.4	(%) 0.3 0.9 1.8 3.6 4.4 5.4 5.8 6.0
months months year years years years years years	Market Fund II (%) 0.2 0.6 1.2 2.4 3.6 4.7 5.1 5.4 5.8	(%) 0.3 0.9 1.8 3.6 4.4 5.4 5.8 6.0 6.3
months months year years years years years years	Market Fund II (%) 0.2 0.6 1.2 2.4 3.6 4.7 5.1 5.1 5.4 5.8 6.2	(%) 0.3 0.9 1.8 3.6 4.4 5.4 5.8 6.0 6.3 6.6
months months year years years years years years years 0 years	Market Fund II (%) 0.2 0.6 1.2 2.4 3.6 4.7 5.1 5.4 5.8 6.2 7.0	 (%) 0.3 0.9 1.8 3.6 4.4 5.4 5.8 6.0 6.3 6.6 7.3
months months year years years years years years years years	Market Fund II (%) 0.2 0.6 1.2 2.4 3.6 4.7 5.1 5.1 5.4 5.8 6.2	(%) 0.3 0.9 1.8 3.6 4.4 5.4 5.8 6.0 6.3 6.6 7.3 7.1

KOTAK ADVANTAGE MULTIPLIER FUND II

(ULIF-026-21/04/06-ADVMULFND2-107)

🔓 Market Outlook 🔓 Fund Performance 🔓 Contents 🗳 Individual Funds 🔮 Group Funds 🚮 🔇 🔪 🖂



Investment Objective

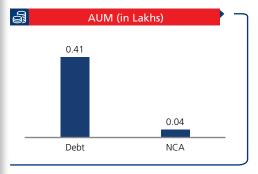
Aims for a high level of capital growth by holding a significant portion in equities. May experience high levels of shorter term volatility (downside risk).

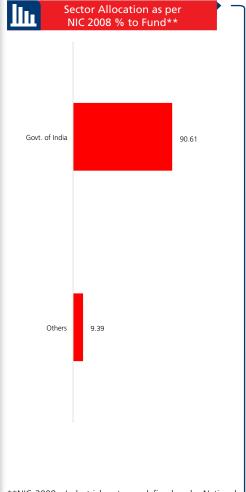
	Date of Ince	ption
21 st Ap	ril 2006	
X		
ð 0.4E	AUM (in La	khs)
0.45		
₹	NAV	
19.87	97	
LL.	Fund Mana	ger
Equity Debt :	: Rohit Agarv Gajendra M	
Debt .		
tک	Benchmark D	S. (. 11)
	Denchinark L	Jetalis
Equity -	50% (Nifty);	
Equity -		
Equity -	50% (Nifty); 50% (Crisil Comp	posite Bond)
Equity - Debt - 5	50% (Nifty); 50% (Crisil Comp <mark>Modified Du</mark> Money	posite Bond) ration
Equity - Debt - 5	50% (Nifty); 50% (Crisil Comp Modified Du	posite Bond)
Equity - Debt - 5	50% (Nifty); 50% (Crisil Comp <mark>Modified Du</mark> Money	oosite Bond) ration 4.67
Debt - 5	50% (Nifty); 50% (Crisil Comp Modified Du Money Instruments :	ration 4.67
Equity - Debt - 5	50% (Nifty); 50% (Crisil Comp Modified Du Money Instruments : Asset Alloca	ration 4.67
Equity - Debt - 5 Debt & Market	50% (Nifty); 50% (Crisil Comp Modified Du Money Instruments : Asset Alloca Approved (%)	ration 4.67 ation Actual (%)

A Performance Meter		
	Kotak Advantage Multiplier Fund II (%)	Benchmark (%)
1 month	0.3	1.8
3 months	1.5	6.9
6 months	1.5	11.5
1 year	1.3	29.1
2 years	2.4	16.8
3 years	3.9	14.4
4 years	3.0	12.2
5 years	3.0	12.0
6 years	3.2	11.7
7 years	3.6	10.9
10 years	4.3	11.5
Inception	4.5	10.0
Past performance is not necessarily indicative of future performance		

G-Sec 90.61 7.17% GOI - 08.01.2028 82.65 9.20% GOI - 30.09.2030 7.96 MMI 0.00			
G-Sec 90.61 7.17% GOI - 08.01.2028 82.65 9.20% GOI - 30.09.2030 7.96 MMI 0.00		Portfolio	
7.17% GOI - 08.01.2028 82.65 9.20% GOI - 30.09.2030 7.96 MMI 0.00	Holdings		% to Fund
9.20% GOI - 30.09.2030 7.96 MMI 0.00	G-Sec		90.61
MMI 0.00	7.17% GOI - 08.01.2028		82.65
	9.20% GOI - 30.09.2030		7.96
NCA 939	MMI		0.00
5.55	NCA		9.39

0	Debt Ratings Profile (%)	• 7
	Sovereign 100.00	





DISCONTINUED POLICY FUND

(ULIF-050-23/03/11-DISPOLFND-107)

📱 Market Outlook 🖺 Fund Performance 📲 Contents 🖺 Individual Funds 🖺 Group Funds 🚮 < 🔪 🖂

Investment Objective

Aims to provide secure returns to policies in the discontinued state, by investing in low- risk debt instruments.

	Date of Inception	
23 rd Marc	h 2011	
ě	AUM (in Lakhs)	ר (
67,974.		
₹	NAV	ר ו
20.1804	ļ	
<u>M</u>	Fund Manager	ר ו
	3	-
Debt :	Gajendra Manavalan	
	Gajendra Manavalan enchmark Details	
ФВ		
Debt - 10	enchmark Details	

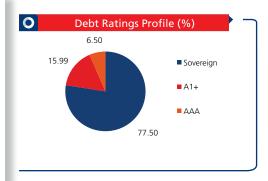
C	Asset Allocation	
	Approved (%)	Actual (%)
Gsec	60 - 100	68
MMI / Others	00 - 40	32

0.78

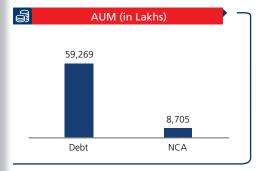
Market Instruments :

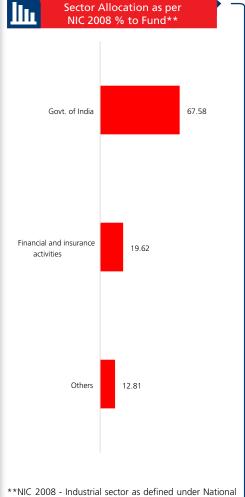
Discontinued Policy Fund 0.2 1.5 2.3 4.1 4.3	Benchmark (%) 0.3 0.9 1.8 3.6 4.4
1.5 2.3 4.1	0.9 1.8 3.6
2.3 4.1	1.8 3.6
4.1	3.6
4.3	4.4
5.0	5.4
5.3	5.8
5.4	6.0
5.7	6.3
6.0	6.6
6.9	7.3
6.9	7.3
	5.4 5.7 6.0 6.9

Portfolio	
Holdings	% to Fund
G-Sec	67.58
GOI FRB - 22.09.2033	25.83
7.68% GOI - 15.12.2023	25.72
7.16% GOI - 20.05.2023	7.83
182 Days T Bill - 30.12.2021	7.67
8.92% RJ SDL - 21.11.2022	0.53
ММІ	19.62
NCA	12.81



🔀 kotak life







🖫 Market Outlook 🖺 Fund Performance 🗳 Contents 📲 Individual Funds 🗳 Group Funds 🚮 🔇 🔪 🖂



KOTAK GROUP DYNAMIC FLOOR FUND

(ULGF-015-07/01/10-DYFLRFND-107)

🖺 Market Outlook 🔓 Fund Performance 🔓 Contents 🗳 Individual Funds 🗳 Group Funds 🚮 🔇 🔪 🖂

kotak life

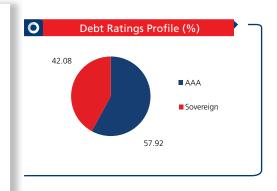
Investment Objective

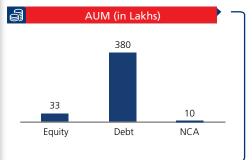
Aims to provide stable long term inflation beating growth over the medium to longer term and defend capital against short term capital shocks. Is likely to out-perform traditional balanced or equity funds during sideways or falling markets and shadow the rising equity markets.


	Date of Ince	ption
07 th January 2010		
422.69	AUM (in La	ikhs)
₹	NAV	-
32.762	26	
щ	Fund Mana	aer -
Equity: Hemant Kanawala Debt : Gajendra Manavalan		
Benchmark Details Equity - 30% (Nifty) Debt - 70% (Crisil Composite Bond)		
Modified Duration		
U	Mourned Du	ration
Debt &		ration 2.09
Debt &	Money Instruments :	2.09
Debt &	Money	2.09
Debt &	Money Instruments : Asset Alloca	2.09
Debt & Market	Money Instruments : Asset Alloca Approved (%)	2.09 ation Actual (%)

Performance Meter		
	Kotak Group Dynamic Floor Fund (%)	Benchmark (%)
1 month	0.5	1.4
3 months	2.1	4.9
6 months	3.4	8.2
1 year	6.3	19.3
2 years	1.6	13.7
3 years	5.0	12.9
4 years	4.1	10.5
5 years	5.0	10.4
6 years	6.0	10.5
7 years	5.7	10.2
10 years	7.0	10.5
Inception	6.2	9.4

📋 Portfolio	
Holdings	% to Fund
Equity	7.89
Reliance Industries Ltd	0.58
Infosys Ltd	0.53
Housing Development Finance Corp. Ltd	0.41
ICICI Bank Ltd	0.40
HDFC Bank Ltd	0.37
SBI ETF Nifty Bank	0.35
Tata Consultancy Services Ltd	0.34
Larsen And Toubro Ltd	0.30
Hindustan Unilever Ltd	0.29
I T C Ltd	0.28
ICICI Prudential Bank ETF Nifty Bank Index	0.25
Bharti Airtel Ltd	0.24
Kotak Banking ETF - Dividend Payout Option	0.22
Asian Paints Ltd	0.18
Axis Bank Ltd	0.18
Bajaj Finance Ltd	0.16
Maruti Suzuki India Ltd	0.16
Sun Pharmaceuticals Ltd	0.15
UltraTech Cement Ltd	0.14
Hindalco Industries Ltd	0.14
Others	2.23
G-Sec	37.81
6.79% GOI - 15.05.2027	12.30
6.18% GOI - 04.11.2024	12.25
8.15% GOI FCI Bonds - 16.10.22	4.92
9.20% GOI - 30.09.2030	2.81
1.44% INFLATION INDEX GS 2023	1.39
7.65% RJ SDL - 29.11.2027	0.44
6.67% GOI - 17.12.2050	0.39
6.45% GOI - 07.10.2029	0.31
7.62% KA SDL - 01.11.2027	0.28
7.26% HR SDL 28.06.2027	0.27
Others	2.46
Corporate Debt	16.56
9.30% PGC - 28.06.2023	3.18
8.85% PGC - 19.10.2021	2.96
8.90% PFC - 18.03.2028	2.69
8.63% REC - 25.08.2028	2.65
7.85% PFC - 03.04.2028	2.55
7.62% EXIM- 01.09.2026	2.50
MMI	35.49
NCA	2.26







KOTAK GROUP BALANCED FUND

(ULGF-003-27/06/03-BALFND-107)

📱 Market Outlook 💱 Fund Performance 🖺 Contents 🗳 Individual Funds 🗳 Group Funds 👘 🔇 🔪 🖂

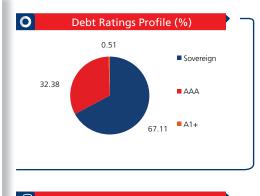
Investment Objective

Aims for moderate growth by holding a diversified mix of equities and fixed interest instruments. May also be susceptible to moderate levels of shorter-term volatility (downside risk).

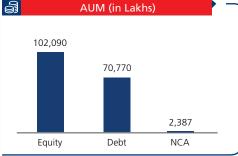



	Kotak Group Balanced Fund (%)	Benchmark (%)
1 month	1.8	2.0
3 months	7.5	7.7
6 months	13.9	13.3
1 year	34.4	34.4
2 years	18.6	18.5
3 years	16.1	14.9
4 years	12.7	12.6
5 years	12.5	12.5
6 years	12.4	12.2
7 years	12.5	11.3
10 years	13.1	12.0
Inception	13.6	12.2
Past performance is not necessarily indicative of future performance		

Portfolio	a() =
Holdings	% to Fund
Equity	58.26
Reliance Industries Ltd	4.30
Infosys Ltd	4.17
ICICI Bank Ltd	3.64
Tata Consultancy Services Ltd	3.18
ICICI Prudential Bank ETF Nifty Bank Index	2.31
SBI ETF Nifty Bank	2.25
HDFC Bank Ltd	2.10
Kotak Banking ETF - Dividend Payout Option	2.01
Larsen And Toubro Ltd	2.00
State Bank of India	1.59
Axis Bank Ltd	1.59
Housing Development Finance Corp. Ltd	1.30
Maruti Suzuki India Ltd	1.24
ICICI Prudential IT ETF	1.22
S R F Ltd	1.21
Hindustan Unilever Ltd	1.08
Mahindra & Mahindra Ltd	1.05
Bajaj Finance Ltd	1.04
Hindalco Industries Ltd	0.91
UltraTech Cement Ltd	0.89
Others	19.19
G-Sec	29.45
GOI FRB - 22.09.2033	9.84
6.10% GOI - 12.07.2031	3.59
6.76% GOI - 22.02.2061	2.13
6.79% GOI - 15.05.2027	1.68
6.67% GOI - 17.12.2050	1.44
6.64% GOI - 16.06.2035	1.14
6.67% GOI - 15.12.2035	1.10
7.61% GOI - 09.05.2030	0.93
6.79% GOI - 26.12.2029	0.61
8.54% REC - 15.11.2028	0.60
Others	6.38
Corporate Debt	8.89
6.99% IRFC - 04.06.2041	0.87
7.35% Bajaj Finance Ltd - 10.11.2022	0.87
	0.72
5.65% Bajaj Finance Ltd - 10.05.2024	
8.56% REC - 29.11.2028	0.60
8.55% HDFC - 27.03.2029	0.53
7.09% HDB Financial services Ltd - 17.04.2023	0.41
7.85% PFC - 03.04.2028	0.36
5.10% Sundaram Finance - 01.12.2023	0.28
5.78% HDFC - 25.11.2025	0.27
7.50% Sundaram Finance - 07.11.2022	0.22
Others	3.96
ММІ	2.04
NCA	1.36



kotak life





KOTAK GROUP BOND FUND

(ULGF-004-15/04/04-BNDFND-107)

🔓 Market Outlook 🔓 Fund Performance 🗳 Contents 🗳 Individual Funds 🗳 Group Funds 🚮 < 🔪 🖂

kotak life

Investment Objective

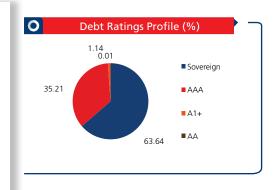
Returns will be in line with those of fixed interest instruments, and may provide little protection against unexpected inflation increases. Will preserve capital and minimize downside risk, with investment in debt and government instruments.

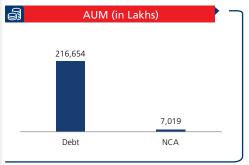
🛗 Date of Inception
15 th April 2004
👌 AUM (in Lakhs)
2,23,672.98
₹ NAV
45.6407
😃 Fund Manager
Debt : Gajendra Manavalan
Benchmark Details
Equity - 0% (NA)
Debt - 100% (Crisil Composite Bond)
Modified Duration Debt & Money

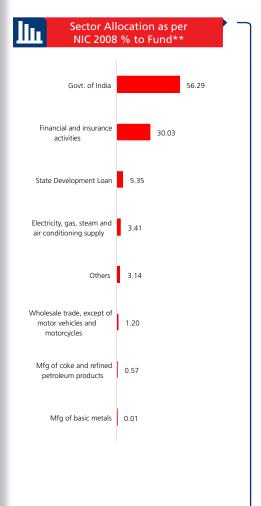
œ	Asset Allocation		
	Approved (%)	Actual (%)	
Gsec	00 - 75	68	
Debt	25 - 100	27	
MMI / Others	00 - 40	5	

Performance Meter		
	Kotak Group Bond Fund (%)	Benchmark (%)
1 month	0.8	0.7
3 months	2.3	2.0
6 months	3.3	3.4
1 year	5.8	5.8
2 years	8.8	8.6
3 years	11.1	10.2
4 years	8.2	7.7
5 years	8.0	7.8
6 years	8.7	8.4
7 years	9.4	9.0
10 years	9.5	8.7
Inception	9.1	7.0
Past performance is not necessarily indicative of future performance		

📋 Portfolio	
Holdings	% to Fund
G-Sec	67.81
GOI FRB - 22.09.2033	23.69
6.10% GOI - 12.07.2031	6.28
6.76% GOI - 22.02.2061	5.05
6.67% GOI - 17.12.2050	4.70
6.79% GOI - 15.05.2027	4.09
6.67% GOI - 15.12.2035	2.80
6.79% GOI - 26.12.2029	2.10
8.54% REC - 15.11.2028	1.93
6.64% GOI - 16.06.2035	1.87
6.45% REC - 07.01.2031	1.72
Others	13.60
Corporate Debt	27.07
8.55% HDFC - 27.03.2029	1.85
8.56% REC - 29.11.2028	1.78
7.09% HDB Financial services Ltd - 17.04.2023	1.74
5.65% Bajaj Finance Ltd - 10.05.2024	1.66
5.10% Sundaram Finance - 01.12.2023	1.24
7.35% Bajaj Finance Ltd - 10.11.2022	1.07
6.99% IRFC - 04.06.2041	0.95
7.85% PFC - 03.04.2028	0.88
6.99% HDFC - 13.02.2023	0.83
8.5383% Bajaj Finance Ltd - 07.06.2022	0.81
Others	14.26
MMI	1.98
NCA	3.14







KOTAK GROUP GILT FUND

(ULGF-002-27/06/03-GLTFND-107)

🖺 Market Outlook 🔓 Fund Performance 🔓 Contents 🗳 Individual Funds 🗳 Group Funds 🚮 🔇 🔪 🖂

kotak life

Investment Objective

Returns will be in line with those of fixed interest instruments, and may provide little protection against unexpected inflation increases. Will preserve capital and minimize downside risk, with investment in debt and government instruments.

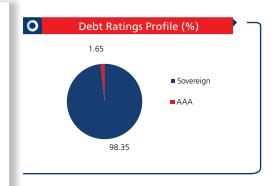
🛗 C	Date of Inception	ר
27 th June	2003	
₹	AUM (in Lakhs)	ר
13,388.2	27	
₹	NAV	ר (
40.1993	ł	
Ж	Fund Manager	ך
Debt :	Gajendra Manavalan	J
<u>а</u> в	enchmark Details	L L
Equity -	0% (NA)	
Debt - 1	00% (IBEX)	J
	Indified Duration	

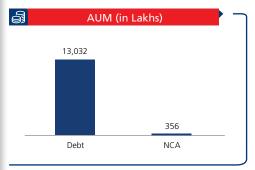
\bigcirc	Modified Dura	ition
Deb	t & Money	
Mar	ket Instruments :	4.76

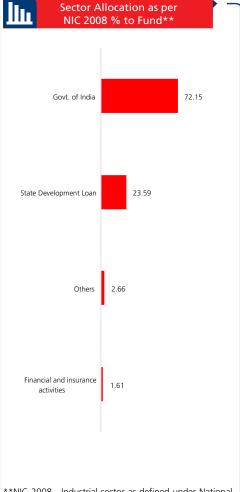
C	Asset Allocation	
	Approved (%)	Actual (%)
Gsec	80 - 100	96
MMI / Others	00 - 20	4

Cotak Group Gilt Fund (%) 0.8 2.1 2.8 4.8 7.6	Benchmark (%) 2.1 3.6 5.2 7.9
2.1 2.8 4.8 7.6	2.1 3.6 5.2
2.8 4.8 7.6	3.6 5.2
4.8 7.6	5.2
7.6	
	7.9
10.4	10.2
7.7	8.1
7.5	7.9
8.4	8.6
9.3	9.2
9.1	9.1
7.9	7.8
	7.5 8.4 9.3 9.1

📋 Portfolio		
Holdings	% to Fund	
G-Sec	95.73	
GOI FRB - 22.09.2033	22.50	
6.10% GOI - 12.07.2031	7.75	
6.79% GOI - 15.05.2027	7.75	
6.67% GOI - 17.12.2050	6.30	
7.69% GOI - 17.06.2043	5.06	
9.12% GJ SDL - 23.05.2022	4.63	
6.76% GOI - 22.02.2061	3.77	
7.16% GOI - 20.09.2050	3.13	
7.65% TN SDL -06.12.2027	3.12	
8.15% GOI FCI Bonds - 16.10.22	2.63	
Others	29.09	
ММІ	1.61	
NCA	2.66	







KOTAK GROUP FLOATING RATE FUND

(ULGF-005-07/12/04-FLTRFND-107)

🖺 Market Outlook 🔓 Fund Performance 🗳 Contents 🗳 Individual Funds 🗳 Group Funds 🚮 🔇 🔪 🖂

kotak life

Investment Objective

Returns will be in line with those of fixed interest instruments, and may provide little protection against unexpected inflation increases Will preserve capital and minimize downside risk, with investment in debt and government instruments.

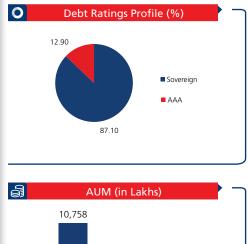
D	ate of Inception	
	nber 2004	
ě	AUM (in Lakhs)	ך 🕈
10,922.3	4	
₹	NAV	ך 🕈
33.9209		
Ж	Fund Manager	ך 🕈
Debt :	Gajendra Manavalan	
STO BE	enchmark Details	
Equity - (
• M	odified Duration	

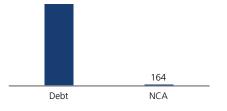
\bigcirc	Modified Dur	ation
De	bt & Money	
Ma	arket Instruments :	0.91

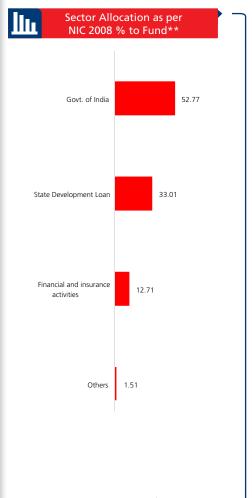
C	Asset Allocation		
	Approved (%)	Actual (%)	
Gsec	00 - 75	48	
Debt	25 - 100	46	
MMI / Others	00 - 40	6	

Performance Meter		
	Kotak Group Floating Rate Fund (%)	Benchmark (%)
1 month	0.2	0.3
3 months	1.3	0.9
6 months	2.4	1.8
1 year	4.0	3.6
2 years	5.2	4.4
3 years	6.7	5.4
4 years	5.9	5.8
5 years	6.1	6.0
6 years	6.5	6.3
7 years	6.9	6.6
10 years	7.9	7.3
Inception	7.5	6.9
Past performance is not necessarily indicative of future performance		

Portfolio	
Holdings	% to Fund
G-Sec	48.11
9.37% MAH SDL - 04.12.2023	13.69
6.84% GOI - 19.12.2022	9.46
8.92% RJ SDL - 21.11.2022	3.95
9.12% GJ SDL - 23.05.2022	2.84
8.39% RJ SPL SDL - 15.03.2022	2.22
7.20% MH SDL -09.08.2027	2.14
8.62% MAH SDL - 20.02.2023	1.93
8.84% PN SDL - 11.06.2024	1.83
8.30% Fertilizer Co GOI - 07.12.23	1.40
8.21% RJ SPL SDL - 31.03.2022	1.29
Others	7.37
Corporate Debt	45.98
GOI FRB - 07.11.2024	28.72
GOI FRB - 22.09.2033	8.95
HDB Financial services Ltd FBIL MIBOR 3M - 20.10.2022	8.31
ММІ	4.39
NCA	1.51







KOTAK GROUP MONEY MARKET FUND

(ULGF-001-27/06/03-MNMKFND-107)

📱 Market Outlook 💱 Fund Performance 🗣 Contents 💱 Individual Funds 💱 Group Funds 🚮 🔇 🔪 🖂



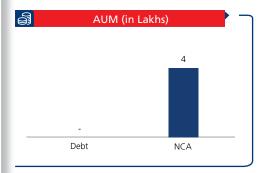
Investment Objective Wil Ē Date of Inception 12th August 2013 Ř AUM (in Lakhs) 3.93 NAV ₹ 18.3339 ж Fund Manager Debt : Gajendra Manavalan <u>4</u> Benchmark Details Equity - 0% (NA) Debt - 100% (CRISIL Liquid) \bigcirc **Modified Duration** Debt & Money Market Instruments : 0.003 ¢ Asset Allocation Approved (%) Actual (%) MMI / 100 100 Others


Performance Meter		
	Kotak Group Money Market Fund (%)	Benchmark (%)
1 month	-0.1	0.3
3 months	-0.2	0.9
6 months	0.5	1.8
1 year	11.8	3.6
2 years	13.5	4.4
3 years	9.8	5.4
4 years	8.6	5.8
5 years	7.7	6.0
6 years	7.4	6.3
7 years	7.5	6.6
10 years	n.a	n.a
Inception	7.7	7.1
Past performance is not necessarily indicative of future performance		

ill protect capital and not have downside risk	ίS.
--	-----

	Portfolio	
Holdings		% to Fund
MMI		0.00
NCA		100.00

0	Debt Ratings Profile (%)
	■AAA 100.00





KOTAK GROUP SECURE CAPITAL FUND

(ULGF-016-12/04/11-SECCAPFND-107)

🖺 Market Outlook 🔓 Fund Performance 🗳 Contents 🗳 Individual Funds 🗳 Group Funds 🚮 🔇 🔪 🖂

kotak life

Investment Objective

The portfolio will consist of highly rated debt instruments including corporate debt and infrastructure debt assets as defined in the IRDA regulations, Government securities and short term investments.



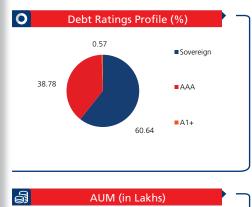
Debt & Money Market Instruments :

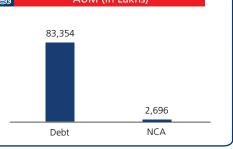
G	Asset Alloca	ation
	Approved (%)	Actual (%)
Gsec	00 - 75	64
Debt	25 - 100	27
MMI / Others	00 - 40	10

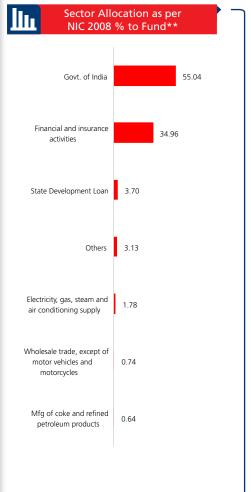
4.43

F F	Performance	Meter
	Kotak Group Secure Capital Fund (%)	Benchmark (%)
1 month	0.8	0.7
3 months	2.2	2.0
6 months	3.2	3.4
1 year	5.7	5.8
2 years	8.6	8.6
3 years	10.8	10.2
4 years	8.0	7.7
5 years	7.9	7.8
6 years	8.5	8.4
7 years	9.2	9.0
10 years	9.3	8.7
Inception	9.2	8.6

Portfolio	
Holdings	% to Fund
G-Sec	63.51
GOI FRB - 22.09.2033	21.48
6.10% GOI - 12.07.2031	8.15
6.67% GOI - 17.12.2050	4.64
6.76% GOI - 22.02.2061	4.34
6.67% GOI - 15.12.2035	3.79
6.64% GOI - 16.06.2035	3.18
6.79% GOI - 15.05.2027	3.06
6.79% GOI - 26.12.2029	1.52
6.45% REC - 07.01.2031	1.49
8.54% REC - 15.11.2028	1.32
Others	10.55
Corporate Debt	26.92
7.35% Bajaj Finance Ltd - 10.11.2022	4.43
7.09% HDB Financial services Ltd - 17.04.2023	2.06
6.83% HDFC - 08.01.2031	1.74
8.55% HDFC - 27.03.2029	1.33
5.65% Bajaj Finance Ltd - 10.05.2024	1.31
9.05% HDFC - 20.11.2023	1.25
6.99% IRFC - 04.06.2041	1.16
8.56% REC - 29.11.2028	1.08
6.90% IRFC - 05.06.2035	0.80
5.78% HDFC - 25.11.2025	0.79
Others	10.94
MMI	6.44
NCA	3.13







KOTAK GROUP SHORT TERM BOND FUND

(ULGF-018-18/12/13-SHTRMBND-107)

📱 Market Outlook 🗣 Fund Performance 🗣 Contents 🗣 Individual Funds 🗳 Group Funds 🚮 🔇 🔪 🖂



Investment Objective

Will generate stable returns through investments in a suitable mix of debt and money market instruments.

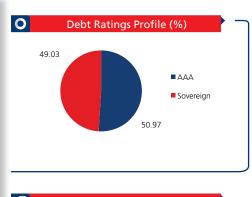
E D	Pate of Inception
19 th Octol	per 2015
X	
1 0,664.4	AUM (in Lakhs) 17
₹ 14.9348	NAV
Ж	Fund Manager
Debt :	Gajendra Manavalan
Ф В	enchmark Details
100%-CRIS	IL Short Term Bond Fund Index
100 /0-CIUS	

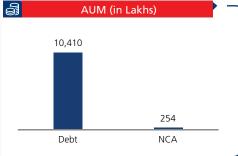
	inioannea B	aracion
Debt & Market	Money Instruments :	1.73

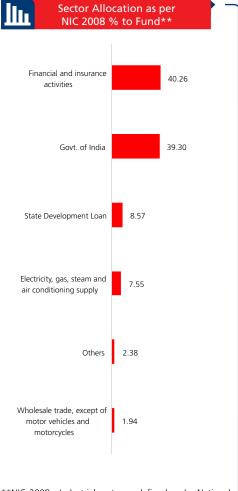
C	Asset Alloca	ation
	Approved (%)	Actual (%)
Gsec	00 - 50	48
Debt	25 - 75	38
MMI / Others	10 - 75	14

A P	Performance	Meter
	Kotak Group Short Term Bond Fund (%)	Benchmark (%)
1 month	0.3	0.2
3 months	1.7	1.7
6 months	2.8	3.2
1 year	4.6	6.0
2 years	6.2	7.9
3 years	7.6	8.8
4 years	6.5	7.7
5 years	6.6	7.7
6 years	n.a	n.a
7 years	n.a	n.a
10 years	n.a	n.a
Inception	7.0	7.9
	ormance is not of future perfor	

Portfolio	
Holdings	% to Fund
G-Sec	47.87
GOI FRB - 22.09.2033	20.37
7.17% GOI - 08.01.2028	4.96
6.84% GOI - 19.12.2022	4.84
7.59% GOI - 11.01.2026	4.03
5.63% GOI - 12.04.2026	3.28
9.50% GJ SDL - 11.09.2023	2.04
6.65% Fertilizer Co GOI - 29.01.23	1.45
9.69% PN SDL - 12.02.2024	1.03
8.90% KA SDL - 19.12.2022	0.99
9.17% PN SDL - 11.04.2022	0.96
Others	3.92
Corporate Debt	37.94
7.35% Bajaj Finance Ltd - 10.11.2022	7.76
5.45% NTPC - 15.10.2025	7.55
9.05% HDFC - 20.11.2023	5.05
5.32% NHB - 01.09.2023	4.77
5.10% Sundaram Finance - 01.12.2023	2.85
10.08% IOT Utkal Energy Services Limited - 20.03.2022	1.94
5.78% HDFC - 25.11.2025	1.87
7.25% HDFC - 17.06.2030	1.68
9.25% LIC Housing Finance - 12.11.2022	1.18
7.70% REC - 10.12.2027	1.01
Others	2.27
ММІ	11.81
NCA	2.38







KOTAK GROUP PRUDENT FUND

(ULGF-019-04/07/17-KGPFFND-107)

📱 Market Outlook 💱 Fund Performance 🖺 Contents 🗳 Individual Funds 🗳 Group Funds 👘 🔇 🔪 🖂

Investment Objective

Aims to provide enhanced long term returns by taking a moderate exposure to equity and equity related securities and active management of a fixed income portfolio.



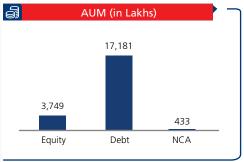
G	Asset Alloca	ation
	Approved (%)	Actual (%)
Equity	00 - 20	18
Gsec / Debt	40 - 100	68
MMI / Others	00 - 40	14

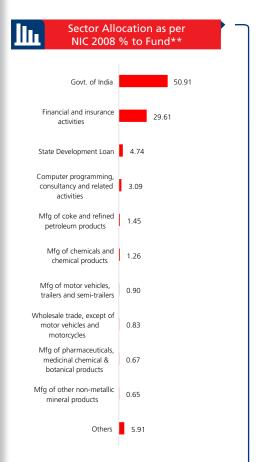
🧎 Р	erformance	Meter
	Kotak Group Prudent Fund (%)	Benchmark (%)
1 month	1.2	1.2
3 months	3.7	3.9
6 months	6.1	6.6
1 year	13.6	14.7
2 years	11.1	12.0
3 years	12.4	12.0
4 years	n.a	n.a
5 years	n.a	n.a
6 years	n.a	n.a
7 years	n.a	n.a
10 years	n.a	n.a
Inception	43.8	42.2

Portfolio	
Holdings	% to Fund
Equity	17.55
Infosys Ltd	1.46
Reliance Industries Ltd	1.35
Tata Consultancy Services Ltd	0.95
SBI ETF Nifty Bank	0.77
ICICI Bank Ltd	0.76
ICICI Prudential Bank ETF Nifty Bank Index	0.72
HDFC Bank Ltd	0.64
Kotak Banking ETF - Dividend Payout Option	0.63
Larsen And Toubro Ltd	0.63
State Bank of India	0.51
Axis Bank Ltd	0.50
Housing Development Finance Corp. Ltd	0.42
Maruti Suzuki India Ltd	0.41
ICICI Prudential IT ETF	0.40
Mahindra & Mahindra Ltd	0.33
Hindustan Unilever Ltd	0.33
S R F Ltd	0.31
Hindalco Industries Ltd	0.29
UltraTech Cement Ltd	0.26
Bharti Airtel Ltd	0.25
Others	5.61
G-Sec	57.97
GOI FRB - 22.09.2033	21.30
6.10% GOI - 12.07.2031	5.91
6.76% GOI - 22.02.2061	5.30
6.67% GOI - 17.12.2050	4.61
6.79% GOI - 26.12.2029	3.62
6.79% GOI - 15.05.2027	2.18
6.67% GOI - 15.12.2035	2.16
7.17% GOI - 08.01.2028	2.05
6.64% GOI - 16.06.2035	1.71
9.50% GJ SDL - 11.09.2023	1.52
Others	7.59
Corporate Debt	10.17
6.99% IRFC - 04.06.2041	3.75
5.65% Bajaj Finance Ltd - 10.05.2024	1.11
9.24% LIC Housing Finance - 30.09.2024	0.61
8.56% REC - 29.11.2028	0.53
5.78% HDFC - 25.11.2025	0.51
7.85% PFC - 03.04.2028	0.51
10.08% IOT Utkal Energy Services Limited - 20.03.2027	0.46
7.35% Bajaj Finance Ltd - 10.11.2022	0.44
7.09% HDB Financial services Ltd - 17.04.2023	0.39
8.55% HDFC - 27.03.2029	0.37
Others	1.50
ММІ	12.29
NCA	2.03



kotak life





ANNEXURE



🖺 Market Outlook 🖺 Fund Performance 🗳 Contents 🗳 Individual Funds 🗳 Group Funds 🚮 🔇 🔪 🖂

The Break-up of Others is as given below

Equity Cl	assic Opportunities Fund
Others	36.61
Hindalco Industries Ltd	1.46
ICICI Prudential Bank ETF Nifty Bank Index	1.35
United Spirits Ltd Tata Steel Ltd	1.32
SBI Life Insurance Company Ltd	1.25
P I Industries Ltd	1.20
Asian Paints Ltd	1.18
Supreme Industries Ltd	1.04
Bharat Electronics Ltd Brigade Enterprises Ltd	1.00
ICICI Prudential IT ETF	0.98
Bharat Petroleum Corporation Ltd	0.98
Motherson Sumi Systems Ltd	0.98
Indraprastha Gas Ltd	0.95
J B Chemicals & Pharmaceuticals Ltd	0.94
Godrej Consumer Products Limited Max Financial Services Ltd	0.94
Emami Ltd	0.90
JK Cement Limited	0.87
Alkem Laboratories Ltd	0.85
Titan Industries Ltd	0.84
AU Small Finance Bank Ltd	0.78
Mphasis Ltd	0.78
Shree Cement Ltd United Breweries LTD	0.77
P N C Infratech Ltd	0.72
Jubilant Foodworks Ltd	0.70
Cummins India Ltd	0.68
Kajaria Ceramics Ltd	0.67
Century Plyboards India Ltd	0.66
Aavas Financiers Ltd Persistent Systems Limited	0.63
Interglobe Aviation Ltd	0.63
V I P Industries Ltd	0.58
Voltas Ltd	0.57
Balkrishna Industries Ltd	0.57
Indiamart Intermesh Ltd	0.55
Dixon Technologies India Ltd	0.54
Ashok Leyland Ltd	0.49
Jindal Steel and Power Ltd Angel Broking Ltd	0.44
Shriram Transport Finance Co. Ltd	0.39
Solara Active Pharma Sciences Limited	0.33
Tech Mahindra Ltd	0.31
Sheela Foam Limited	0.29
Crompton Greaves Consumer Electricals Limited	
	0.24
Krsnaa Diagnostics Ltd	0.20
Krsnaa Diagnostics Ltd Wipro Ltd	0.20 0.12
Krsnaa Diagnostics Ltd Wipro Ltd Gujarat Gas Ltd Bharti Airtel Limited Partly Paid Up	0.20
Krsnaa Diagnostics Ltd Wipro Ltd Gujarat Gas Ltd Bharti Airtel Limited Partly Paid Up 6% Zee Entertainment Enterprises Ltd Pref Shares Equity	0.20 0.12 0.11 0.04 0.001 Balanced Fund
Krsnaa Diagnostics Ltd Wipro Ltd Gujarat Gas Ltd Bharti Airtel Limited Partly Paid Up 6% Zee Entertainment Enterprises Ltd Pref Shares Equity Others	0.20 0.12 0.11 0.04 0.001 Balanced Fund 18.54
Krsnaa Diagnostics Ltd Wipro Ltd Gujarat Gas Ltd Bharti Airtel Limited Partly Paid Up 6% Zee Entertainment Enterprises Ltd Pref Shares Equity Others Somany Ceramics Ltd J & Chemicals & Pharmaceuticals Ltd	0.20 0.12 0.11 0.04 0.001 Balanced Fund
Krsnaa Diagnostics Ltd Wipro Ltd Gujarat Gas Ltd Bharti Airtel Limited Partly Paid Up 6% Zee Entertainment Enterprises Ltd Pref Shares Equity Others Somany Ceramics Ltd J B Chemicals & Pharmaceuticals Ltd Supreme Industries Ltd	0.20 0.12 0.11 0.04 0.001 Balanced Fund 18.54 0.73 0.73 0.70
Krsnaa Diagnostics Ltd Wipro Ltd Gujarat Gas Ltd Bharti Airtel Limited Partly Paid Up 6% Zee Entertainment Enterprises Ltd Pref Shares Equity Others Somany Ceramics Ltd J B Chemicals & Pharmaceuticals Ltd Supreme Industries Ltd Indraprastha Gas Ltd	0.20 0.12 0.11 0.04 0.001 Balanced Fund 18.54 0.73 0.73 0.73 0.70 0.65
Krsnaa Diagnostics Ltd Wipro Ltd Gujarat Gas Ltd Bharti Airtel Limited Partly Paid Up 6% Zee Entertainment Enterprises Ltd Pref Shares Equity Others Somany Ceramics Ltd J & Chemicals & Pharmaceuticals Ltd Supreme Industries Ltd Indraprastha Gas Ltd Dalmia Bharat Limited	0.20 0.12 0.11 0.04 0.001 Balanced Fund 18.54 0.73 0.73 0.73 0.73 0.70 0.65 0.64
Krsnaa Diagnostics Ltd Wipro Ltd Gujarat Gas Ltd Bharti Airtel Limited Partly Paid Up 6% Zee Entertainment Enterprises Ltd Pref Shares Equity Others Somany Ceramics Ltd J B Chemicals & Pharmaceuticals Ltd Supreme Industries Ltd Indraprastha Gas Ltd Dalmia Bharat Limited Dixon Technologies India Ltd	0.20 0.12 0.11 0.04 0.001 Balanced Fund 18.54 0.73 0.73 0.73 0.70 0.65 0.64 0.63
Krsnaa Diagnostics Ltd Wipro Ltd Gujarat Gas Ltd Bharti Airtel Limited Partly Paid Up 6% Zee Entertainment Enterprises Ltd Pref Shares Equity Others Somany Ceramics Ltd J & Chemicals & Pharmaceuticals Ltd Supreme Industries Ltd Indraprastha Gas Ltd Dalmia Bharat Limited	0.20 0.12 0.11 0.04 0.001 Balanced Fund 18.54 0.73 0.73 0.73 0.70 0.65 0.64
Krsnaa Diagnostics Ltd Wipro Ltd Gujarat Gas Ltd Bharti Airtel Limited Partly Paid Up 6% Zee Entertainment Enterprises Ltd Pref Shares Equity Others Somany Ceramics Ltd J B Chemicals & Pharmaceuticals Ltd Supreme Industries Ltd Indraprastha Gas Ltd Dalmia Bharat Limited Dixon Technologies India Ltd Interglobe Aviation Ltd Titan Industries Ltd Brigade Enterprises Ltd	0.20 0.12 0.11 0.04 0.001 Balanced Fund 18.54 0.73 0.73 0.73 0.73 0.73 0.65 0.64 0.63 0.62 0.61
Krsnaa Diagnostics Ltd Wipro Ltd Gujarat Gas Ltd Bharti Airtel Limited Partly Paid Up 6% Zee Entertainment Enterprises Ltd Pref Shares Equity Others Somany Ceramics Ltd J B Chemicals & Pharmaceuticals Ltd Supreme Industries Ltd Indraprastha Gas Ltd Dalmia Bharat Limited Dixon Technologies India Ltd Interglobe Aviation Ltd Titan Industries Ltd Brigade Enterprises Ltd Asian Paints Ltd	0.20 0.12 0.11 0.04 0.001 Balanced Fund 18.54 0.73 0.73 0.73 0.73 0.73 0.73 0.65 0.65 0.64 0.63 0.62 0.62 0.62 0.62 0.61 0.58
Krsnaa Diagnostics Ltd Wipro Ltd Gujarat Gas Ltd Bharti Airtel Limited Partly Paid Up 6% Zee Entertainment Enterprises Ltd Pref Shares Equity Others Somany Ceramics Ltd J B Chemicals & Pharmaceuticals Ltd Supreme Industries Ltd Indraprastha Gas Ltd Dalmia Bharat Limited Dixon Technologies India Ltd Interglobe Aviation Ltd Interglobe Aviation Ltd Brigade Enterprises Ltd Asian Paints Ltd Sun Pharmaceuticals Ltd	0.20 0.12 0.11 0.04 0.001 Balanced Fund 18.54 0.73 0.73 0.73 0.70 0.65 0.64 0.63 0.62 0.62 0.62 0.62 0.62 0.62 0.63 0.58
Krsnaa Diagnostics Ltd Wipro Ltd Gujarat Gas Ltd Bharti Airtel Limited Partly Paid Up 6% Zee Entertainment Enterprises Ltd Pref Shares Equity Others Somany Ceramics Ltd J B Chemicals & Pharmaceuticals Ltd Supreme Industries Ltd Indraprastha Gas Ltd Dalmia Bharat Limited Dixon Technologies India Ltd Interglobe Aviation Ltd Titan Industries Ltd Brigade Enterprises Ltd Asian Paints Ltd Sun Pharmaceuticals Ltd Max Financial Services Ltd	0.20 0.12 0.11 0.04 0.001 Balanced Fund 18.54 0.73 0.73 0.73 0.73 0.70 0.65 0.64 0.63 0.62 0.62 0.62 0.62 0.61 0.58 0.58
Krsnaa Diagnostics Ltd Wipro Ltd Gujarat Gas Ltd Bharti Airtel Limited Partly Paid Up 6% Zee Entertainment Enterprises Ltd Pref Shares Equity Others Somany Ceramics Ltd J B Chemicals & Pharmaceuticals Ltd Supreme Industries Ltd Indraprastha Gas Ltd Dalmia Bharat Limited Dixon Technologies India Ltd Interglobe Aviation Ltd Titan Industries Ltd Brigade Enterprises Ltd Asian Paints Ltd Sun Pharmaceuticals Ltd Max Financial Services Ltd Max Financial Services Ltd	0.20 0.12 0.11 0.04 0.001 Balanced Fund 18.54 0.73 0.73 0.73 0.73 0.73 0.73 0.73 0.73
Krsnaa Diagnostics Ltd Wipro Ltd Gujarat Gas Ltd Bharti Airtel Limited Partly Paid Up 5% Zee Entertainment Enterprises Ltd Pref Shares Equity Others Somany Ceramics Ltd B Chemicals & Pharmaceuticals Ltd Supreme Industries Ltd Indraprastha Gas Ltd Dalmia Bharat Limited Dixon Technologies India Ltd Interglobe Aviation Ltd Titran Industries Ltd Brigade Enterprises Ltd Asian Paints Ltd Sun Pharmaceuticals Ltd Max Financial Services Ltd United Spirist Ltd Alkem Laboratories Ltd	0.20 0.12 0.11 0.04 0.001 Balanced Fund 18.54 0.73 0.73 0.73 0.73 0.70 0.65 0.64 0.63 0.62 0.62 0.62 0.62 0.61 0.58 0.58
Krsnaa Diagnostics Ltd Wipro Ltd Gujarat Gas Ltd Bharti Airtel Limited Partly Paid Up 6% Zee Entertainment Enterprises Ltd Pref Shares Equity Others Somany Ceramics Ltd J B Chemicals & Pharmaceuticals Ltd Supreme Industries Ltd Indraprastha Gas Ltd Dalmia Bharat Limited Dixon Technologies India Ltd Interglobe Aviation Ltd Titan Industries Ltd Brigade Enterprises Ltd Asian Paints Ltd Sun Pharmaceuticals Ltd Max Financial Services Ltd United Spirits Ltd Alkem Laboratories Ltd Shree Cement Ltd Emamil Ltd	0.20 0.12 0.11 0.04 0.001 Balanced Fund 18.54 0.73 0.73 0.73 0.73 0.73 0.73 0.73 0.73
Krsnaa Diagnostics Ltd Wipro Ltd Gujarat Gas Ltd Bharti Airtel Limited Partly Paid Up 6% Zee Entertainment Enterprises Ltd Pref Shares Equity Others Somany Ceramics Ltd JB Chemicals & Pharmaceuticals Ltd Supreme Industries Ltd Indraprastha Gas Ltd Dalmia Bharat Limited Dixon Technologies India Ltd Interglobe Aviation Ltd Titan Industries Ltd Brigade Enterprises Ltd Asian Paints Ltd Sun Pharmaceuticals Ltd Max Financial Services Ltd Max Financial Services Ltd Max Financial Services Ltd Shree Cement Ltd Emami Ltd The Ramco Cements Ltd	0.20 0.12 0.11 0.04 0.001 Balanced Fund 18.54 0.73 0.73 0.73 0.73 0.65 0.64 0.63 0.62 0.62 0.61 0.58 0.58 0.58 0.58 0.58 0.57 0.57 0.57 0.55 0.49
Krsnaa Diagnostics Ltd Wipro Ltd Gujarat Gas Ltd Bharti Airtel Limited Partly Paid Up 5% Zee Entertainment Enterprises Ltd Pref Shares Equity Dthers Somany Ceramics Ltd B Chemicals & Pharmaceuticals Ltd Supreme Industries Ltd ndraprastha Gas Ltd Dalmia Bharat Limited Dixon Technologies India Ltd Interglobe Aviation Ltd Titan Industries Ltd Brigade Enterprises Ltd Asian Paints Ltd Sun Pharmaceuticals Ltd Max Financial Services Ltd United Spirits Ltd Alkem Laboratories Ltd Shree Cement Ltd Emami Ltd The Ramco Cements Ltd Ashok Leyland Ltd	0.20 0.12 0.11 0.04 0.001 Balanced Fund 18.54 0.73 0.73 0.73 0.73 0.73 0.65 0.64 0.65 0.64 0.62 0.62 0.62 0.62 0.62 0.62 0.62 0.62
Krsna Diagnostics Ltd Wipro Ltd Gujarat Gas Ltd Bharti Airtel Limited Partly Paid Up 5% Zee Entertainment Enterprises Ltd Pref Shares Equity Others Somany Ceramics Ltd I B Chemicals & Pharmaceuticals Ltd Supreme Industries Ltd Indraprastha Gas Ltd Dalmia Bharat Limited Dixon Technologies India Ltd Interglobe Aviation Ltd Titan Industries Ltd Brigade Enterprises Ltd Asian Paints Ltd Sun Pharmaceuticals Ltd Sun Pharmaceuticals Ltd Max Financial Services Ltd United Spirits Ltd Alkem Laboratories Ltd Shree Cement Ltd The Ramco Cements Ltd Ashok Leyland Ltd P I Industries Ltd	0.20 0.12 0.11 0.04 0.001 Balanced Fund 18.54 0.73 0.73 0.73 0.73 0.65 0.64 0.63 0.62 0.62 0.61 0.58 0.58 0.58 0.58 0.58 0.57 0.57 0.57 0.55 0.49
Krsnaa Diagnostics Ltd Wipro Ltd Gujarat Gas Ltd Bharti Airtel Limited Partly Paid Up 5% Zee Entertainment Enterprises Ltd Pref Shares Equity Dthers Somany Ceramics Ltd B Chemicals & Pharmaceuticals Ltd Supreme Industries Ltd ndraprastha Gas Ltd Dalmia Bharat Limited Dixon Technologies India Ltd Interglobe Aviation Ltd Titan Industries Ltd Brigade Enterprises Ltd Asian Paints Ltd Sun Paints Ltd Sun Parmaceuticals Ltd Max Financial Services Ltd United Spirits Ltd Alkem Laboratories Ltd Shree Cement Ltd Emami Ltd Enami Ltd P I Industries Ltd Godrej Consumer Products Limited Bata India Ltd	0.20 0.12 0.11 0.04 0.001 Balanced Fund 18.54 0.73 0.73 0.73 0.73 0.73 0.65 0.64 0.63 0.62 0.62 0.62 0.61 0.58 0.58 0.58 0.58 0.57 0.57 0.57 0.55 0.53 0.49 0.48 0.44
Krsna Diagnostics Ltd Wipro Ltd Gujarat Gas Ltd Bharti Airtle Limited Partly Paid Up 5% Zee Entertainment Enterprises Ltd Pref Shares Equity Others Somany Ceramics Ltd B Chemicals & Pharmaceuticals Ltd Supreme Industries Ltd Indraprastha Gas Ltd Dalmia Bharat Limited Dixon Technologies India Ltd Interglobe Aviation Ltd Titan Industries Ltd Brigade Enterprises Ltd Asian Paints Ltd Sun Pharmaceuticals Ltd Max Financial Services Ltd United Spirits Ltd Alkem Laboratories Ltd Alkem Laboratories Ltd Shree Cement Ltd The Ramco Cements Ltd Saford Consumer Products Limited Bata India Ltd Divited Breweries LTD	0.20 0.12 0.11 0.04 0.001 Balanced Fund 18.54 0.73 0.73 0.73 0.73 0.73 0.65 0.64 0.63 0.62 0.62 0.62 0.61 0.58 0.58 0.58 0.58 0.57 0.57 0.57 0.57 0.57 0.57 0.57 0.53 0.44 0.43
Krsnaa Diagnostics Ltd Wipro Ltd Gujarat Gas Ltd Bharti Airtel Limited Partly Paid Up 6% Zee Entertainment Enterprises Ltd Pref Shares Equity Others Somany Ceramics Ltd JB Chemicals & Pharmaceuticals Ltd Supreme Industries Ltd Indraprastha Gas Ltd Dalmia Bharat Limited Dixon Technologies India Ltd Interglobe Aviation Ltd Titan Industries Ltd Brigade Enterprises Itd Asian Paints Ltd Sun Pharmaceuticals Ltd Max Financial Services Ltd United Spirits Ltd Max Financial Services Ltd Max Financial Services Ltd Max Financial Services Ltd Shree Cement Ltd Emami Ltd The Ramco Cements Ltd Ashok Leyland Ltd P I Industries Ltd Bata India Ltd United Breweries LTD Aavas Financiers Ltd	0.20 0.12 0.11 0.04 0.001 Balanced Fund 18.54 0.73 0.73 0.73 0.73 0.65 0.64 0.63 0.62 0.62 0.61 0.58 0.58 0.58 0.58 0.58 0.57 0.57 0.57 0.57 0.57 0.57 0.53 0.49 0.48 0.43
Krsna Diagnostics Ltd Wipro Ltd Gujarat Gas Ltd Bharti Airtel Limited Partly Paid Up 5% Zee Entertainment Enterprises Ltd Pref Shares Equity Others Somany Ceramics Ltd B Chemicals & Pharmaceuticals Ltd Supreme Industries Ltd I B Chemicals & Pharmaceuticals Ltd Supreme Industries Ltd Dalmia Bharat Limited Dixon Technologies India Ltd Interglobe Aviation Ltd Titan Industries Ltd Brigade Enterprises Ltd Asian Paints Ltd Sun Pharmaceuticals Ltd Max Financial Services Ltd United Spirits Ltd Alkem Laboratories Ltd Akhok Leyland Ltd The Ramco Cements Ltd Ashok Leyland Ltd P I Industries Ltd Godrej Consumer Products Limited Bata India Ltd United Breweries ITD Aavas Financiers Ltd Greenpanel Industries Limited	0.20 0.12 0.11 0.04 0.001 Balanced Fund 18.54 0.73 0.73 0.73 0.73 0.70 0.65 0.64 0.63 0.62 0.62 0.62 0.62 0.62 0.62 0.58 0.58 0.58 0.58 0.58 0.57 0.57 0.57 0.57 0.55 0.53 0.49 0.48 0.47 0.43 0.42
Krsnaa Diagnostics Ltd Wipro Ltd Gujarat Gas Ltd Bharti Airtel Limited Partly Paid Up 5% Zee Entertainment Enterprises Ltd Pref Shares Equity Others Somany Ceramics Ltd B Chemicals & Pharmaceuticals Ltd Supreme Industries Ltd Indraprastha Gas Ltd Dalmia Bharat Limited Dixon Technologies India Ltd Interglobe Aviation Ltd Titan Industries Ltd Srigade Enterprises Ltd Asian Paints Ltd Sun Pharmaceuticals Ltd Max Financial Services Ltd Max Financial Services Ltd Shree Cement Ltd Emami Ltd The Ramco Cements Ltd Asian Part Ltd Solder Consumer Products Limited Bata India Ltd United Breweries LTD Aavas Financiers Ltd Greenpanel Industries Limited Tea Step Ltd	0.20 0.12 0.11 0.04 0.001 Balanced Fund 18.54 0.73 0.73 0.73 0.73 0.65 0.64 0.63 0.62 0.62 0.62 0.62 0.62 0.62 0.58 0.58 0.58 0.57 0.57 0.57 0.57 0.57 0.57 0.57 0.57
Krsnaa Diagnostics Ltd Wipro Ltd Gujarat Gas Ltd Bharti Airtel Limited Partly Paid Up 6% Zee Entertainment Enterprises Ltd Pref Shares Equity Others Somany Ceramics Ltd IB Chemicals & Pharmaceuticals Ltd Supreme Industries Ltd Indraprastha Gas Ltd Dalmia Bharat Limited Dixon Technologies India Ltd Interglobe Aviation Ltd Titan Industries Ltd Brigade Enterprises Ltd Sun Pharmaceuticals Ltd Max Financial Services Ltd United Spirits Ltd Alkem Laboratories Ltd Shree Cement Ltd Emani Ltd The Ramco Cements Ltd Ashok Leyland Ltd P I Industries Ltd Godrej Consumer Products Limited Bata India Ltd United Breweries LTD Aavas Financiers Ltd Greenpanel Industries Limited Tata Steel Ltd V I P Industries Ltd	0.20 0.12 0.11 0.04 0.001 Balanced Fund 18.54 0.73 0.73 0.73 0.70 0.65 0.64 0.62 0.62 0.62 0.62 0.62 0.62 0.62 0.58 0.58 0.58 0.58 0.57 0.57 0.56 0.53 0.49 0.48 0.44 0.43 0.42 0.41
Krsna Diagnostics Ltd Wipro Ltd Gujarat Gas Ltd Bharti Airtel Limited Partly Paid Up 6% Zee Entertainment Enterprises Ltd Pref Shares Equity Others Somany Ceramics Ltd B Chemicals & Pharmaceuticals Ltd Supreme Industries Ltd Indraprastha Gas Ltd Dalmia Bharat Limited Dixon Technologies India Ltd Interglobe Aviation Ltd Titan Industries Ltd Brigade Enterprises Ltd Asian Paints Ltd Sun Pharmaceuticals Ltd Max Financial Services Ltd Pharea Cement Ltd Emami Ltd The Ramco Cements Ltd Ashok Leyland Ltd PI Industries Ltd Godrej Consumer Products Limited Bata India Ltd United Breweries LTD Aavas Financiers Ltd Greenpanel Industries Limited Tata Steel Ltd VI P Industries Ltd AU Small Finance Bank Ltd Lusren & Toubro Infotech Ltd	0.20 0.12 0.11 0.04 0.001 Balanced Fund 18.54 0.73 0.73 0.73 0.73 0.65 0.64 0.63 0.62 0.61 0.58 0.58 0.58 0.58 0.58 0.57 0.57 0.57 0.57 0.56 0.53 0.49 0.49 0.43 0.43 0.43 0.43 0.43 0.41 0.37 0.32
Krsnaa Diagnostics Ltd Wipro Ltd Gujarat Gas Ltd Bharti Airtel Limited Partly Paid Up 6% Zee Entertainment Enterprises Ltd Pref Shares Equity Others Somany Ceramics Ltd IB Chemicals & Pharmaceuticals Ltd Supreme Industries Ltd Indraprastha Gas Ltd Dalmia Bharat Limited Dixon Technologies India Ltd Interglobe Aviation Ltd Titan Industries Ltd Brigade Enterprises Ltd Sun Pharmaceuticals Ltd Max Financial Services Ltd United Spirits Ltd Alkem Laboratories Ltd Shree Cement Ltd Emami Ltd The Ramco Cements Ltd Ashok Leyland Ltd P I Industries Ltd Godrej Consumer Products Limited Bata India Ltd United Breweries LTD Aavas Financiers Ltd Greenpanel Industries Limited Tata Steel Ltd VI P Industries Ltd AU Small Finance Bank Ltd Larsen & Toubro Infotech Ltd Bajaj Finance Ltd	0.20 0.12 0.11 0.04 0.001 Balanced Fund 18.54 0.73 0.73 0.73 0.70 0.65 0.64 0.63 0.62 0.62 0.62 0.62 0.62 0.62 0.62 0.58 0.58 0.58 0.58 0.58 0.57 0.57 0.56 0.55 0.55 0.55 0.55 0.49 0.48 0.44 0.43 0.42 0.44 0.43 0.42 0.41 0.37 0.32 0.32
Krsna Diagnostics Ltd Wipro Ltd Gujarat Gas Ltd Bharti Airtel Limited Partly Paid Up 6% Zee Entertainment Enterprises Ltd Pref Shares Equity Others Somany Ceramics Ltd J B Chemicals & Pharmaceuticals Ltd Supreme Industries Ltd Indraprastha Gas Ltd Dalmia Bharat Limited Dixon Technologies India Ltd Interglobe Aviation Ltd Titan Industries Ltd Brigade Enterprises Ltd Asian Paints Ltd Sun Pharmaceuticals Ltd Max Financial Services Ltd United Spirits Ltd Alkem Laboratories Ltd Akem Laboratories Ltd The Ramco Cements Ltd Songe Consumer Products Limited Bata India Ltd United Spirits Ltd Atd Godrej Consumer Products Limited Bata India Ltd United Breweries LTD Aavas Financiers Ltd Atd Max Finance Bank Ltd Larsen & Toubro Infotech Ltd Bajaj Finance Ltd Kajaria Ceramics Ltd	0.20 0.12 0.11 0.04 0.001 Balanced Fund 18.54 0.73 0.73 0.73 0.73 0.70 0.65 0.64 0.63 0.62 0.62 0.62 0.61 0.58 0.58 0.58 0.58 0.57 0.57 0.57 0.57 0.57 0.57 0.57 0.57
Krsnaa Diagnostics Ltd Wipro Ltd Gujarat Gas Ltd Bharti Airtel Limited Partly Paid Up 5% Zee Entertainment Enterprises Ltd Pref Shares Equity Others Somany Ceramics Ltd B Chemicals & Pharmaceuticals Ltd Supreme Industries Ltd Indraprastha Gas Ltd Dalmia Bharat Limited Dixon Technologies India Ltd Interglobe Aviation Ltd Titan Industries Ltd Srigade Enterprises Ltd Asian Paints Ltd Sun Pharmaceuticals Ltd Max Financial Services Ltd Max Financial Services Ltd Shree Cement Ltd Emami Ltd The Ramco Cements Ltd Asian Paints Ltd Godrej Consumer Products Limited Data Stel Ltd Junited Breweries LTD Aavas Financiers Ltd Greenpanel Industries Limited Tata Stel Ltd Y I P Industries Ltd AU Small Finance Bank Ltd Larsen & Toubro Infotech Ltd Bajaj Finance Ltd Gajaria Ceramics Ltd	0.20 0.12 0.11 0.04 0.001 Balanced Fund 18.54 0.73 0.73 0.73 0.73 0.65 0.64 0.63 0.62 0.61 0.58 0.58 0.58 0.58 0.58 0.57 0.57 0.57 0.57 0.56 0.53 0.49 0.49 0.43 0.43 0.43 0.43 0.43 0.43 0.43 0.41 0.37 0.32 0.32 0.30 0.29
Krsna Diagnostics Ltd Wipro Ltd Gujarat Gas Ltd Bharti Airtel Limited Partly Paid Up 6% Zee Entertainment Enterprises Ltd Pref Shares Equity Others Somany Ceramics Ltd J B Chemicals & Pharmaceuticals Ltd Supreme Industries Ltd Indraprastha Gas Ltd Dalmia Bharat Limited Dixon Technologies India Ltd Interglobe Aviation Ltd Tittan Industries Ltd Brigade Enterprises Ltd Asian Paints Ltd Sun Pharmaceuticals Ltd Max Financial Services Ltd United Spirits Ltd Alkem Laboratories Ltd Ashok Leyland Ltd The Ramco Cements Ltd Shree Cenent Ltd Emamil Ltd The Ramco Cements Ltd Godrej Consumer Products Limited Bata India Ltd United Spirits Ltd Godrej Consumer Products Limited Bata India Ltd United Breweries LTD Aavas Financiers Ltd Alvem Laboratories Ltd Alvem Laboratories Ltd Alvem Laboratories Ltd Ashok Leyland Ltd VI P Industries Ltd Alvem Laboratories Ltd Alvem Laboratories Ltd Alvem Laboratories Ltd Alvem Laboratories Ltd Ashok Leyland Ltd VI P Industries Ltd Alvem Industries Ltd Alvem Industries Ltd Alvem Laboratories Ltd	0.20 0.12 0.11 0.04 0.001 Balanced Fund 18.54 0.73 0.73 0.73 0.73 0.70 0.65 0.64 0.63 0.62 0.62 0.62 0.61 0.58 0.58 0.58 0.57 0.57 0.57 0.57 0.57 0.57 0.57 0.57
Krsnaa Diagnostics Ltd Wipro Ltd Gujarat Gas Ltd Bharti Airtel Limited Partly Paid Up 6% Zee Entertainment Enterprises Ltd Pref Shares Equity Others Somany Ceramics Ltd 18 Chemicals & Pharmaceuticals Ltd Supreme Industries Ltd Indraprastha Gas Ltd Dalmia Bharat Limited Dixon Technologies India Ltd Interglobe Aviation Ltd Titan Industries Ltd Brigade Enterprises Ltd Asian Paints Ltd Sun Pharmaceuticals Ltd Max Financial Services Ltd Max Financial Services Ltd Alkem Laboratories Ltd Shree Cement Ltd Emami Ltd The Ramco Cements Ltd Godrej Consumer Products Limited Bata India Ltd United Breweries LTD Aavas Financiers Ltd Greenpanel Industries Limited Tata Steel Ltd V I P Industries Ltd May Finance Std Greenpanel Industries Limited Tata Steel Ltd V I P Industries Ltd Greenpanel Industries Limited Tata Steel Ltd V I P Industries Ltd Greenpanel Industries Ltd Greenpanel Industries Ltd Greenpanel Industries Ltd Greenpanel Industries Ltd Greenply Industries Ltd Greenply Industries Ltd Greenply Industries Ltd Greenply Industries Ltd Greenply Industries Ltd Greenply Industries Ltd Shriram Transport Finance Co. Ltd	0.20 0.12 0.11 0.04 0.001 Balanced Fund 18.54 0.73 0.73 0.73 0.73 0.65 0.64 0.63 0.62 0.61 0.63 0.62 0.61 0.58 0.58 0.58 0.58 0.58 0.58 0.57 0.57 0.57 0.57 0.57 0.55 0.53 0.49 0.49 0.43 0.43 0.43 0.43 0.43 0.43 0.43 0.43
Krsna Diagnostics Ltd Wipro Ltd Gujarat Gas Ltd Bharti Airtel Limited Partly Paid Up 6% Zee Entertainment Enterprises Ltd Pref Shares Equity Others Somany Ceramics Ltd J B Chemicals & Pharmaceuticals Ltd Supreme Industries Ltd Indraprastha Gas Ltd Dalmia Bharat Limited Dixon Technologies India Ltd Interglobe Aviation Ltd Tittan Industries Ltd Brigade Enterprises Ltd Asian Paints Ltd Sun Pharmaceuticals Ltd Max Financial Services Ltd United Spirits Ltd Alkem Laboratories Ltd Alkem Laboratories Ltd The Ramco Cements Ltd Shree Cement Ltd Emami Ltd The Ramco Cements Ltd Godrej Consumer Products Limited Bata India Ltd United Spirits Ltd Alvem Laboratories Ltd Ashok Leyland Ltd P I Industries Ltd Godrej Consumer Products Limited Bata India Ltd United Breweries LTD Aavas Financiers Ltd Alvem Laboratories Ltd Alvem Laboratories Ltd Alvem Laboratories Ltd Godrej Consumer Droducts Limited Bata India Ltd United Breweries LTD Aavas Finance Bank Ltd Larsen & Toubro Infotech Ltd Bajaj Finance Ltd Kajaria Ceramics Ltd Container Corporation of India Ltd Container Corporation of India Ltd Shirare Transport Finance Co. Ltd Bharat Electonics Ltd	0.20 0.12 0.11 0.04 0.001 Balanced Fund 18.54 0.73 0.73 0.73 0.70 0.65 0.64 0.63 0.62 0.62 0.62 0.62 0.62 0.62 0.63 0.58 0.58 0.58 0.58 0.57 0.57 0.57 0.57 0.56 0.53 0.44 0.43 0.44 0.43 0.43 0.43 0.43 0.4
Krsnaa Diagnostics Ltd Wipro Ltd Gujarat Gas Ltd Bharti Airtel Limited Partly Paid Up 6% Zee Entertainment Enterprises Ltd Pref Shares Equity Others Somany Ceramics Ltd J B Chemicals & Pharmaceuticals Ltd Supreme Industries Ltd Indraprastha Gas Ltd Dalmia Bharat Limited Dixon Technologies India Ltd Interglobe Aviation Ltd Titan Industries Ltd Brigade Enterprises Ltd Asian Paints Ltd Sun Pharmaceuticals Ltd Max Financial Services Ltd United Spirits Ltd Alkem Laboratories Ltd Shree Cement Ltd Emami Ltd The Ramco Cements Ltd Ashok Leyland Ltd P I Industries Ltd Godrej Consumer Products Limited Bata India Ltd United Breveries LTD Aavas Financiers Ltd Greenpanel Industries Limited Tata Steel Ltd VI P Industries Ltd AU Small Finance Bank Ltd Larsen & Toubro Infotech Ltd Bajaj Finance Ltd AU Small Finance Std Greenply Industries Ltd Greenply Industries Ltd Container Corporation of India Ltd Shriam Transport Finance Co. Ltd Bharat Electronics Ltd Shriam Transport Finance Co. Ltd Bharat Electronics Ltd Cotaliner Corporation of India Ltd Shriam Transport Finance Co. Ltd Bharat Electronics Ltd	0.20 0.12 0.11 0.04 0.001 Balanced Fund 18.54 0.73 0.73 0.73 0.76 0.65 0.64 0.63 0.62 0.62 0.62 0.62 0.62 0.62 0.63 0.58 0.58 0.57 0.57 0.57 0.57 0.57 0.57 0.57 0.57
Krsna Diagnostics Ltd Wipro Ltd Gujarat Gas Ltd Bharti Airtel Limited Partly Paid Up 6% Zee Entertainment Enterprises Ltd Pref Shares Equity Others Somany Ceramics Ltd J B Chemicals & Pharmaceuticals Ltd Supreme Industries Ltd Indraprastha Gas Ltd Dalmia Bharat Limited Dixon Technologies India Ltd Interglobe Aviation Ltd Titan Industries Ltd Brigade Enterprises Ltd Asian Paints Ltd Sun Pharmaceuticals Ltd Max Financial Services Ltd United Spirits Ltd Akem Laboratories Ltd Ashok Leyland Ltd The Ramco Cements Ltd Ashok Leyland Ltd P I Industries Ltd Godrej Consumer Products Limited Bata India Ltd United Breweries Ltd Ashok Leyland Ltd Y I P Industries Ltd Godrej Consumer Products Limited Bata India Ltd United Breweries Ltd Ashok Leyland Ltd Y I P Industries Ltd Godrej Consumer Roducts Limited Bata India Ltd United Breweries Ltd Ausar Financiers Ltd Ausar Financiers Ltd Ausar Financiers Ltd Austand Ltd United Breweries Ltd Container Corporation of India Ltd Container Corporation of India Ltd Shiriam Transport Finance Co. Ltd Bharat Electronics Ltd Tech Mahindra Ltd	0.20 0.12 0.11 0.04 0.001 Balanced Fund 18.54 0.73 0.73 0.73 0.73 0.65 0.64 0.62 0.62 0.62 0.62 0.62 0.62 0.62 0.63 0.58 0.58 0.58 0.58 0.57 0.57 0.57 0.57 0.56 0.53 0.49 0.48 0.43 0.43 0.43 0.43 0.43 0.43 0.43 0.43
Krsna Diagnostics Ltd Wipro Ltd Gujarat Gas Ltd Bharti Airtel Limited Partly Paid Up 6% Zee Entertainment Enterprises Ltd Pref Shares Equity Others Somany Ceramics Ltd J B Chemicals & Pharmaceuticals Ltd Supreme Industries Ltd Indraprastha Gas Ltd Dalmia Bharat Limited Dixon Technologies India Ltd Interglobe Aviation Ltd Titan Industries Ltd Brigade Enterprises Ltd Asian Paints Ltd Sun Pharmaceuticals Ltd Max Financial Services Ltd United Spirits Ltd Alkem Laboratories Ltd The Ramco Cements Ltd Shree Cement Ltd The Ramco Cements Ltd Godrej Consumer Products Limited Bata India Ltd United Spirits Ltd Alvem Laboratories Ltd Asisok Leyland Ltd P I Industries Ltd Godrej Consumer Products Limited Bata India Ltd United Breweries LTD Aavas Financiers Ltd Alvem Laboratories Ltd Alvem Laboratories Ltd Godrej Consumer Roducts Limited Bata India Ltd United Breweries LTD Aavas Financiers Ltd Godrej Consumer Ltd Kajaria Ceramics Ltd Container Corporation of India Ltd Container Corporation of In	0.20 0.12 0.11 0.04 0.001 Balanced Fund 18.54 0.73 0.73 0.73 0.73 0.65 0.64 0.63 0.62 0.62 0.62 0.61 0.58 0.58 0.58 0.58 0.57 0.57 0.57 0.57 0.57 0.57 0.57 0.57
Krsna Diagnostics Ltd Wipro Ltd Gujarat Gas Ltd Bharti Airtel Limited Partly Paid Up 6% Zee Entertainment Enterprises Ltd Pref Shares Equity Others Somany Ceramics Ltd 18 Chemicals & Pharmaceuticals Ltd Supreme Industries Ltd Indraprastha Gas Ltd Dalmia Bharat Limited Dixon Technologies India Ltd Interglobe Aviation Ltd Titan Industries Ltd Brigade Enterprises Ltd Asian Paints Ltd Sun Pharmaceuticals Ltd Max Financial Services Ltd United Spirits Ltd Alkem Laboratories Ltd Shree Cement Ltd Emami Ltd The Ramco Cements Ltd Aston Consumer Products Limited Bata India Ltd United Breweries LTD Aavas Financies Ltd Godrej Consumer Products Limited Bata India Ltd United Breweries LtD Avas Financies Ltd Aus Sinanciers Ltd Greenpanel Industries Limited Baja Finance Ltd Kajaria Ceramics Ltd Alu Small Finance Bank Ltd Larsen & Toubro Infotech Ltd Bajaj Finance Ltd Greenply Industries Ltd Greenply Industries Ltd Arage Industries Ltd Greenply Industries Ltd Container Corporation of India Ltd Shriram Transport Finance Co. Ltd Bharat Electronics Ltd Frech Mahindra Ltd HCL Technologies Ltd Krsnaa Diagnostics Ltd Motherson Sumi Systems Ltd	0.20 0.12 0.11 0.04 0.001 Balanced Fund 18.54 0.73 0.73 0.73 0.73 0.65 0.64 0.62 0.62 0.62 0.62 0.62 0.62 0.62 0.63 0.58 0.58 0.58 0.58 0.57 0.57 0.57 0.57 0.56 0.53 0.49 0.48 0.43 0.43 0.43 0.43 0.43 0.43 0.43 0.43
Krsna Diagnostics Ltd Wipro Ltd Gujarat Gas Ltd Bharti Airtel Limited Partly Paid Up 6% Zee Entertainment Enterprises Ltd Pref Shares Equity Others Somany Ceramics Ltd I & Chemicals & Pharmaceuticals Ltd Supreme Industries Ltd I & Chemicals & Pharmaceuticals Ltd Supreme Industries Ltd I and a parast Limited Dixon Technologies India Ltd Interglobe Aviation Ltd Titan Industries Ltd Brigade Enterprises Ltd Asian Paints Ltd Sun Pharmaceuticals Ltd Max Financial Services Ltd United Spirits Ltd Akkem Laboratories Ltd Godrej Consumer Products Limited Bata India Ltd United Breweries LTD Aavas Financies Ltd Au Small Finance Bank Ltd Au Small Finance Bank Ltd Au Small Finance Itd Kajaria Ceramics Ltd Container Corporation of India Ltd Shiram Transport Finance Co. Ltd Bharat Electronics Ltd Krsnaa Diagnostics Ltd Motherson Sumi Systems Ltd Ami Organics Limited	0.20 0.12 0.11 0.04 0.001 Balanced Fund 18.54 0.73 0.73 0.73 0.73 0.65 0.64 0.63 0.62 0.62 0.62 0.61 0.58 0.58 0.58 0.58 0.58 0.57 0.56 0.57 0.56 0.53 0.49 0.49 0.49 0.44 0.43 0.43 0.42 0.43 0.42 0.41 0.41 0.37 0.32 0.32 0.32 0.32 0.32 0.32 0.32 0.29 0.27 0.27 0.23 0.22
Krsna Diagnostics Ltd Wipro Ltd Gujarat Gas Ltd Bharti Airtel Limited Partly Paid Up 6% Zee Entertainment Enterprises Ltd Pref Shares Equity Others Somany Ceramics Ltd 18 Chemicals & Pharmaceuticals Ltd Supreme Industries Ltd Indraprastha Gas Ltd Dalmia Bharat Limited Dixon Technologies India Ltd Interglobe Aviation Ltd Titan Industries Ltd Brigade Enterprises Ltd Asian Paints Ltd Sun Pharmaceuticals Ltd Max Financial Services Ltd United Spirits Ltd Alkem Laboratories Ltd Shree Cement Ltd Emami Ltd The Ramco Cements Ltd Godrej Consumer Products Limited Bata India Ltd United Breweries LtD Avas Financiers Ltd Greenpanel Industries Limited Tata Steel Ltd VI P Industries Ltd Al Small Finance Bank Ltd Larsen & Toubro Infotech Ltd Bajaj Finance Ltd Greenpy Industries Ltd Algaria Ceramics Ltd Algaria Ceramics Ltd Finance Contents Ltd Algaria Ceramics Ltd Greenpanel Industries Limited Bata India Ltd United Broweries Ltd Algaria Ceramics Ltd Greenpate Ltd Container Corporation of India Ltd Container Corporation of India Ltd HCL Technologies Ltd Krsnaa Diagnostics Ltd Motherson Sumi Systems Ltd Ami Organics Litd Power Ltd Angel Broking Ltd	0.20 0.12 0.11 0.04 0.001 Balanced Fund 18.54 0.73 0.73 0.73 0.73 0.65 0.65 0.62 0.61 0.58 0.58 0.58 0.58 0.58 0.57 0.57 0.57 0.56 0.53 0.49 0.49 0.49 0.43 0.43 0.43 0.43 0.42 0.43 0.42 0.43 0.42 0.43 0.42 0.43 0.42 0.43 0.42 0.42 0.43 0.42 0.41 0.43 0.42 0.41 0.42 0.41 0.42 0.42 0.41 0.42 0.42 0.42 0.42 0.42 0.42 0.42 0.42
Krsna Diagnostics Ltd Wipro Ltd Gujarat Gas Ltd Bharti Airtel Limited Partly Paid Up 6% Zee Entertainment Enterprises Ltd Pref Shares Equity Others Somany Ceramics Ltd J B Chemicals & Pharmaceuticals Ltd Supreme Industries Ltd Indraprastha Gas Ltd Dalmia Bharat Limited Dixon Technologies India Ltd Interglobe Aviation Ltd Tittan Industries Ltd Brigade Enterprises Ltd Asian Paints Ltd Sun Pharmaceuticals Ltd Max Financial Services Ltd United Spirits Ltd Alkem Laboratories Ltd Ashok Leyland Ltd The Ramco Cements Ltd Shree Cement Ltd Enamil Ltd United Spirits Ltd Godrej Consumer Products Limited Bata India Ltd United Spirits Ltd Akok Leyland Ltd Y I P Industries Ltd Alusen Eld Godrej Consumer Products Limited Bata India Ltd United Breweries LTD Aavas Financiers Ltd Alusen II Finance Bank Ltd Larsen & Toubro Infotech Ltd Bajaj Finance Ltd Kajaria Ceramics Ltd Container Corporation of India Ltd Shriram Transport Finance Co. Ltd Bharat Electronics Ltd Motherson Sumi Systems Ltd Ario Oganics Lind Motherson Sumi Systems Ltd Anio Oganics Lind Anio Oganics Lind Marel Broking Ltd Vijaya Diagnostic Centre Ltd	0.20 0.12 0.11 0.04 0.001 Balanced Fund 18.54 0.73 0.73 0.70 0.65 0.64 0.63 0.62 0.62 0.62 0.62 0.62 0.63 0.58 0.58 0.58 0.58 0.57 0.57 0.57 0.56 0.53 0.49 0.49 0.49 0.43 0.43 0.43 0.43 0.43 0.43 0.43 0.43
Krsna Diagnostics Ltd Wipro Ltd Gujarat Gas Ltd Bharti Airtel Limited Partly Paid Up 6% Zee Entertainment Enterprises Ltd Pref Shares Equity Others Somany Ceramics Ltd J B Chemicals & Pharmaceuticals Ltd J B Chemicals & Pharmaceuticals Ltd J B Chemicals & Pharmaceuticals Ltd J B Chemicals & Stat Dalmia Bharat Limited Dixon Technologies India Ltd Interglobe Aviation Ltd Titan Industries Ltd Brigade Enterprises Ltd Asian Paints Ltd Sun Pharmaceuticals Ltd Max Financial Services Ltd United Spirits Ltd Alkem Laboratories Ltd Shree Cement Ltd Emami Ltd The Ramco Cements Ltd Ashok Leyland Ltd P I Industries Ltd Godrej Consumer Products Limited Bata India Ltd United Breweries LtD Aavas Financiers Ltd Greenpanel Industries Limited Tata Steel Ltd V I P Industries Ltd A J Small Enance Bank Ltd Larsen & Toubro Infotech Ltd Bajaj Finance Ltd Shriam Transport Finance Co. Ltd Bharat Electronics Ltd Shriam Transport Finance Co. Ltd Bharat Electronics Ltd And Ltd HCL Technologies Ltd Motherson Sumi Systems Ltd And Shriag Ltd Witherson Sumi Systems Ltd Angel Broking Ltd Vijaya Diagnostic Centre Ltd Indiamat Intermesh Ltd	0.20 0.12 0.11 0.04 0.001 Balanced Fund 18.54 0.73 0.73 0.73 0.73 0.65 0.64 0.63 0.62 0.62 0.62 0.62 0.62 0.62 0.58 0.58 0.58 0.57 0.57 0.57 0.57 0.57 0.57 0.57 0.57
Krsna Diagnostics Ltd Wipro Ltd Gujarat Gas Ltd Bharti Airtel Limited Partly Paid Up 6% Zee Entertainment Enterprises Ltd Pref Shares Equity Others Somany Ceramics Ltd J B Chemicals & Pharmaceuticals Ltd Supreme Industries Ltd Indraprastha Gas Ltd Dalmia Bharat Limited Dixon Technologies India Ltd Interglobe Aviation Ltd Titan Industries Ltd Brigade Enterprises Ltd Asian Paints Ltd Sun Pharmaceuticals Ltd Max Financial Services Ltd United Spirits Ltd Akem Laboratories Ltd Ashok Leyland Ltd The Ramco Cements Ltd Ashok Leyland Ltd P I Industries Ltd Godrej Consumer Products Limited Bata India Ltd United Breweries ID Aavas Financiers Ltd Ashok Leyland Ltd VI P Industries Ltd Godrej Consumer Products Limited Bata India Ltd United Breweries Ltd Ashok Leyland Ltd Contaires Ltd Godrej Consumer Roducts Limited Bata India Ltd United Breweries Ltd Austang Ltd Container Corporation of India Ltd Container Corporation of India Ltd Container Corporation of India Ltd Shiriam Transport Finance Co. Ltd Bharat Electronics Ltd Mata Electronics Ltd Container Corporation of India Ltd Container Corporation of India Ltd Shiriam Transport Finance Co. Ltd Bharat Electronics Ltd Mata Steel and Power Ltd Ani Organics Limited Jindal Steel and Power Ltd Angel Broking Ltd Vijaya Diagnostic Centre Ltd Diada Steel Arthy Paid Up	0.20 0.12 0.11 0.04 0.001 Balanced Fund 18.54 0.73 0.73 0.73 0.73 0.65 0.65 0.62 0.61 0.62 0.61 0.58 0.58 0.58 0.58 0.58 0.58 0.58 0.57 0.57 0.57 0.56 0.53 0.44 0.43 0.44 0.43 0.43 0.44 0.43 0.43
Krsnaa Diagnostics Ltd Wipro Ltd Sujarat Gas Ltd Sharti Airtel Limited Partly Paid Up 5% Zee Entertainment Enterprises Ltd Pref Shares Equity Others Somany Ceramics Ltd B Chemicals & Pharmaceuticals Ltd Supreme Industries Ltd ndraprastha Gas Ltd Dalmia Bharat Limited Dixon Technologies India Ltd nterglobe Aviation Ltd Titan Industries Ltd Asian Paints Ltd Sun Pharmaceuticals Ltd Max Financial Services Ltd Jinited Spirits Ltd Max Financial Services Ltd Max Financial Services Ltd Shree Cement Ltd The Ramco Cements Ltd Sodrej Consumer Products Limited Godrej Consumer Products Limited Sata India Ltd Jinited Spirits Ltd Avas Financiers Ltd Sata India Ltd Jinited Services Ltd Sata Stell Ltd V I P Industries Ltd Godrej Consumer Products Limited Sata India Ltd Jinited Serveriss Ltd Avas Finance Bank Ltd Au Small Finance Bank Ltd Sape Industries Ltd Sharat Electronics Ltd Sharat Electronics Ltd Sharat Electronics Ltd Sharat Electronics Ltd Motherson Sumi Systems Ltd Motherson Sumi Systems Ltd Arnej Diagnostics Ltd Motherson Sumi Systems Ltd Arnej Proking Ltd Migaya Diagnostic Centre Ltd nical Steel and Power Ltd Angel Broking Ltd <i>Mijaya Diagnostics</i> Centre Ltd ndiamart Intermesh Ltd	0.20 0.12 0.11 0.04 0.001 Balanced Fund 18.54 0.73 0.73 0.73 0.73 0.65 0.64 0.63 0.62 0.62 0.62 0.62 0.62 0.62 0.58 0.58 0.58 0.57 0.57 0.57 0.57 0.57 0.57 0.57 0.57

Equity	Frontline Equity Fund
Others	33.10
Bharti Airtel Ltd	1.27
Somany Ceramics Ltd	1.20
Dalmia Bharat Limited	1.08
Titan Industries Ltd	1.06
Dixon Technologies India Ltd	1.05
Brigade Enterprises Ltd	1.03
Sun Pharmaceuticals Ltd	1.02
Indraprastha Gas Ltd	1.02
J B Chemicals & Pharmaceuticals Ltd	0.98
Shree Cement Ltd	0.96
Aavas Financiers Ltd	0.94
United Spirits Ltd	0.94
Asian Paints Ltd	0.93
Alkem Laboratories Ltd	0.92
Interglobe Aviation Ltd	0.91
Supreme Industries Ltd	0.90
Max Financial Services Ltd	0.89
Emami Ltd	0.84
Ashok Levland Ltd	0.84
Tata Steel Ltd	0.82
The Ramco Cements Ltd	0.78
P I Industries I td	0.77
Bata India I td	0.76
United Breweries LTD	0.74
V I P Industries I td	0.73
Godrej Consumer Products Limited	0.72
AU Small Finance Bank Ltd	0.72
Larsen & Toubro Infotech Ltd	0.71
Greenpanel Industries Limited	0.68
HCL Technologies Ltd	0.67
Page Industries Ltd	0.65
Ami Organics Limited	0.60
Kajaria Ceramics Ltd	0.52
Container Corporation of India Ltd	0.46
Shriram Transport Finance Co. Ltd	0.46
Bharat Electronics Ltd	0.44
SBI Life Insurance Company Ltd	0.43
Greenply Industries Ltd	0.41
Krsnaa Diagnostics Ltd	0.38
Motherson Sumi Systems Ltd	0.37
IndusInd Bank Ltd	0.34
Vijava Diagnostic Centre Ltd	0.30
Jindal Steel and Power Ltd	0.26
Tech Mahindra Ltd	0.24
Angel Broking Ltd	0.21
Indiamart Intermesh Ltd	0.09
Bharti Airtel Limited Partly Paid Up	0.02
Info Edge (India) Limited	0.01
6% Zee Entertainment Enterprises Ltd Pref Share	
Equity H	Cotak Opportunities Fund

Equity	Rotak opportainties rand
Others	37.34
Hindalco Industries Ltd	1.47
ICICI Prudential Bank ETF Nifty Bank Index	1.38
United Spirits Ltd	1.33
P I Industries Ltd	1.25
Tata Steel Ltd	1.24
Asian Paints Ltd	1.24
SBI Life Insurance Company Ltd	1.22
Supreme Industries Ltd	1.06
Bharat Electronics Ltd	1.01
Brigade Enterprises Ltd	1.01
Bharat Petroleum Corporation Ltd	0.99
ICICI Prudential IT ETF	0.99
Motherson Sumi Systems Ltd	0.99
Indraprastha Gas Ltd	0.98
J B Chemicals & Pharmaceuticals Ltd	0.95
Godrej Consumer Products Limited	0.94
Emami Ltd	0.92
Max Financial Services Ltd	0.91
JK Cement Limited	0.89
Titan Industries Ltd	0.88
Alkem Laboratories Ltd	0.87
Mphasis Ltd	0.85
AU Small Finance Bank Ltd	0.84
Shree Cement Ltd	0.77
United Breweries LTD	0.74
P N C Infratech Ltd	0.73
Jubilant Foodworks Ltd	0.72
Kajaria Ceramics Ltd	0.68
Cummins India Ltd	0.68
Century Plyboards India Ltd	0.67
Aavas Financiers Ltd	0.65
Persistent Systems Limited	0.64
Voltas Ltd	0.60
V I P Industries Ltd	0.59
Balkrishna Industries Ltd	0.58
Interglobe Aviation Ltd	0.58
Indiamart Intermesh Ltd	0.56
Dixon Technologies India Ltd	0.50
Ashok Leyland Ltd	0.50
Jindal Steel and Power Ltd	0.30
	0.44
Shriram Transport Finance Co. Ltd	
Angel Broking Ltd	0.40
Solara Active Pharma Sciences Limited	0.34
Tech Mahindra Ltd	0.32
Sheela Foam Limited	0.31
Crompton Greaves Consumer Electricals Limit	
Krsnaa Diagnostics Ltd	0.19
Wipro Ltd	0.12
Gujarat Gas Ltd	0.11
Bharti Airtel Limited Partly Paid Up	0.04
6% Zee Entertainment Enterprises Ltd Pref Sh	ares 0.01

ANNEXURE



🖫 Market Outlook 🖺 Fund Performance 🔓 Contents 🗳 Individual Funds 🗳 Group Funds 🚮 🔇 🔪 🔀

The Break-up of Others is as given below

, Equity K	otak Aggressive Growth Fund
Others	28.01
Bharti Airtel Ltd	1.68
Titan Industries Ltd	1.66
Sun Pharmaceuticals Ltd	1.61
Shree Cement Ltd	1.53
Bajaj Finance Ltd	1.39
Alkem Laboratories Ltd	1.18
Interglobe Aviation Ltd	1.07
Supreme Industries Ltd	1.05
Dalmia Bharat Limited	1.02
Ashok Leyland Ltd	0.99
Tata Steel Ltd	0.98
Max Financial Services Ltd	0.93
United Breweries LTD	0.93
Godrej Consumer Products Limited	0.92
Indraprastha Gas Ltd	0.91
Page Industries Ltd	0.88
Emami Ltd	0.85
P I Industries Ltd	0.81
The Ramco Cements Ltd	0.76
AU Small Finance Bank Ltd	0.72
Bata India Ltd	0.66
Container Corporation of India Ltd	0.60
HCL Technologies Ltd	0.60
Larsen & Toubro Infotech Ltd	0.54
Jindal Steel and Power Ltd	0.53
Shriram Transport Finance Co. Ltd	0.53
SBI Life Insurance Company Ltd	0.42
Bharat Electronics Ltd	0.41
Bharat Petroleum Corporation Ltd	0.40
IndusInd Bank Ltd	0.40
Tech Mahindra Ltd	0.37
Motherson Sumi Systems Ltd	0.34
TATA CONSUMER PRODUCTS LIMITED	0.31
Bharti Airtel Limited Partly Paid Up	0.03
6% Zee Entertainment Enterprises Ltd Pref	Shares 0.01

Equity	Kotak Dynamic Growth Fund
Others	24.36
Bharti Airtel Ltd	1.03
Somany Ceramics Ltd	1.02
Brigade Enterprises Ltd	0.93
Indraprastha Gas Ltd	0.87
Dalmia Bharat Limited	0.86
Titan Industries Ltd	0.86
J B Chemicals & Pharmaceuticals Ltd	0.83
Dixon Technologies India Ltd	0.83
Sun Pharmaceuticals Ltd	0.80
Asian Paints Ltd	0.77
United Spirits Ltd	0.76
Interglobe Aviation Ltd	0.76
Shree Cement Ltd	0.75
Alkem Laboratories Ltd	0.75
Supreme Industries Ltd	0.74
Aavas Financiers Ltd	0.65
Max Financial Services Ltd	0.65
The Ramco Cements Ltd	0.65
Tata Steel I td	0.65
P Industries td	0.63
Emami I td	0.61
United Breweries ITD	0.58
Larsen & Toubro Infotech Ltd	0.57
Page Industries Ltd	0.56
Greenpanel Industries Limited	0.55
AU Small Finance Bank Ltd	0.55
V I P Industries Ltd	0.55
HCL Technologies Ltd	0.54
Kajaria Ceramics Ltd	0.32
Bata India Ltd	0.40
Godrej Consumer Products Limited	0.39
Container Corporation of India Ltd	0.39
Greenply Industries Ltd	0.37
	0.30
Krsnaa Diagnostics Ltd	0.30
Motherson Sumi Systems Ltd	
SBI Life Insurance Company Ltd	0.26
Shriram Transport Finance Co. Ltd	0.25
Tech Mahindra Ltd	0.19
Ashok Leyland Ltd	0.18
Angel Broking Ltd	0.17
Bharat Electronics Ltd	0.16
Ami Organics Limited	0.16
Indiamart Intermesh Ltd	0.09
Vijaya Diagnostic Centre Ltd	0.08
Bharti Airtel Limited Partly Paid Up	0.02
6% Zee Entertainment Enterprises Ltd Pref	Shares 0.01

Equity	Guarantee Fund
Others	16.06
Nestle (India) Ltd	0.83
Power Grid Corporation of India Ltd	0.83
HCL Technologies Ltd	0.82
Tata Steel Ltd	0.82
J S W Steel Ltd	0.81
Divis Laboratories Ltd	0.76
Dr Reddys Laboratories Ltd	0.75
Titan Industries Ltd	0.73
Adani Ports and Special Economic Zone Ltd	0.69
Oil & Natural Gas Corporation Ltd	0.67
Cipla Ltd	0.64
Grasim Industries Ltd	0.60
Britannia Industries Ltd	0.59
Wipro Ltd	0.56
Bajaj Finserv Ltd	0.54
Bajaj Auto Ltd	0.53
Tech Mahindra Ltd	0.51
Eicher Motors Ltd	0.49
Tata Motors Ltd	0.49
Shree Cement Ltd	0.48
Hero Honda Motors Ltd	0.47
TATA CONSUMER PRODUCTS LIMITED	0.40
UPL Ltd	0.37
IndusInd Bank Ltd	0.34
Bharat Petroleum Corporation Ltd	0.31
HDFC Standard Life Insurance Company Ltd	0.30
SBI Life Insurance Company Ltd	0.27
Indian Oil Corporation Ltd	0.24
Coal India Ltd	0.20
Bharti Airtel Limited Partly Paid Up	0.03

Equity	Kotak Dynamic Balanced Fund
Others	15.15
Titan Industries Ltd	0.95
HCL Technologies Ltd	0.93
Maruti Suzuki India Ltd	0.90
Bharat Petroleum Corporation Ltd	0.90
Hindalco Industries Ltd	0.87
Sun Pharmaceuticals Ltd	0.80
HDFC Standard Life Insurance Company	Ltd 0.76
Coromandel International Ltd	0.73
Mahindra & Mahindra Ltd	0.71
Hero Honda Motors Ltd	0.71
Eicher Motors Ltd	0.67
ICICI Lombard General Insurance Comp	any Ltd 0.63
P N C Infratech Ltd	0.61
Interglobe Aviation Ltd	0.60
Petronet L N G Ltd	0.58
Hindustan Petroleum Corporation Ltd	0.56
National Thermal Power Corporation Ltd	d 0.52
Nestle (India) Ltd	0.51
Jubilant Foodworks Ltd	0.48
SBI Life Insurance Company Ltd	0.44
Supreme Industries Ltd	0.36
Bajaj Auto Ltd	0.32
TATA CONSUMER PRODUCTS LIMITED	0.20
P I Industries Ltd	0.20
Britannia Industries Ltd	0.17
Bharti Airtel Limited Partly Paid Up	0.03

Equity	Pension Classic Opportunities Fund
Others	10.84
Britannia Industries Ltd	1.51
Shree Cement Ltd	1.46
Sun Pharmaceuticals Ltd	1.44
National Thermal Power Corpora	tion Ltd 1.38
Hero Honda Motors Ltd	1.35
HDFC Standard Life Insurance Co	ompany Ltd 1.09
Cipla Ltd	1.02
Jindal Steel and Power Ltd	1.00
Bharat Petroleum Corporation Lt	d 0.55
Bharti Airtel Limited Partly Paid L	Jp 0.05

ANNEXURE



🖺 Market Outlook 🖺 Fund Performance 🔓 Contents 🗳 Individual Funds 🗳 Group Funds 🚮 🔇 🔪 🔀

The Break-up of Others is as given below

Equity	Pension Frontline Equity Fund
Others	17.10
Shree Cement Ltd	1.85
Sun Pharmaceuticals Ltd	1.67
UltraTech Cement Ltd	1.62
Mahindra & Mahindra Ltd	1.56
State Bank of India	1.48
HCL Technologies Ltd	1.47
Hero Honda Motors Ltd	1.43
Maruti Suzuki India Ltd	1.36
Dr Reddys Laboratories Ltd	1.32
Housing Development Finance Corp. Ltd	1.26
Britannia Industries Ltd	0.99
IndusInd Bank Ltd	0.56
HDFC Standard Life Insurance Company Lt	d 0.48
Bharti Airtel Limited Partly Paid Up	0.04

Equity Ko	tak Pension Opportunities Fund
Others	16.46
Dr Reddys Laboratories Ltd	1.49
HCL Technologies Ltd	1.41
National Thermal Power Corporation Ltd	1.38
Cipla Ltd	1.38
Nestle (India) Ltd	1.35
Tech Mahindra Ltd	1.26
Britannia Industries Ltd	1.10
Kotak Banking ETF - Dividend Payout Op	ption 1.06
Shree Cement Ltd	1.00
Bharat Petroleum Corporation Ltd	0.89
Brigade Enterprises Ltd	0.81
HDFC Standard Life Insurance Company	Ltd 0.72
Hero Honda Motors Ltd	0.71
Eicher Motors Ltd	0.68
JK Cement Limited	0.56
Supreme Industries Ltd	0.37
I T C Ltd	0.23
Bharti Airtel Limited Partly Paid Up	0.05

Equity	Pension Guarantee Fund
Others	15.38
HCL Technologies Ltd	0.81
Nestle (India) Ltd	0.79
Power Grid Corporation of India Ltd	0.79
Tata Steel Ltd	0.78
J S W Steel Ltd	0.78
Divis Laboratories Ltd	0.74
Dr Reddys Laboratories Ltd	0.71
Titan Industries Ltd	0.70
Adani Ports and Special Economic Zone Ltd	0.66
Oil & Natural Gas Corporation Ltd	0.64
Cipla Ltd	0.60
Grasim Industries Ltd	0.57
Britannia Industries Ltd	0.56
Wipro Ltd	0.55
Bajaj Finserv Ltd	0.52
Bajaj Auto Ltd	0.51
Tech Mahindra Ltd	0.50
Eicher Motors Ltd	0.47
Tata Motors Ltd	0.47
Shree Cement Ltd	0.46
Hero Honda Motors Ltd	0.44
TATA CONSUMER PRODUCTS LIMITED	0.38
UPL Ltd	0.35
IndusInd Bank Ltd	0.33
Bharat Petroleum Corporation Ltd	0.29
HDFC Standard Life Insurance Company Ltd	0.29
SBI Life Insurance Company Ltd	0.26
Indian Oil Corporation Ltd	0.23
Coal India Ltd	0.19
Bharti Airtel Limited Partly Paid Up	0.03

Equity	Pension Balanced Fund II
Others	3.10
Tata Steel Ltd	0.62
HCL Technologies Ltd	0.55
Eicher Motors Ltd	0.39
Bharat Petroleum Corporation Ltd	0.37
Mahindra & Mahindra Ltd	0.35
Interglobe Aviation Ltd	0.34
Hero Honda Motors Ltd	0.26
Indian Oil Corporation Ltd	0.21
Bharti Airtel Limited Partly Paid Up	0.02

Equity	Kotak Group Balanced Fund
Others	19.19
Bharti Airtel Ltd	0.76
Somany Ceramics Ltd	0.73
Asian Paints Ltd	0.70
Titan Industries Ltd	0.69
Dalmia Bharat Limited	0.64
Sun Pharmaceuticals Ltd	0.63
Dixon Technologies India Ltd	0.63
Indraprastha Gas Ltd	0.62
J B Chemicals & Pharmaceuticals Ltd	0.61
Brigade Enterprises Ltd	0.60
United Spirits Ltd	0.56
Shree Cement Ltd	0.56
Interglobe Aviation Ltd	0.56
Alkem Laboratories Ltd	0.55
Supreme Industries Ltd	0.54
Emami Ltd	0.50
Max Financial Services Ltd	0.49
Tata Steel Ltd	0.49
The Ramco Cements Ltd	0.48
P I Industries Ltd	0.46
Bata India Ltd	0.44
Godrej Consumer Products Limited	0.44
United Breweries LTD	0.44
Larsen & Toubro Infotech Ltd	0.43
Page Industries Ltd	0.43
Aavas Financiers Ltd	0.41
Greenpanel Industries Limited	0.41
Ashok Leyland Ltd	0.40
V I P Industries Ltd	0.40
HCL Technologies Ltd	0.39
AU Small Finance Bank Ltd	0.36
Kajaria Ceramics Ltd	0.30
Container Corporation of India Ltd	0.28
Shriram Transport Finance Co. Ltd	0.27
Bharat Electronics Ltd	0.26
Greenply Industries Ltd	0.26
SBI Life Insurance Company Ltd	0.26
Krsnaa Diagnostics Ltd	0.20
Motherson Sumi Systems Ltd	0.22
Ami Organics Limited	0.22
Jindal Steel and Power Ltd	0.16
Tech Mahindra Ltd	0.18
Angel Broking Ltd	0.14
Vijaya Diagnostic Centre Ltd	0.13
Indiamart Intermesh Ltd	
Indiamart Intermesn Ltd	0.06
	0.02
Bharti Airtel Limited Partly Paid Up	0.01
6% Zee Entertainment Enterprises Ltd Pre	Shares 0.0007

🖫 Market Outlook 🖺 Fund Performance 🔓 Contents 🖺 Individual Funds 🔓 Group Funds 🚮 🔍 🔪 🖂



Disclaimer:

Though document is thoroughly researched & prepared by our fund experts, Kotak Mahindra Life Insurance Company Ltd however makes no warranties, representations, promises or statements that the information contained herein is clear, correct, precise or accurate. This document has been prepared for the purpose of providing an overview of KLI funds without taking account of any particular investor's objectives, financial situation or needs. You are therefore requested not to substitute this document with any professional opinion/advice and to use your discretion basis your financial objectives.

Risk factors :

- Unit Linked Life Insurance Products are different from traditional insurance products and are subject to the risk factors.
- The premium paid in Unit Linked Life Insurance Products are subject to investment risk associated with capital markets and the NAVs of the units may go up or down based on the performance of the fund and factors influencing the capital market and insured is responsible for his/her decisions.
- Kotak Life Insurance is only the name of the Insurance Company and the specified Unit Linked funds do not in any way indicate the quality of the contract, its future prospects or returns.
- Please know the associated risks and the applicable charges from your insurance agent or the intermediary or policy document of the insurer.
- Past performance of any of the funds is not indicative of their future prospects or returns.

About Us :

Kotak Mahindra Life Insurance Company Ltd.

Kotak Mahindra Life Insurance Company Limited (Kotak Life Insurance) is a 100% owned subsidiary of Kotak Mahindra Bank (Kotak). Kotak Life Insurance provides world-class insurance products with high customer empathy. Its product suite leverages the combined provess of protection and long term savings. Kotak Life Insurance is one of the fastest growing insurance companies in India and has covered over several million lives. For more information, please visit the company's website at https://www.kotaklife.com

Kotak Mahindra Group

Established in 1985, Kotak Mahindra Group is one of India's leading financial services conglomerate. In February 2003, Kotak Mahindra Finance Ltd. (KMFL), the Group's flagship company, received banking license from the Reserve Bank of India (RBI), becoming the first nonbanking finance company in India to convert into a bank - Kotak Mahindra Bank Ltd. The Group offers a wide range of financial services that encompass every sphere of life. From commercial banking, to stock broking, mutual funds, insurance and investment banking, the Group caters to the diverse financial needs of individuals and the corporate sector. The Group has a wide distribution network through branches and franchisees across India, and International Business Units. For more information, please visit the company's website at www.kotak.com

Trade Logo Disclaimer

Trade Logo displayed above belongs to Kotak Mahindra Bank Limited and is used by Kotak Mahindra Life Insurance Company Ltd. under license.

Kotak Mahindra Life Insurance Company Ltd; Regn. No.: 107, CIN: U66030MH2000PLC128503, Regd. Office: 2nd Floor, Plot # C- 12, G- Block, BKC, Bandra (E), Mumbai - 400 051.

Website: https://www.kotaklife.com WhatsApp: 9321003007 I Toll Free No. - 1800 209 8800