# FUND UPDATE YOUR INVESTMENT PERFORMANCE







# CONTENTS



🖺 Market Outlook 🔓 Fund Performance 🔓 Contents 🗳 Individual Funds 🗳 Group Funds 🚮 < 🔪 🖂

## **INDIVIDUAL FUNDS**

#### Click on the Fund Name for details

MARKET OUTLOOK	2	KOTAK GUARANTEED GROWTH FUND (ULIF-013-27/06/03-GRTGWTFND-107)	26
FUND PERFORMANCE OF ULIP FUNDS	7	KOTAK GUARANTEED BALANCED FUND (ULIF-010-27/06/03-GRTBALFND-107)	27
PRODUCT - FUND MATRIX	10	PENSION CLASSIC OPPORTUNITIES FUND (ULIF-042-07/01/10-PNCLAOPFND-107)	28
CLASSIC OPPORTUNITIES FUND (ULIF-033-16/12/09-CLAOPPFND-107)	12	Kotak pension opportunities fund (ULIF-032-17/07/09-PNOPPFND-107)	29
FRONTLINE EQUITY FUND (ULIF-034-17/12/09-FRLEQUFND-107)	13	PENSION FRONTLINE EQUITY FUND (ULIF-044-11/01/10-PNFRLEQFND-107)	30
DYNAMIC FLOOR FUND II (ULIF-035-17/12/09-DYFLRFND2-107)	14	PENSION GUARANTEE FUND (ULIF-038-21/12/09-PNGRTFND-107)	31
BALANCED FUND (ULIF-037-21/12/09-BALKFND-107)	15	KOTAK PENSION GROWTH FUND (ULIF-030-07/01/09-PNGWTFND-107)	32
KOTAK OPPORTUNITIES FUND (ULIF-029-02/10/08-OPPFND-107)	16	KOTAK PENSION FLOOR FUND (ULIF-031-13/07/09-PNFLRFND-107)	33
KOTAK AGGRESSIVE GROWTH FUND (ULIF-018-13/09/04-AGRGWTFND-107)	17	PENSION FLOOR FUND II (ULIF-043-08/01/10-PNFLRKFND2-107)	34
GUARANTEE FUND (ULIF-048-05/02/10-GRTFND-107)	18	KOTAK PENSION BALANCED FUND (ULIF-011-27/06/03-PNBALFND-107 )	35
MONEY MARKET FUND (ULIF-041-05/01/10-MNMKKFND-107)	19	PENSION BALANCED FUND II (ULIF-046-24/01/10-PNBALFND2-107)	36
KOTAK DYNAMIC GROWTH FUND (ULIF-012-27/06/03-DYGWTFND-107)	20	KOTAK PENSION BOND FUND (ULIF-017-15/04/04-PNBNDFND-107)	37
DYNAMIC FLOOR FUND (ULIF-028-14/11/06-DYFLRFND-107)	21	KOTAK PENSION GILT FUND (ULIF-008-27/06/03-PNGLTFND-107)	38
KOTAK DYNAMIC BALANCED FUND (ULIF-009-27/06/03-DYBALFND-107)	22	KOTAK PENSION FLOATING RATE FUND (ULIF-022-07/12/04-PNFLTRFND-107)	39
KOTAK DYNAMIC BOND FUND (ULIF-015-15/04/04-DYBNDFND-107)	23	PENSION MONEY MARKET FUND II (ULIF-039-28/12/09-PNMNMKFND-107)	40
KOTAK DYNAMIC GILT FUND (ULIF-006-27/06/03-DYGLTFND-107)	24	KOTAK ADVANTAGE MULTIPLIER FUND II (ULIF-026-21/04/06-ADVMULFND2-107)	41
KOTAK DYNAMIC FLOATING RATE FUND (ULIF-020-07/12/04-DYFLTRFND-107)	25	DISCONTINUED POLICY FUND (ULIF-050-23/03/11-DISPOLFND-107)	42

## **GROUP FUNDS**

#### Click on the Fund Name for details

KOTAK GROUP DYNAMIC FLOOR FUND (ULGF-015-07/01/10-DYFLRFND-107)	44	KOTAK GROUP SECURE CAPITAL FUND (ULGF-016-12/04/11-SECCAPFND-107)	50
KOTAK GROUP BALANCED FUND (ULGF-003-27/06/03-BALFND-107)	45	KOTAK GROUP SHORT TERM BOND FUND (ULGF-018-18/12/13-SHTRMBND-107)	51
KOTAK GROUP BOND FUND (ULGF-004-15/04/04-BNDFND-107)	46	KOTAK GROUP PRUDENT FUND (ULGF-019-04/07/17-KGPFFND-107)	52
KOTAK GROUP GILT FUND (ULGF-002-27/06/03-GLTFND-107)	47	ANNEXURE	53
KOTAK GROUP FLOATING RATE FUND (ULGF-005-07/12/04-FLTRFND-107)	48	DISCLAIMER	57
KOTAK GROUP MONEY MARKET FUND (ULGF-001-27/06/03-MNMKFND-107)	49		



🔓 Market Outlook 🔓 Fund Performance 🗳 Contents 🗳 Individual Funds 🗳 Group Funds 🚮 🔇 🔪 🖂

### Month Gone By – Markets

#### Month Gone By – Markets (period ended August 31, 2021)

Markets continued to remain buoyant in the month of August with the Nifty index up 8.7% for the month. IT, FMCG and Energy stocks have been the frontrunners while Pharma and Realty have been the laggards. On the FX front, the INR has been holding steady between 74.1-74.3 but registered solid gains post the communique from Jackson Hole that saw the pair breach the 73.0 level and end the month at 72.9. The 10y benchmark has also been range-bound ranging between 6.20-6.25% for the month.

The major domestic event for the month of August was the RBI Monetary Policy meeting that saw the RBI maintain its status-quo on interest rates and on its accommodative stance. All concerns regarding withdrawal of abundant liquidity and prospective change of stance that may have arisen from the dissent of one MPC member were dispelled quickly as the RBI reassured the markets of supportive monetary policy to entrench strong growth recovery post the pandemic.

Another closely watched event in the month of August was the Jackson Hole symposium of the US Fed. Market participants were looking for cues on how the Fed plans to undwind its massive monetary stimulus. The Fed has signalled that tapering is likely to commence towards the close of this year although it does not intend to tinker with interest rates at the same time. US Yields have broadly traded in the range of 1.17-1.36% over the month of August.

With respect to commodities, brent crude has averaged \$70.4 for the month with volatility arising from rise in COVID cases in some parts of the world and the concerns over long-lasting impact of resurgence abating towards the end of the month. As demand outlook improves, the OPEC+ is expected to agree on raising output in its next meeting. Gold has largely traded in the range of \$1700-1800/oz with gains capped due to the robust outlook on risk assets.

	1 Month	1 Year	5 Year (CAGR)
Nifty	8.7%	50.4%	14.3%
NSE Midcap 50	-2.0%	61.8%	14.0%
NSE Small cap 50	-3.0%	90.5%	9.2%
Crisil Composite Bond Index	0.9%	5.5%	7.9%
Gold(\$/oz)	0.0%	-7.8%	6.7%
Brent Crude(\$/bbl)	-4.4%	61.2%	9.2%

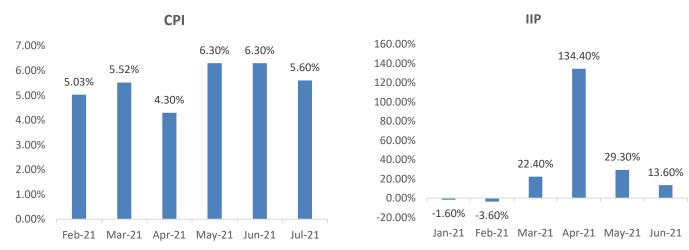
Source: Bloomberg

## MARKET OUTLOOK



Survet Outlook Survey Fund Performance Contents Sundividual Funds Group Funds A

### Economy



#### Source: Bloomberg

**IIP:** The country's index of industrial production (IIP) surged by 13.6% y-o-y to 122.6 in the month of June 2021 primarily due to gaining momentum and a low base in June 2020. Manufacturing which contributes to 77.6% of the basket grew by 13%, while Mining and Electricity grew by 23.1% and 8.3% respectively.

**CPI:** CPI inflation for July came in at 5.7%, down from 6.3% in June amidst favourable base effects despite increasing momentum. Food and beverages inflation moderated to 4.5% from 5.6% in June, coming from a softening of inflation in oils and fats, fruits, and pulses. Fuel inflation remained in double digits in July at 12.4%, though it was a tad lower by around 20 bps from 12.6% in June 2021. Core CPI inflation moderated to 5.8% in July 2021 from 6.1% in June.

**Trade Deficit:** The trade deficit for July aggregated to \$10.97 Bn vs a deficit of \$9.3 Bn in June 2021. The trade deficit in July 2020 was \$4.8 Bn. The country's exports came in at \$35.4 Bn vs \$32.5 Bn in June 2020. Imports for the month increased by 63% over July 2020 to US\$46.4 Bn due to lower base and gaining momentum. Oil imports for the month rose to \$12.9 Bn, as compared to \$10.6 Bn in July 2020.

**Fiscal deficit:** The fiscal deficit stood at 21.3% of the Budget Estimates, as compared to 103.1% in the same period last year. In absolute terms, the fiscal deficit was at Rs. 3,21,143 crore at the end of July. The main contributors to the lower fiscal deficit were higher net tax revenues at 34.2% of BE vs 12.4% in the corresponding period previous year and non-tax revenues at 57.6% vs 6.4% in the same period last year. At the same time, total expenditure was lower at 28.8% for the period vs 34.7% in the same period last year.

**GDP:** Q1 FY22 GDP expanded by 20.1% YoY (GVA growth of 18.8%). GDP growth was in line with estimates and primarily driven by low base of the Covid impacted quarter of the previous year. On a QoQ basis, GDP has declined 16.9% and by 9.2% when compared with June-2019 quarter. In comparison to the pre-Covid base, only government expenditure and exports are faring better, growing at 7.4% and 8.7% respectively, while the rest of the components such as private consumption, investments and imports are still in negative.



🖺 Market Outlook 💱 Fund Performance 💱 Contents 🕞 Individual Funds 🗳 Group Funds 🚮 < 🔪 🖂

### **FLOWS**

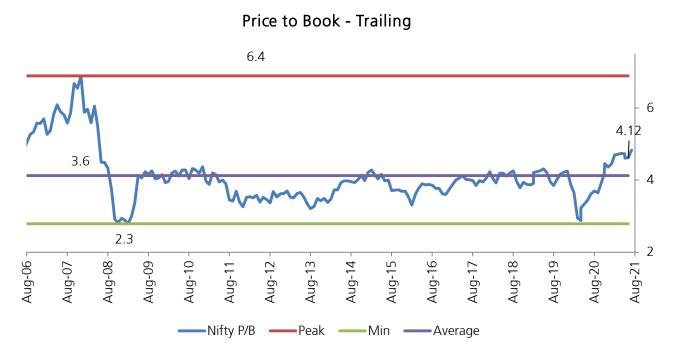
CY Ending	Net FII Flows (\$ Billion)	Net FII Debt (\$ Billion)	Net DII Flows (\$ Billion)
CY 16	3.20	-6.40	5.40
CY 17	7.80	23.00	14.10
CY 18	-4.40	-6.90	15.90
CY 19	14.40	3.70	6.00
CY 20	23.00	-14.10	-4.80
YTD CY 21	7.60	2.50	2.90

#### Source: Bloomberg

Deal flow accelerated in August with 18 deals worth ~\$3 Bn executed (vs 11 deals worth ~\$1.9 Bn in July). Notable deals included a slew of IPOs - Nuvoco Vistas (~\$0.7 Bn), Chemplast (~\$0.5 Bn), Cartrade (~\$0.4 Bn) and Aptus (~\$0.4 Bn).

FIIs were net buyers to the tune of +\$1.2 Bn in August (YTD +\$7.5 Bn) vs -\$1.7 Bn in July while DII buying moderated to +\$0.9 Bn (YTD +\$2.9 Bn) vs +\$2.5 Bn in July. DII buying was largely driven by Domestic MFs who bought +\$1.4 Bn (YTD +\$2 Bn), fueled by NFO related inflows.

### Equity Market Outlook



Source: Bloomberg

## MARKET OUTLOOK



📱 Market Outlook 🖺 Fund Performance 📲 Contents 🗳 Individual Funds 🗳 Group Funds 🚮 🔍 🔪 🖂

• **Quarterly Earnings:** June quarterly earnings were broadly in-line. The Q1FY22 earnings season has been in-line, benefitting from the lower base of Q1FY21, as lockdowns in Q1FY22 were localized and less stringent v/s Q1FY21. Nifty profits for the 31 companies that have posted their results have grown 70% y-o-y (v/s exp. 64% growth). Among the sectors, Cement, Metals, Healthcare, and O&G have outperformed; Autos, NBFC, and Capital Goods have underperformed; and the performances of IT, Consumer, and Private Banks have been in line with expectations.

Stock returns are driven more by earnings surprises than by growth. Anticipating business performance vs. expectations is an important part of investing. This has become particularly difficult now as a) the pandemic creates economic volatility, and b) the extent of 'pent up' demand is difficult to ascertain. The reopening / rebound narrative can be used to justify a wide range of forecasts; YoY growth numbers are no longer a benchmark / anchor.

- **Covid:** India's positivity rate peaked at about 23% in early May but has now declined to below 2.5%. The 7DMA of vaccine shots administered has increased sharply from under 2.0mn a day in the middle of May to over 5.0mn now.
- **Unlock:** With fall in Covid cases, states eased restrictions by allowing restaurants to open with 50% capacity, longer working hours etc. However, Delta Plus variant poses a risk to phase-wise unlocking in some states.
- Vaccination: As of 31 July, approximately 463 Mn doses have been administered in India (with approximately 27% of population having taken at least one dose). India surpassed US in total vaccinations with 460 Mn+ by July-end. Vaccinations ramped-up post Centre took control but only 8% of India's adult population was fully inoculated.
- **Monsoon:** By July-end, 39% of India's districts received normal rainfall while 34% received excess / large excess. Remaining 27% received deficient / large deficient, most of them in Rajasthan, Gujarat, UP & Odisha.

## **MARKET OUTLOOK**

🔓 Market Outlook 🔓 Fund Performance 🔮 Contents 🔮 Individual Funds 🔮 Group Funds 🕋 🔇 🔪 🖂







Source: Bloomberg

The 10y benchmark traded in a narrow range of 6.20-6.25% with yields across most points on the curve easing, some points more than others. With major events such as the RBI MPC and US Fed's Jackson Hole meeting out of the way without creating much sway on yields, it now falls upon more high frequency datapoints such as CPI Inflation print, G-Sec auction dynamics and Crude prices to guide the trajectory of yields. However, expectations are that CPI Inflation has passed its peak and it will moderate to levels that the RBI is more comfortable with. As such, we do not see any immediate upside pressure on yields and expect it to trade in a range with a dovish bias. In the medium term, it will be important to observe the actions of the Fed and its repercussions on the actions of the RBI and also how the domestic growth story continues to evolve.

# FUND PERFORMANCE OF ULIP FUNDS



🖫 Market Outlook 🖺 Fund Performance 🖺 Contents 📲 Individual Funds 📲 Group Funds 🚮 🔇 🔪 🖂

#### Funds available with insurance plans launched on & post Sept. 1, 2010.

Returns As On 31st August 2021	Classic Opportunities Fund (AUM: ₹ 8,51,032.98 Lakhs)	Frontline Equity Fund (AUM: ₹ 1,22,401.16 Lakhs)	Dynamic Floor Fund II (AUM: ₹ 36,491.26 Lakhs)	Balanced Fund (AUM: ₹ 26,617.83 Lakhs)	Guarantee Fund (AUM: ₹ 721.45 Lakhs)	Kotak Dynamic Bond Fund (AUM: ₹ 1,82,024.39 Lakhs)	Kotak Dynamic Gilt Fund (AUM: ₹ 22,072.69 Lakhs)	Kotak Dynamic Floating Rate Fund (AUM: ₹ 2,042.48 Lakhs)	Money Market Fund (AUM: ₹ 60,169.56 Lakhs)	Discontinued Policy Fund (AUM: ₹ 68,251.04 Lakhs)
1 month	5.9	6.3	2.0	4.1	4.4	1.0	1.0	0.5	0.2	0.6
3 months	11.2	11.0	2.9	6.7	5.9	1.0	0.9	1.1	0.7	1.4
6 months	18.3	18.8	6.3	12.2	10.8	3.4	2.9	2.4	1.5	2.6
l year	53.1	56.4	11.1	30.7	24.7	5.0	4.5	3.7	3.4	4.3
2 years	26.6	28.5	3.2	17.8	12.4	7.6	6.8	5.0	4.4	4.5
3 years	14.7	15.5	4.1	12.2	8.6	10.2	10.0	6.2	5.2	5.1
4 years	13.7	15.0	4.3	11.0	8.6	7.5	7.3	5.4	5.5	5.3
5 years	14.1	14.7	5.3	10.9	8.7	7.6	7.5	5.8	5.7	5.5
6 years	14.1	14.6	6.5	11.3	9.0	8.4	8.4	6.1	6.1	5.8
7 years	14.2	14.4	6.1	11.5	8.2	9.0	9.1	6.5	6.4	6.1
10 years	15.2	15.1	7.1	11.9	8.6	8.9	8.8	7.5	7.2	7.0
Inception	13.5	12.9	6.5	10.8	8.3	8.5	7.6	7.1	6.9	6.9

#### Funds available with insurance plans launched Prior to Sept. 1, 2010.

Returns As On 31st August 2021	Kotak Opportunities Fund (AUM: ₹ 1,01,389.34 Lakhs)	Kotak Aggressive Growth Fund (AUM: ₹ 31,421.08 Lakhs)	Kotak Dynamic Growth Fund (AUM: ₹6,868.40 Lakhs)	Dynamic Floor Fund (AUM: ₹ 66,591.06 Lakhs)	Kotak Dynamic Balanced Fund (AUM: ₹ 1,974.07 Lakhs)
1 month	5.9	6.7	5.3	1.9	4.2
3 months	11.2	10.6	8.8	2.7	6.1
6 months	18.0	18.1	15.2	5.8	10.3
1 year	52.6	51.8	41.4	10.2	25.1
2 years	26.1	26.2	21.8	3.1	14.6
3 years	14.0	13.6	13.4	4.0	10.2
4 years	12.9	13.7	12.5	4.1	9.5
5 years	13.4	13.4	12.3	5.1	9.7
6 years	13.4	13.5	12.6	6.4	10.3
7 years	13.5	13.3	12.5	5.9	10.6
10 years	14.5	14.3	13.2	6.8	11.4
Inception	17.0	16.0	14.5	8.2	12.8

Returns As On 31st August 2021	Kotak Guaranteed Growth Fund (AUM: ₹ 43,500.35 Lakhs)	Kotak Guaranteed Balanced Fund (AUM: ₹ 3,521.87 Lakhs)	Pension Classic Opportunities Fund (AUM: ₹2,137.78 Lakhs)	Kotak Pension Opportunities Fund (AUM: ₹ 162.67 Lakhs)	Pension Frontline Equity Fund (AUM: ₹ 562.44 Lakhs)	Pension Guarantee Fund (AUM: ₹ 2,061.89 Lakhs)
1 month	1.7	1.5	7.1	7.1	7.4	4.8
3 months	2.8	2.4	7.8	8.3	8.5	6.2
6 months	5.7	5.5	12.1	13.3	14.3	11.4
1 year	10.1	9.3	37.8	39.7	43.0	25.6
2 years	-0.1	1.7	20.3	21.6	23.5	13.6
3 years	0.6	2.6	10.8	11.4	12.6	9.4
4 years	2.2	3.4	10.8	11.0	12.8	9.1
5 years	3.8	4.8	11.8	11.8	12.7	9.2
6 years	5.4	6.2	12.2	12.0	13.1	9.4
7 years	6.4	7.1	12.6	12.3	13.1	8.5
10 years	7.8	8.1	14.1	13.6	14.2	8.9
Inception	11.1	10.5	12.9	12.2	12.8	8.0

# FUND PERFORMANCE OF ULIP FUNDS



🖫 Market Outlook 🖺 Fund Performance 🖺 Contents 📲 Individual Funds 📲 Group Funds 🚮 < 🔪 🖂

#### Funds available with insurance plans launched Prior to Sept. 1, 2010.

Returns As On 31st August 2021	Kotak Pension Growth Fund (AUM: ₹ 251.46 Lakhs)	Kotak Pension Floor Fund (AUM: ₹ 254.46 Lakhs)	Pension Floor Fund II (AUM: ₹ 854.60 Lakhs)	Kotak Pension Balanced Fund (AUM: ₹ 4,647.60 Lakhs)	Pension Balanced Fund II (AUM: ₹ 63.90 Lakhs)	Kotak Pension Bond Fund (AUM: ₹ 840.83 Lakhs)	Kotak Pension Gilt Fund (AUM: ₹ 221.26 Lakhs)	Kotak Pension Floating Rate Fund (AUM: ₹ 74.50 Lakhs)	Pension Money Market Fund II (AUM: ₹ 274.96 Lakhs)
1 month	1.3	1.7	1.5	1.5	2.9	0.7	0.9	0.4	0.2
3 months	1.9	2.8	2.2	1.7	3.9	1.0	1.4	1.0	0.6
6 months	4.0	5.5	5.0	4.4	7.3	3.5	3.3	2.1	1.3
1 year	7.0	9.1	9.0	7.4	19.0	5.2	5.0	3.6	2.4
2 years	-1.8	2.1	1.9	0.8	13.9	7.7	6.6	5.0	3.8
3 years	-0.4	3.1	3.2	1.9	9.5	10.3	9.8	6.3	4.8
4 years	1.4	3.5	3.6	2.8	9.0	7.5	7.1	5.5	5.2
5 years	3.1	4.6	4.9	4.3	9.3	7.6	7.3	5.8	5.5
6 years	4.7	6.0	6.1	5.8	10.0	8.4	8.3	6.2	5.9
7 years	5.8	5.6	5.7	6.7	10.3	9.0	9.0	6.6	6.2
10 years	7.4	6.6	6.9	7.9	11.2	8.9	8.8	7.5	7.0
Inception	8.4	5.9	6.3	10.5	10.0	8.6	7.7	7.1	6.8

# FUND PERFORMANCE OF ULIP FUNDS



🖺 Market Outlook 💱 Fund Performance 🗳 Contents 🗳 Individual Funds 🗳 Group Funds 🚮 🔇 🔪 🖂

#### KOTAK GROUP PLANS

Returns As On 31st August 2021	Kotak Group Dynamic Floor Fund (AUM: ₹ 420.35 Lakhs)	Kotak Group Balanced Fund (AUM: ₹ 1,68,608.32 Lakhs)	Kotak Group Bond Fund (AUM: ₹ 2,21,113.23 Lakhs)	Kotak Group Gilt Fund (AUM: ₹ 13,238.85 Lakhs)	Kotak Group Floating Rate Fund (AUM: ₹ 11,016.22 Lakhs)	Kotak Group Money Market Fund (AUM:₹ 3.63 Lakhs)	Kotak Group Secure Capital Fund (AUM: ₹ 69,535.62 Lakhs)	Kotak Group Prudent Fund (AUM: ₹ 20,743.73 Lakhs)
1 month	1.1	4.2	1.0	1.1	0.5	-0.1	1.0	2.0
3 months	1.5	7.0	1.1	0.9	1.2	-0.2	1.0	2.6
6 months	3.5	12.8	3.6	3.0	2.7	0.8	3.5	5.9
1 year	6.1	32.0	5.4	4.7	4.1	11.8	5.3	12.5
2 years	2.1	19.6	8.2	7.0	5.4	13.5	8.1	11.0
3 years	3.9	13.6	10.7	10.2	6.7	10.0	10.5	11.4
4 years	3.9	12.2	8.0	7.5	5.9	8.7	7.8	n.a
5 years	4.9	12.0	8.1	7.7	6.3	7.8	8.0	n.a
6 years	6.1	12.2	8.9	8.6	6.6	7.5	8.7	n.a
7 years	5.8	12.4	9.5	9.3	7.0	7.6	9.3	n.a
10 years	6.9	12.7	9.4	9.0	7.9	n.a	9.2	n.a
Inception	6.2	13.5	9.1	7.9	7.6	7.8	9.2	42.1

#### KOTAK FIXED MATURITY PLANS

Returns As On 31st August 2021	Kotak Group Short Term Bond Fund (AUM: ₹ 10,663.41 Lakhs)
1 month	0.7
3 months	1.3
6 months	3.0
l year	4.6
2 years	6.2
3 years	7.5
4 years	6.5
5 years	6.7
6 years	n.a
7 years	n.a
10 years	n.a
Inception	7.0

#### KOTAK PRIVILEDEGE ASSURANCE PLANS

Returns As On 31st August 2021	Kotak Advantage Multiplier Fund II (AUM: ₹ 0.45 Lakhs)
1 month	1.0
3 months	1.1
6 months	1.1
1 year	1.1
2 years	2.3
3 years	3.8
4 years	3.0
5 years	3.0
6 years	3.2
7 years	3.7
10 years	4.2
Inception	4.5

Returns less than or equal to a year are absolute. Returns greater than a year are compounded annualised.

NO. OF FUNDS MANAGED BY FUND MANAGER								
Sr No.	Fund Manager	Equity	Debt	Balanced				
1	Gajendra Manavalan	NA	15	25				
2	Hemant Kanawala	5	NA	9				
3	Rohit Agarwal	2	NA	9				

#### Mr. Gajendra Manavalan – Debt Fun<u>d Manager</u>

Mr. Gajendra has overall experience of over 16 years and has been associated with the Kotak Group since July 2012. His key responsibilities include management of fixed income portfolios in Unit Linked portfolios. Gajendra is a Bachelor of Engineering (2001) from Bangalore University and has done MBA (Finance), ICFAI Business School (2004).

#### Mr. Hemant Kanawala – Head Equities

Mr. Kanawala has over 24 years of experience in capital markets, of which 19 years has been with Kotak Group. While in Kotak he has managed Funds in PMS, Offshore and Life Insurance Mr. Kanawala has done PGDBM, IIM Lucknow (1995) and BE, Mumbai University (1993)

#### Mr. Rohit Agarwal– Equity Fund Manager

Mr. Rohit Agarwal has over 10 years of experience in capital markets, looks at the Unit Linked Equity funds at Kotak Life Insurance. Before joining Kotak in 2011, Mr. Agarwal was associated with JP Morgan for about 6 years. Rohit is a Bachelor of Commerce (2001) and has done PGDBM, Symbiosis Pune (2005).

# **PRODUCT - FUND MATRIX\***



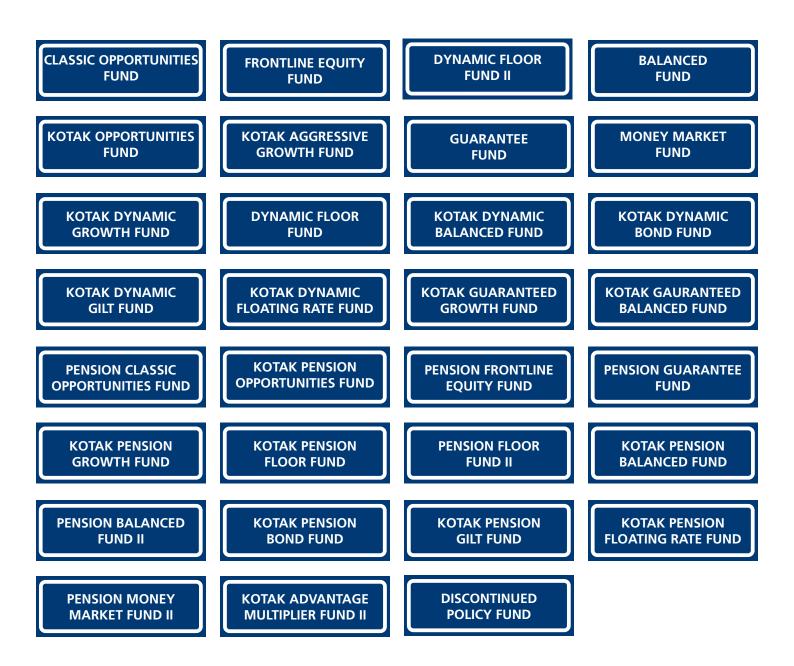
🖺 Market Outlook 🖺 Fund Performance 🖺 Contents 🔓 Individual Funds 🔓 Group Funds 🚮 < 📡 🖂

		Kotak Wealth Insurance	Kotak Ace Investment	Kotak Single Invest Advantage	Kotak Headstart Child Assure	Kotak Platinum	Kotak Invest Maxima
	Classic Opportunities Fund	$\checkmark$	$\checkmark$	$\checkmark$	✓	✓	✓
	Frontline Equity Fund	$\checkmark$	$\checkmark$	$\checkmark$	✓	$\checkmark$	✓
	Balanced Fund	$\checkmark$	$\checkmark$	×	✓	$\checkmark$	✓
Funds	Dynamic Bond Fund	$\checkmark$	$\checkmark$	$\checkmark$	✓	$\checkmark$	$\checkmark$
Fur	Dynamic Floating Rate Fund	$\checkmark$	$\checkmark$	×	✓	$\checkmark$	×
	Money Market Fund	$\checkmark$	$\checkmark$	$\checkmark$	$\checkmark$	$\checkmark$	$\checkmark$
	Dynamic Gilt Fund	$\checkmark$	$\checkmark$	$\checkmark$	✓	$\checkmark$	×
	Discontinued Policy Fund	$\checkmark$	$\checkmark$	$\checkmark$	✓	✓	$\checkmark$

\*currently active plans



Sundarket Outlook Sundare Fund Performance Contents Sundaridual Funds Sundaria Contents Sundaria



## CLASSIC OPPORTUNITIES FUND

(ULIF-033-16/12/09-CLAOPPFND-107)

🔮 Market Outlook 💱 Fund Performance 🗳 Contents 🗳 Individual Funds 🗳 Group Funds 🚮 🔇 🔪 🖂

#### Investment Objective

Aims to maximize opportunity for you through long-term capital growth, by holding a significant portion in a diversified and flexible mix of large / medium sized company equities

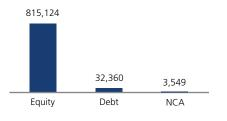
🛗 C	ate of Incep	otion	ר <b>י</b>
16 <sup>th</sup> Dece	mber 2009		J
<b>R</b>	AUM (in Lal	khs)	ר
8,51,032	2.98		
<b>र</b>	NAV		רי
44.2931			J
Ж	Fund Mana	ger	ר <b>ו</b>
	Fund Mana Hemant Kan		<b>۲</b>
		awala	
Equity :	Hemant Kar	awala	
Equity : Debt :	Hemant Kar	awala anavalan	
Equity : Debt :	Hemant Kar Gajendra Ma	aawala anavalan retails	
Equity : Debt :	Hemant Kan Gajendra Ma enchmark D	aawala anavalan retails	
Equity : Debt : Equity - 1	Hemant Kan Gajendra Ma enchmark D 00% (BSE 200)	iawala anavalan etails	
Equity : Debt : Equity - 1	Hemant Kan Gajendra Ma enchmark D	iawala anavalan etails	
Equity : Debt : Equity - 1 Debt & M Debt & M	Hemant Kan Gajendra Ma enchmark D 00% (BSE 200) lodified Dur	iawala anavalan etails	


⊕	Asset Allocation			
	Approved (%)	Actual (%)		
Equity	75 - 100	97		
Gsec / Debt	00 - 25	0		
MMI / Others	00 - 25	3		

F F	erformance Meter				
	Classic Opportunities Fund (%)	Benchmark (%)			
1 month	5.9	7.4			
3 months	11.2	9.8			
6 months	18.3	18.8			
1 year	53.1	53.7			
2 years	26.6	26.6			
3 years	14.7	13.6			
4 years	13.7	14.3			
5 years	14.1	14.4			
6 years	14.1	14.0			
7 years	14.2	12.5			
10 years	15.2	13.6			
Inception	13.5	11.2			
Past performance is not necessarily indicative of future performance					

🗐 Portfolio				
Holdings	% to Fund			
Equity	95.78			
Infosys Ltd	6.85			
ICICI Bank Ltd	6.07			
Reliance Industries Ltd	5.67			
Larsen And Toubro Ltd	4.05			
SBI ETF Nifty Bank	4.01			
Tata Consultancy Services Ltd	3.91			
HDFC Bank Ltd	3.47			
Kotak Banking ETF - Dividend Payout Option	3.32			
Hindustan Unilever Ltd	2.48			
Bharti Airtel Ltd	2.48			
Bajaj Finance Ltd	2.31			
UltraTech Cement Ltd	2.27			
State Bank of India	2.04			
Hindalco Industries Ltd	1.71			
Maruti Suzuki India Ltd	1.63			
Housing Development Finance Corp. Ltd	1.55			
S R F Ltd	1.54			
Mahindra & Mahindra Ltd	1.49			
Sun Pharmaceuticals Ltd	1.37			
ICICI Prudential Bank ETF Nifty Bank Index	1.35			
Others	36.20			
MMI	3.80			
NCA	0.42			







## FRONTLINE EQUITY FUND

(ULIF-034-17/12/09-FRLEQUFND-107)

🔮 Market Outlook 🗳 Fund Performance 🗳 Contents 🗳 Individual Funds 🗳 Group Funds 🚮 🔇 🔪 🖂

#### Investment Objective

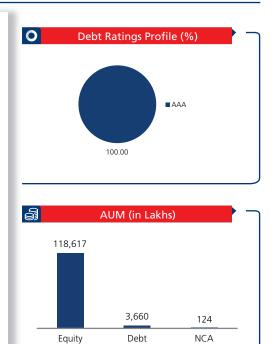
Aims for a high level of capital growth for you, by holding a significant portion in large sized company equities

E C	ate of Incep	otion	ך 🛉
17 <sup>th</sup> Dece	mber 2009		J
3	AUM (in Lal	khs)	ך 🕨
1,22,40	1.16		J
₹	NAV		ך 📘
41.6033			J
Th Th	Fund Mana	ger	ר 🕨
Equity :	Rohit Agarw	/al	<b>•</b> ך
		/al	
Equity : Debt :	Rohit Agarw Gajendra Ma	val anavalan	
Equity : Debt :	Rohit Agarw	val anavalan	
Equity : Debt :	Rohit Agarw Gajendra Ma	val anavalan Petails	
Equity : Debt :	Rohit Agarw Gajendra Ma enchmark D	val anavalan Petails	
Equity : Debt : Equity - 1	Rohit Agarw Gajendra Ma enchmark D	val anavalan P <b>etails</b> )	
Equity : Debt : Equity - 1 Debt & M Debt & M	Rohit Agarw Gajendra Ma enchmark D 00% (BSE 100) lodified Dur	val anavalan P <b>etails</b> )	• • •

C	Asset Allocation			
	Approved (%)	Actual (%)		
Equity	60 - 100	97		
Gsec / Debt	00 - 40	0		
MMI / Others	00 - 40	3		

A P	erformance	Meter	
	Frontline Equity Fund (%)	Benchmark (%)	
1 month	6.3	7.9	
3 months	11.0	9.8	
6 months	18.8	18.0	
1 year	56.4	51.3	
2 years	28.5	24.9	
3 years	15.5	13.1	
4 years	15.0	13.9	
5 years	14.7	14.0	
6 years	14.6	13.5	
7 years	14.4	11.7	
10 years	15.1	13.1	
Inception	12.9	10.8	
Past performance is not necessarily indicative of future performance			

Portfolio		
Holdings	% to Fund	
Equity	96.91	
Infosys Ltd	7.50	
Reliance Industries Ltd	6.27	
ICICI Bank Ltd	6.14	
Tata Consultancy Services Ltd	5.30	
SBI ETF Nifty Bank	3.91	
ICICI Prudential Bank ETF Nifty Bank Index	3.68	
HDFC Bank Ltd	3.60	
Kotak Banking ETF - Dividend Payout Option	3.09	
Larsen And Toubro Ltd	3.06	
Axis Bank Ltd	2.69	
State Bank of India	2.55	
S R F Ltd	2.25	
Housing Development Finance Corp. Ltd	2.13	
ICICI Prudential IT ETF	2.09	
Hindustan Unilever Ltd	2.03	
Maruti Suzuki India Ltd	1.91	
Mahindra & Mahindra Ltd	1.71	
Dalmia Bharat Limited	1.63	
UltraTech Cement Ltd	1.61	
Hindalco Industries Ltd	1.46	
Others	32.30	
ММІ	2.99	
NCA	0.10	





\*\*NIC 2008 - Industrial sector as defined under National Industrial Classification 2008.

# kotak life

## **DYNAMIC FLOOR FUND II**


(ULIF-035-17/12/09-DYFLRFND2-107)

🔮 Market Outlook 🗳 Fund Performance 🗳 Contents 🗳 Individual Funds 🗳 Group Funds 🚮 🔇 🔪 🖂

# **kotak** life

#### Investment Objective

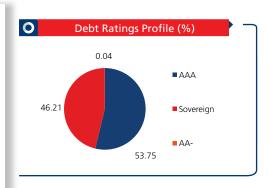
Aims to provide you with stable long-term inflation beating growth over medium to long-term and defend your capital against short-term capital shocks.

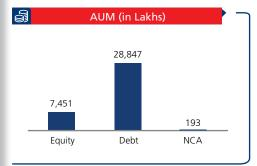


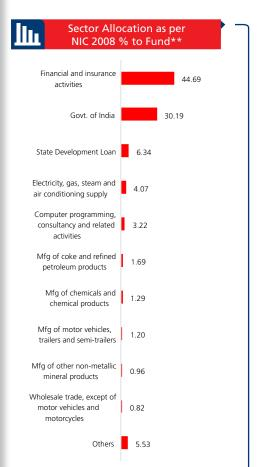
	Approved (%)	Actual (%)
Equity	00 - 75	20
Gsec / Debt	00 - 100	76
MMI / Others	00 - 40	4

🔏 F	Performance Meter		
	Dynamic Floor Fund II (%)	Benchmark (%)	
1 month	2.0	3.8	
3 months	2.9	4.4	
6 months	6.3	9.2	
1 year	11.1	20.9	
2 years	3.2	14.9	
3 years	4.1	11.9	
4 years	4.3	10.7	
5 years	5.3	10.7	
6 years	6.5	10.8	
7 years	6.1	10.4	
10 years	7.1	10.7	
Inception	6.5	9.6	
	ormance is not of future perfor		

📋 Portfolio	
Holdings	% to Fund
Equity	20.42
Infosys Ltd	1.50
ICICI Bank Ltd	1.41
Reliance Industries Ltd	1.38
Tata Consultancy Services Ltd	1.01
SBI ETF Nifty Bank	0.84
HDFC Bank Ltd	0.81
ICICI Prudential Bank ETF Nifty Bank Index	0.76
Kotak Banking ETF - Dividend Payout Option	0.75
Axis Bank Ltd	0.64
Larsen And Toubro Ltd	0.64
State Bank of India	0.59
S R F Ltd	0.52
Maruti Suzuki India Ltd	0.47
ICICI Prudential IT ETF	0.43
Mahindra & Mahindra Ltd	0.41
Housing Development Finance Corp. Ltd	0.40
UltraTech Cement Ltd	0.36
Hindalco Industries Ltd	0.35
Bharti Airtel Ltd	0.34
Dalmia Bharat Limited	0.34
Others	6.49
G-Sec	30.08
6.76% GOI - 22.02.2061	3.19
6.79% GOI - 15.05.2027 6.79% GOI - 26.12.2029	2.91
	2.56
8.54% REC - 15.11.2028	2.52
1.44% INFLATION INDEX GS 2023	2.48
6.67% GOI - 17.12.2050	2.20
7.05% AP SDL 01.09.2035	1.27
7.69% GOI - 17.06.2043	1.07
6.10% GOI - 12.07.2031	0.82
7.65% RJ SDL - 29.11.2027	0.67
Others	10.40
Corporate Debt	41.72
GOI FRB - 22.09.2033	12.53
7.35% Bajaj Finance Ltd - 10.11.2022	2.58
8.56% REC - 29.11.2028	2.31
8.55% HDFC - 27.03.2029	1.50
7.25% HDFC - 17.06.2030	1.49
7.85% PFC - 03.04.2028	1.48
8.5383% Bajaj Finance Ltd - 07.06.2022	1.22
7.09% HDB Financial services Ltd - 17.04.2023	0.80
9.39% LIC Housing Finance - 23.08.2024 - P - 26.08.15	0.79
5.78% HDFC - 25.11.2025	0.74
Others	16.29
ММІ	7.25
NCA	0.53







## BALANCED FUND

(ULIF-037-21/12/09-BALKFND-107)

📱 Market Outlook 🖺 Fund Performance 🗳 Contents 🗳 Individual Funds 🗳 Group Funds 🚮 🔇 🔪 🖂

# **kotak** life

#### Investment Objective

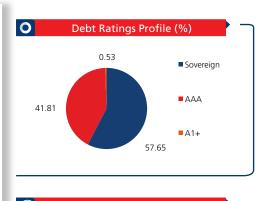
Aims for moderate growth for you by holding a diversified mix of equities and fixed interest instruments.

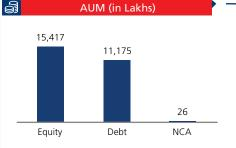
D	ate of Inceptio	on 🔰
21 <sup>th</sup> Decer	mber 2009	
Č.	AUM (in Lakhs	;)
26,617.8	33	
₹	NAV	-
33,1403		
55.1405		
JIL .	Fund Managei	-
Equity :	Rohit Agarwal	
Debt :	Gajendra Mana	valan
B B	enchmark Deta	ails 🗧
	0% (BSE 100);	
Debt - 40	% (Crisil Composi	te Bond)
	lodified Durati	-
Debt & M		
	struments :	3.78
œ ,	Asset Allocatio	n 🕨 –
A	pproved (%) Act	ual (%)


$\bigcirc$	ASSCEANOCATION	
	Approved (%)	Actual (%)
Equity	30 - 60	57
Gsec / Debt	20 - 70	38
MMI / Others	00 - 40	5

A P	Performance Meter	
	Balanced Fund (%)	Benchmark (%)
1 month	4.1	5.0
3 months	6.7	6.3
6 months	12.2	12.4
1 year	30.7	31.4
2 years	17.8	18.8
3 years	12.2	12.4
4 years	11.0	11.8
5 years	10.9	12.0
6 years	11.3	11.9
7 years	11.5	11.0
10 years	11.9	11.7
Inception	10.8	10.2
	rmance is not of future perfor	

Portfolio	
Holdings	% to Fund
Equity	57.92
	4.88
Infosys Ltd Reliance Industries Ltd	3.97
ICICI Bank Ltd	
	3.83
Tata Consultancy Services Ltd	3.16
SBI ETF Nifty Bank	2.29
HDFC Bank Ltd	2.22
Kotak Banking ETF - Dividend Payout Option	1.89
Larsen And Toubro Ltd	1.83
ICICI Prudential Bank ETF Nifty Bank Index	1.82
Axis Bank Ltd	1.57
State Bank of India	1.53
S R F Ltd	1.51
Housing Development Finance Corp. Ltd	1.40
Hindustan Unilever Ltd	1.26
ICICI Prudential IT ETF	1.25
Mahindra & Mahindra Ltd	1.18
Maruti Suzuki India Ltd	1.14
UltraTech Cement Ltd	0.99
Dalmia Bharat Limited	0.95
Hindalco Industries Ltd	0.90
Others	18.34
G-Sec	17.08
6.76% GOI - 22.02.2061	2.49
6.67% GOI - 17.12.2050	2.28
6.79% GOI - 15.05.2027	1.77
6.10% GOI - 12.07.2031	1.32
6.42% NABARD - 25.11.2030	1.24
8.15% GOI FCI Bonds - 16.10.22	0.98
7.05% AP SDL 01.09.2035	0.84
8.54% REC - 15.11.2028	0.67
6.79% GOI - 26.12.2029	0.65
6.45% REC - 07.01.2031	0.55
Others	4.28
Corporate Debt	18.60
GOI FRB - 22.09.2033	10.15
7.35% Bajaj Finance Ltd - 10.11.2022	1.01
5.65% Bajaj Finance Ltd - 10.05.2024	0.59
8.56% REC - 29.11.2028	0.58
7.09% HDB Financial services Ltd - 17.04.2023	0.51
5.78% HDFC - 25.11.2025	0.45
7.85% PFC - 03.04.2028	0.40
7.34% PGC - 15.07.2034	0.39
	0.39
5.10% Sundaram Finance - 01.12.2023 7 10% Baiai Finance Ltd - 10.02.2023	
7.10% Bajaj Finance Ltd - 10.02.2023	0.23
	3.93 6.31







## KOTAK OPPORTUNITIES FUND

(ULIF-029-02/10/08-OPPFND-107)

🔮 Market Outlook 💱 Fund Performance 🗳 Contents 🗳 Individual Funds 🗳 Group Funds 🚮 🔇 🔪 🖂

#### Investment Objective

Aims to maximize opportunity for long term capital growth, by holding a significant portion in a diversified and flexible mix of large/medium sized company equities.

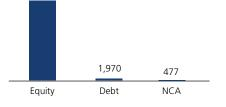
<b>.</b>	Date of Incep	otion
02 <sup>nd</sup> Octo	ber 2008	
₹	AUM (in Lal	khs)
1,01,38	9.34	
₹	NAV	
76.2285	i	
L.	Fund Manag	ger
Equity :	Hemant Kan	nawala
Debt :	Gajendra Ma	anavalan
h _	enchmark D	etails
E B		
		)
	00% (BSE 200)	)
		)
Equity - 1		
Equity - 1	00% (BSE 200) Iodified Dur	

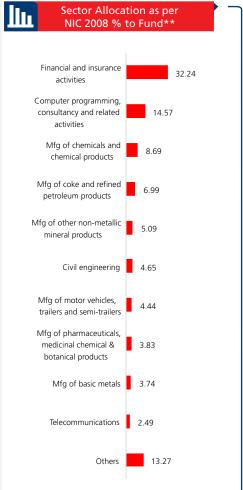
Asset Allocation	
Approved (%)	Actual (%)
75 - 100	98
00 - 25	0
00 - 25	2
	<b>Approved (%)</b> 75 - 100 00 - 25

Performance Meter		Meter
	Opportunities Fund (%)	Benchmark (%)
1 month	5.9	7.4
3 months	11.2	9.8
6 months	18.0	18.8
1 year	52.6	53.7
2 years	26.1	26.6
3 years	14.0	13.6
4 years	12.9	14.3
5 years	13.4	14.4
6 years	13.4	14.0
7 years	13.5	12.5
10 years	14.5	13.6
Inception	17.0	12.6
	ormance is not of future perfor	

🗐 Portfolio		
Holdings	% to Fund	
Equity	97.59	
Infosys Ltd	6.80	
ICICI Bank Ltd	6.18	
Reliance Industries Ltd	5.72	
SBI ETF Nifty Bank	4.18	
Larsen And Toubro Ltd	4.08	
Tata Consultancy Services Ltd	3.95	
HDFC Bank Ltd	3.51	
Kotak Banking ETF - Dividend Payout Option	3.46	
Hindustan Unilever Ltd	2.56	
Bharti Airtel Ltd	2.49	
Bajaj Finance Ltd	2.33	
UltraTech Cement Ltd	2.30	
State Bank of India	2.05	
Hindalco Industries Ltd	1.72	
Maruti Suzuki India Ltd	1.65	
Housing Development Finance Corp. Ltd	1.60	
S R F Ltd	1.58	
Mahindra & Mahindra Ltd	1.52	
ICICI Prudential Bank ETF Nifty Bank Index	1.45	
Sun Pharmaceuticals Ltd	1.38	
Others	37.09	
MMI	1.94	
NCA	0.47	







## **KOTAK AGGRESSIVE GROWTH FUND**

(ULIF-018-13/09/04-AGRGWTFND-107)

🖺 Market Outlook 🖺 Fund Performance 🗳 Contents 🔓 Individual Funds 🗳 Group Funds 🚮 🔇 🔪 🖂

# **kotak** life

#### Investment Objective

Aims for a high level of capital growth by holding a significant portion in large sized company equities.

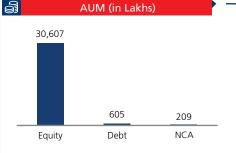
	Date of Incep	otion	-
13 <sup>th</sup> Septe	ember 2004		_
ă	AUM (in Lal	(hc)	• –
31,421.		(113)	
₹	NAV		• -
124.761	9		_
<u>III</u>	Fund Mana	ger	-
Equity :	Rohit Agarw	val	-
		val	-
Equity : Debt :	Rohit Agarw	val anavalan	
Equity : Debt :	Rohit Agarw Gajendra Ma	val anavalan vetails	► -
Equity : Debt : Equity - 1	Rohit Agarw Gajendra Ma enchmark D 00% (BSE 100)	val anavalan v <b>etails</b>	
Equity : Debt : Equity - 1	Rohit Agarw Gajendra Ma enchmark D	val anavalan v <b>etails</b>	
Equity : Debt : Equity - 1	Rohit Agarw Gajendra Ma enchmark D 00% (BSE 100) 10dified Dur	val anavalan v <b>etails</b>	

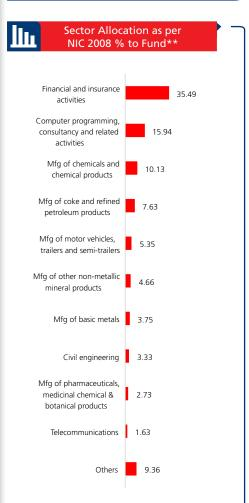
G	Asset Allocation	
	Approved (%)	Actual (%)
Equity	60 - 100	98
Gsec / Debt	00 - 40	0
MMI / Others	00 - 40	2

P 👔	Performance Meter	
	Aggressive Growth Fund (%)	Benchmark (%)
1 month	6.7	7.9
3 months	10.6	9.8
6 months	18.1	18.0
1 year	51.8	51.3
2 years	26.2	24.9
3 years	13.6	13.1
4 years	13.7	13.9
5 years	13.4	14.0
6 years	13.5	13.5
7 years	13.3	11.7
10 years	14.3	13.1
Inception	16.0	13.8
	ormance is not of future perfor	

🗐 Portfolio		
Holdings	% to Fund	
Equity	97.41	
Infosys Ltd	7.62	
Reliance Industries Ltd	7.19	
ICICI Bank Ltd	6.87	
Tata Consultancy Services Ltd	5.41	
SBI ETF Nifty Bank	4.50	
HDFC Bank Ltd	3.72	
Kotak Banking ETF - Dividend Payout Option	3.38	
Larsen And Toubro Ltd	3.33	
ICICI Prudential Bank ETF Nifty Bank Index	2.96	
Housing Development Finance Corp. Ltd	2.87	
Axis Bank Ltd	2.87	
Hindustan Unilever Ltd	2.82	
S R F Ltd	2.73	
State Bank of India	2.72	
UltraTech Cement Ltd	2.27	
Maruti Suzuki India Ltd	2.16	
Mahindra & Mahindra Ltd	1.94	
Asian Paints Ltd	1.83	
Hindalco Industries Ltd	1.78	
ICICI Prudential IT ETF	1.75	
Others	26.69	
MMI	1.93	
NCA	0.67	







### **GUARANTEE FUND**

(ULIF-048-05/02/10-GRTFND-107)

🔮 Market Outlook 🗳 Fund Performance 🗳 Contents 🗳 Individual Funds 🗳 Group Funds 🚮 < 🔪 🖂

#### Investment Objective

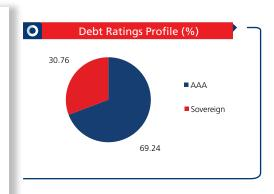
Aims to provide stable, long-term inflation beating growth over medium to long-term and defend capital against short-term capital shocks

	Date of Ince	ption
05 <sup>th</sup> Febr	uary 2010	
₹	AUM (in La	khs)
721.45		
Ŧ	<b>NI AN</b> (	
25.090	NAV	
25.090	5	
Ł	Fund Mana	aer
Equity :	Hemant Ka	J
Debt :	Gajendra N	lanavalan
	Benchmark [	Details
Equity - 3	7.5% (Nifty);	
Debt - 62	.5% (Crisil Com	posite Bond)
Debt - 62	5% (Crisil Com	nposite Bond)
	5% (Crisil Com Modified Du	<u> </u>
Debt & N	Modified Du	ration
Debt & N	Modified Du	<u> </u>
Debt & N	Modified Du	ration 2.47
Debt & N Market In	<b>Aodified Du</b> Aoney nstruments :	ration 2.47

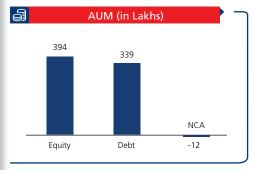
	Approved (%)	Actual (%)
Equity	00 - 75	52
Gsec / Debt	00 - 100	37
MMI / Others	00 - 100	11


Performance Meter		
	Guarantee Fund (%)	Benchmark (%)
1 month	4.4	3.8
3 months	5.9	4.4
6 months	10.8	9.2
1 year	24.7	20.9
2 years	12.4	14.9
3 years	8.6	11.9
4 years	8.6	10.7
5 years	8.7	10.7
6 years	9.0	10.8
7 years	8.2	10.4
10 years	8.6	10.7
Inception	8.3	9.9
	rmance is not of future perfor	

🗐 Portfolio	
Holdings	% to Fund
Equity	54.59
Reliance Industries Ltd	4.83
Infosys Ltd	3.88
HDFC Bank Ltd	3.57
Housing Development Finance Corp. Ltd	2.61
ICICI Bank Ltd	2.58
Tata Consultancy Services Ltd	2.40
Hindustan Unilever Ltd	2.34
Larsen And Toubro Ltd	2.11
I T C Ltd	2.02
Bharti Airtel Ltd	1.92
Asian Paints Ltd	1.39
Maruti Suzuki India Ltd	1.19
UltraTech Cement Ltd	1.16
Sun Pharmaceuticals Ltd	1.12
Axis Bank Ltd	1.05
Bajaj Finance Ltd	1.03
Mahindra & Mahindra Ltd	0.99
Tata Steel Ltd	0.95
Hindalco Industries Ltd	0.86
State Bank of India	0.85
Others	15.75
G-Sec	15.91
1.44% INFLATION INDEX GS 2023	5.73
7.10% PFC - 11.01.2027	1.44
9.72% PN SDL - 28.08.2023	0.63
8.20% GOI - 15.02.22	0.57
8.90% KA SDL - 19.12.2022	0.57
8.30% Fertilizer Co GOI - 07.12.23	0.32
8.58% GJ SDL - 23.01.2023	0.48
8.72% TN SDL -19.09.2026	0.23
8.84% PN SDL - 11.06.2024	0.23
7.04% GJ SDL - 07.08.2026	0.22
Others	
	5.64
Corporate Debt	20.06
7.85% PFC - 03.04.2028	4.41
7.63% PFC - 14.08.2026	2.92
9.30% PGC - 28.06.2024	1.92
9.30% PGC - 28.06.2022	1.81
8.57% REC - 21.12.2024	1.53
9.39% LIC Housing Finance - 23.08.2024 - P - 26.08.15	1.53
9.24% LIC Housing Finance - 30.09.2024	1.53
7.95% REC - 12.03.2027	1.49
7.83% LIC Housing Finance - 25.09.2026 P 26.11.2020	1.45
7.35% Bajaj Finance Ltd - 10.11.2022	1.43
Others	0.04
ММІ	11.09



**kotak** life





## **MONEY MARKET FUND**

(ULIF-041-05/01/10-MNMKKFND-107)

🖺 Market Outlook 💱 Fund Performance 🖺 Contents 🕞 Individual Funds 💱 Group Funds 🚮 🔇 🔪 🖂



#### Investment Objective

Aims to protect your capital and not have downside risks

05 <sup>th</sup> Janu	Date of Ince	ption		Portfolio		O Debt Ra	tings Profile (%)
	uary 2010		Holdings MMI		% to Fund 99.99	3.85	
-			NCA		0.01	10.61	Sovereign
Č	AUM (in La	khs)					
60,169	.56						■A1+
₹	NAV	<b>ر</b>					■ AAA
21.818	4						85.54
ΩL.	Fund Mana						VI (in Lakhs)
Debt :	Gajendra N	lanavalan					
গুৰু	Benchmark I					60,166	
Equity -	0% (NA);						
Debt - 1	00% (CRISIL Lie	luid)					
	Modified Du	ration 7					4
Debt & I		0.13				Debt	NCA
iviai Ket I	istruments .	0.13					
C	Asset Alloc	ation				Sector A NIC 200	Allocation as per
	Approved (%)	Actual (%)				NIC 200	08 % to Fund**
MMI / Others	100	100					
Others							
<i>î</i> -	Performance	Motor				Govt. of India	85.5
तता।	Money	Benchmark					
	Market Fund (%)	(%)					
1 month	0.2	0.3				Circuit and income	
3 months	0.7	0.9				Financial and insurance activities	10.31
6 months	1.5	1.8					
1 year	3.4	3.6					
2 years	4.4	4.5				Electricity, gas, steam	
3 years	5.2	5.5				and air conditioning supply	4.15
1	5.5	5.9					
4 years	5.7	6.1					
4 years 5 years	6.1	6.4					
						Others	0.01
5 years 6 years	6.4	6.7					
5 years 6 years 7 years		6.7 7.3					
5 years	6.4						
5 years 6 years 7 years 10 years Inception	6.4 7.2	7.3					

## **KOTAK DYNAMIC GROWTH FUND**

(ULIF-012-27/06/03-DYGWTFND-107)

📱 Market Outlook 💱 Fund Performance 🖺 Contents 🗳 Individual Funds 🗳 Group Funds 🚮 🔇 🔪 🖂

# **kotak** life

#### Investment Objective

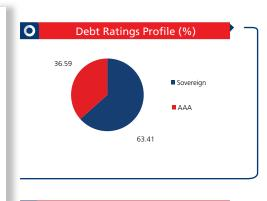
Aims for a high level of capital growth by holding a significant portion in large sized company equities.

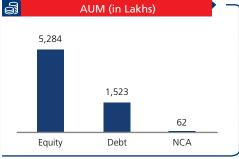
🛗 D	ate of Inception
27 <sup>th</sup> June	2003
Č.	AUM (in Lakhs)
6,868.40	)
₹	NAV
117.5668	3
ж	Fund Manager
Equity :	-
Debt :	Gajendra Manavalan
а́ра́ Во	enchmark Details
Equity - 80	0% (BSE 100);
Debt - 20	% (Crisil Composite Bond)
M	lodified Duration
Debt & M Market In:	oney struments : 4.57
<u>ل</u>	Asset Allocation


G	Asset Allocation		
	Approved (%)	Actual (%)	
Equity	40 - 80	76	
Gsec / Debt	20 - 60	22	
MMI / Others	00 - 40	2	

	Kotak Dynamic Growth Fund (%)	Benchmark (%)
1 month	5.3	6.4
3 months	8.8	8.1
6 months	15.2	15.2
1 year	41.4	41.1
2 years	21.8	21.9
3 years	13.4	12.8
4 years	12.5	13.0
5 years	12.3	13.1
6 years	12.6	12.8
7 years	12.5	11.4
10 years	13.2	12.5
Inception	14.5	13.6

Portfolio		
Holdings	% to Fund	
Equity	76.93	
Infosys Ltd	5.97	
Reliance Industries Ltd	5.28	
ICICI Bank Ltd	5.10	
Tata Consultancy Services Ltd	4.14	
SBI ETF Nifty Bank	3.11	
Kotak Banking ETF - Dividend Payout Option	3.06	
ICICI Prudential Bank ETF Nifty Bank Index	2.87	
HDFC Bank Ltd	2.74	
Larsen And Toubro Ltd	2.41	
Axis Bank Ltd	2.19	
State Bank of India	2.05	
S R F Ltd	1.99	
Housing Development Finance Corp. Ltd	1.84	
Hindustan Unilever Ltd	1.67	
ICICI Prudential IT ETF	1.65	
Maruti Suzuki India Ltd	1.60	
Mahindra & Mahindra Ltd	1.44	
Dalmia Bharat Limited	1.31	
UltraTech Cement Ltd	1.30	
Hindalco Industries Ltd	1.20	
Others	24.04	
G-Sec	14.71	
7.59% GOI - 11.01.2026	1.56	
6.22% GOI - 16.03.2035	1.56	
7.16% GOI - 20.09.2050	1.32	
5.22% GOI - 15.06.2025	1.03	
8.17% GOI - 01.12.2044	0.90	
6.79% GOI - 15.05.2027	0.82	
6.65% Fertilizer Co GOI - 29.01.23	0.75	
5.63% GOI - 12.04.2026	0.73	
8.30% GOI - 02.07.2040	0.66	
8.70% REC - 28.09.2028	0.65	
Others	4.73	
Corporate Debt	6.96	
7.20% HDFC - 13.04.2023	5.54	
8.56% REC - 29.11.2028	0.48	
8.65% PFC - 28.12.2024	0.48	
9.02% REC - 19.11.2022	0.31	
9.75% REC - 11.11.2021.	0.15	
MMI	0.51	
NCA	0.90	







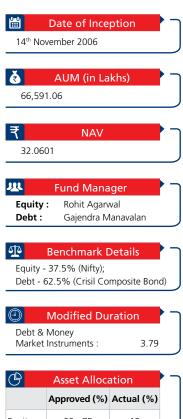
## DYNAMIC FLOOR FUND

(ULIF-028-14/11/06-DYFLRFND-107)

္ခိ Market Outlook 🔓 Fund Performance 🔓 Contents 🗳 Individual Funds 🗳 Group Funds 🚮 🔍 📡 🖂

#### Investment Objective

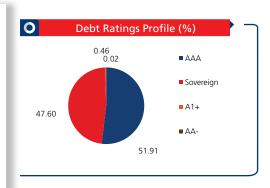
Aims to provide you with stable long-term inflation beating growth over medium to long-term and defend your capital against short-term capital shocks.



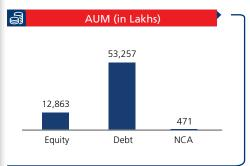
	Approved (%)	Actual (%)
Equity	00 - 75	19
Gsec / Debt	00 - 100	76
MMI / Others	00 - 40	6

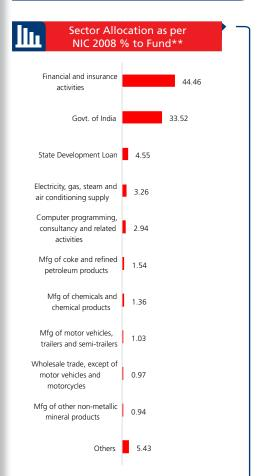
Performance Meter		
	Dynamic Floor Fund (%)	Benchmark (%)
1 month	1.9	3.8
3 months	2.7	4.4
6 months	5.8	9.2
1 year	10.2	20.9
2 years	3.1	14.9
3 years	4.0	11.9
4 years	4.1	10.7
5 years	5.1	10.7
6 years	6.4	10.8
7 years	5.9	10.4
10 years	6.8	10.7
Inception	8.2	9.5

Portfolio	
Holdings	% to Fund
Equity	19.32
Infosys Ltd	1.39
ICICI Bank Ltd	1.32
Reliance Industries Ltd	1.29
Tata Consultancy Services Ltd	1.06
SBI ETF Nifty Bank	0.83
ICICI Prudential Bank ETF Nifty Bank Index	0.78
HDFC Bank Ltd	0.76
Kotak Banking ETF - Dividend Payout Option	0.70
Larsen And Toubro Ltd	0.60
Axis Bank Ltd	0.60
State Bank of India	0.55
S R F Ltd	0.47
Maruti Suzuki India Ltd	0.41
Mahindra & Mahindra Ltd	0.38
Housing Development Finance Corp. Ltd	0.37
UltraTech Cement Ltd	0.33
Hindalco Industries Ltd	0.32
Bharti Airtel Ltd	0.32
Hindustan Unilever Ltd	0.32
Dalmia Bharat Limited	0.31
Others	6.19
G-Sec	27.89
6.79% GOI - 26.12.2029	3.94
6.76% GOI - 22.02.2061	3.53
6.79% GOI - 15.05.2027	2.36
6.10% GOI - 12.07.2031	2.05
8.54% REC - 15.11.2028	1.98
6.67% GOI - 17.12.2050	1.70
1.44% INFLATION INDEX GS 2023	1.28
7.05% AP SDL 01.09.2035	1.27
6.45% REC - 07.01.2031	0.96
7.69% GOI - 17.06.2043	0.65
Others	8.18
Corporate Debt	42.19
GOI FRB - 22.09.2033	15.73
6.99% IRFC - 04.06.2041	2.15
5.78% HDFC - 25.11.2025	1.89
8.56% REC - 29.11.2028	1.81
8.55% HDFC - 27.03.2029	1.73
7.85% PFC - 03.04.2028	1.32
5.65% Bajaj Finance Ltd - 10.05.2024	0.99
7.35% Bajaj Finance Ltd - 10.11.2022	0.85
7.09% HDB Financial services Ltd - 17.04.2023	0.73
7.50% Sundaram Finance - 07.11.2022	0.61
Others	14.37
ммі	9.89
NCA	0.71



**kotak** life





### **KOTAK DYNAMIC BALANCED FUND**

(ULIF-009-27/06/03-DYBALFND-107)

🔮 Market Outlook 🗳 Fund Performance 🗳 Contents 🗳 Individual Funds 🗳 Group Funds 🚮 🔇 🗩 🖂

# **kotak** life

#### Investment Objective

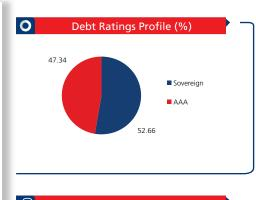
Aims for moderate growth by holding a diversified mix of equities and fixed interest instruments.

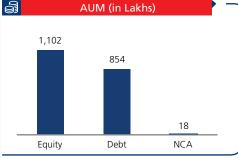
E	Date of Inception
27 <sup>th</sup> June	
٤	AUM (in Lakhs)
1,974.0	7
₹	NAV
89.0888	
ШL	Fund Manager
Equity :	Hemant Kanawala
Debt :	Gajendra Manavalan
ATA B	enchmark Details
	0% (BSE 100);
	% (Crisil Composite Bond)
	lodified Duration
Debt & M	
iviarket In	struments : 2.12
	Asset Allocation


🕒 Asset Allocation		
	Approved (%)	Actual (%)
Equity	30 - 60	59
Gsec / Debt	20 - 70	34
MMI / Others	00 - 40	7

Performance Meter		
	Dynamic Balanced Fund (%)	Benchmark (%)
1 month	4.2	5.0
3 months	6.1	6.3
6 months	10.3	12.4
1 year	25.1	31.4
2 years	14.6	18.8
3 years	10.2	12.4
4 years	9.5	11.8
5 years	9.7	12.0
6 years	10.3	11.9
7 years	10.6	11.0
10 years	11.4	11.7
Inception	12.8	12.1

🛑 Portfolio	
Holdings	% to Fund
Equity	55.81
ICICI Bank Ltd	4.62
Infosys Ltd	4.30
HDFC Bank Ltd	3.94
Reliance Industries Ltd	3.67
SBI ETF Nifty Bank	2.67
Tata Consultancy Services Ltd	2.66
Larsen And Toubro Ltd	2.66
Hindustan Unilever Ltd	1.80
Asian Paints Ltd	1.78
Bharti Airtel Ltd	1.59
UltraTech Cement Ltd	1.58
Kotak Banking ETF - Dividend Payout Option	1.49
Housing Development Finance Corp. Ltd	1.33
ITCLtd	1.10
Max Financial Services Ltd	1.07
Bajaj Finance Ltd	1.07
Axis Bank Ltd	1.00
Bharat Petroleum Corporation Ltd	1.00
Shree Cement Ltd	0.99
Dr Reddys Laboratories Ltd	0.95
Others	14.54
G-Sec	22.79
6.18% GOI - 04.11.2024	18.43
8.15% GOI FCI Bonds - 16.10.22	1.32
1.44% INFLATION INDEX GS 2023	0.86
6.67% GOI - 17.12.2050	0.28
6.45% GOI - 07.10.2029	0.25
8.30% Fertilizer Co GOI - 07.12.23	0.13
6.97% GOI - 06.09.2026	
	0.09
9.18% PN SDL - 09.11.2021	0.09
8.72% TN SDL -19.09.2026	0.06
6.65% Fertilizer Co GOI - 29.01.23	0.05
Others	1.36
	10.10
7.20% HDFC - 13.04.2023	4.16
8.56% REC - 29.11.2028	1.12
7.85% PFC - 03.04.2028	1.08
8.85% PGC - 19.10.2025	0.70
8.57% REC - 21.12.2024	0.56
9.39% LIC Housing Finance - 23.08.2024 - P - 26.08.15	0.56
9.75% REC - 11.11.2021.	0.51
10.08% IOT Utkal Energy Services Limited - 20.03.2026	0.35
10.08% IOT Utkal Energy Services Limited - 20.03.2025	0.29
10.08% IOT Utkal Energy Services Limited - 20.03.2024	0.28
Others	0.50
MMI	10.38







## DYNAMIC BOND FUND

(ULIF-015-15/04/04-DYBNDFND-107)

📱 Market Outlook 🖺 Fund Performance 📲 Contents 🗣 Individual Funds 🗳 Group Funds 🚮 🔍 🔪 🖂

#### Investment Objective

Aims to preserve capital and minimize downside risk, with investment in debt and government instruments.

D	ate of Inception	
15 <sup>th</sup> April	2004	
٨.	AUM (in Lakhs)	
1,82,024	1.39	
₹	NAV	
41.5607		
ж	Fund Manager	
Debt :	Gajendra Manavalan	
		1
ata Be	enchmark Details	
Debt - 100	0% (Crisil Composite Bond)	
(1)	lodified Duration	

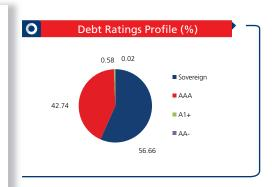
Debt & Money	
Market Instruments :	

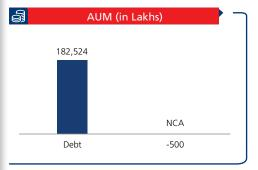
3.85

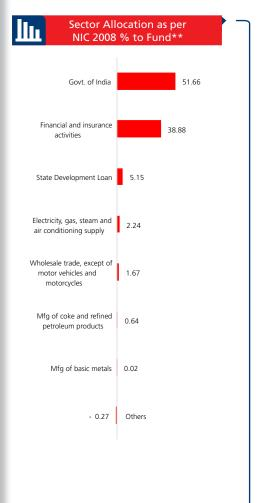
C	Asset Allocation	
	Approved (%)	Actual (%)
Gsec	00 - 75	64
Debt	25 - 100	28
MMI / Others	00 - 40	8

Performance Meter		
	Dynamic Bond Fund (%)	Benchmark (%)
1 month	1.0	0.9
3 months	1.0	1.2
6 months	3.4	4.2
1 year	5.0	5.5
2 years	7.6	8.2
3 years	10.2	9.9
4 years	7.5	7.6
5 years	7.6	7.9
6 years	8.4	8.5
7 years	9.0	9.0
10 years	8.9	8.7
Inception	8.5	7.0

Portfolio	
Holdings	% to Fund
G-Sec	36.42
6.76% GOI - 22.02.2061	5.84
6.67% GOI - 17.12.2050	5.04
6.79% GOI - 15.05.2027	4.94
6.10% GOI - 12.07.2031	2.64
7.05% AP SDL 01.09.2035	2.12
6.79% GOI - 26.12.2029	2.01
8.54% REC - 15.11.2028	1.82
6.45% REC - 07.01.2031	1.52
1.44% INFLATION INDEX GS 2023	1.01
7.37% GOI - 16.04.2023	0.80
Others	8.67
Corporate Debt	52.97
GOI FRB - 22.09.2033	25.22
7.35% Bajaj Finance Ltd - 10.11.2022	2.19
5.78% HDFC - 25.11.2025	1.65
8.55% HDFC - 27.03.2029	1.57
8.56% REC - 29.11.2028	1.44
7.09% HDB Financial services Ltd - 17.04.2023	1.29
5.65% Bajaj Finance Ltd - 10.05.2024	1.28
5.10% Sundaram Finance - 01.12.2023	1.26
7.25% HDFC - 17.06.2030	1.19
6.99% HDFC - 13.02.2023	1.07
Others	14.82
MMI	10.88
NCA	-0.27







\*\*NIC 2008 - Industrial sector as defined under National Industrial Classification 2008.

# **kotak** life

### **KOTAK DYNAMIC GILT FUND**


(ULIF-006-27/06/03-DYGLTFND-107)

🖇 Market Outlook 🗳 Fund Performance 🗳 Contents 🗳 Individual Funds 🗳 Group Funds 🚮 🔇 🔪 🖂



#### Investment Objective

Aims to preserve your capital and minimize your downside risk, with investment in debt and government instruments.



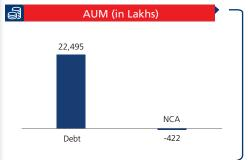
	Modified Dura	tion
Debt	& Money	
Mark	et Instruments :	4.00

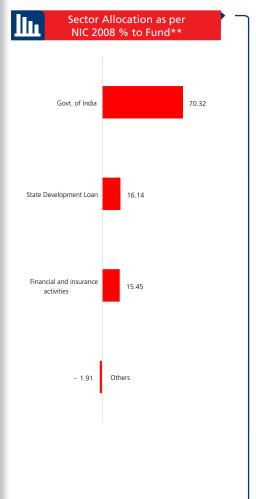
P	Asset Allocation		
	Approved (%)	Actual (%)	
Gsec	80 - 100	86	
MMI / Others	00 - 40	14	

Performance Meter		
	Dynamic Gilt Fund (%)	Benchmark (%)
1 month	1.0	1.0
3 months	0.9	1.3
6 months	2.9	3.7
1 year	4.5	5.4
2 years	6.8	7.4
3 years	10.0	10.2
4 years	7.3	7.9
5 years	7.5	8.0
6 years	8.4	8.8
7 years	9.1	9.3
10 years	8.8	9.1
Inception	7.6	7.8
Past performance is not necessarily indicative of future performance		

Portfolio	
Holdings	% to Fund
G-Sec	61.89
6.79% GOI - 15.05.2027	9.89
6.67% GOI - 17.12.2050	8.54
7.17% GOI - 08.01.2028	4.23
6.76% GOI - 22.02.2061	4.00
7.05% AP SDL 01.09.2035	3.37
6.84% GOI - 19.12.2022	3.29
7.69% GOI - 17.06.2043	3.29
8.15% GOI - 24.11.2026	2.14
8.15% GOI FCI Bonds - 16.10.22	1.80
6.97% KA SDL - 26.02.2028	1.66
Others	19.69
Corporate Debt	24.58
GOI FRB - 22.09.2033	24.58
ММІ	15.45
NCA	-1.91







### **KOTAK DYNAMIC FLOATING RATE FUND**

(ULIF-020-07/12/04-DYFLTRFND-107)

📱 Market Outlook 🗣 Fund Performance 🗣 Contents 🗣 Individual Funds 🗳 Group Funds 🚮 🔇 🔪 🖂



#### Investment Objective

Aims to preserve capital and minimize downside risk, with investment in debt and government instruments.

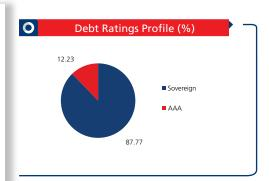
data		_
	Date of Inception	ך
07 <sup>th</sup> Dece	mber 2004	
₹	AUM (in Lakhs)	ר
2,042.4	8	J
₹	NAV	ר 📘
31.5599	)	J
भा	Fund Manager	ר 🕨
Debt :	Gajendra Manavalan	
B	enchmark Details	ך 📘
Debt - 10	0% (CRISIL Liquid)	
		_

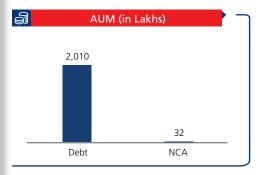
$\bigcirc$	Modified Dura	ation
Debt	& Money	
Marl	et Instruments :	1.34

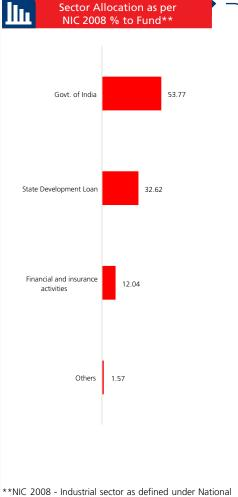
œ	Asset Allocation		
	Approved (%)	Actual (%)	
Gsec	00 - 75	62	
Debt	25 - 100	31	
MMI / Others	00 - 40	8	

Performance Meter		
	Dynamic Floating Rate Fund (%)	Benchmark (%)
1 month	0.5	0.3
3 months	1.1	0.9
6 months	2.4	1.8
1 year	3.7	3.6
2 years	5.0	4.5
3 years	6.2	5.5
4 years	5.4	5.9
5 years	5.8	6.1
6 years	6.1	6.4
7 years	6.5	6.7
10 years	7.5	7.3
Inception	7.1	6.9
Past performance is not necessarily indicative of future performance		

Portfolio	
Holdings	% to Fund
G-Sec	61.17
6.84% GOI - 19.12.2022	15.24
9.37% MAH SDL - 04.12.2023	12.63
5.15% GOI - 09.11.2025	8.26
7.20% MH SDL -09.08.2027	3.55
8.84% PN SDL - 11.06.2024	2.75
8.51% PN SDL - 10.04.2023	2.34
9.65% TN SDL - 12.03.2024	1.98
8.92% RJ SDL - 21.11.2022	1.97
8.39% RJ SPL SDL - 15.03.2022	1.96
8.85% TN SDL - 17.10.2022	1.86
Others	8.62
Corporate Debt	30.17
GOI FRB - 07.11.2024	24.24
HDB Financial services Ltd FBIL MIBOR 3M - 20.10.2022	4.94
GOI FRB - 22.09.2033	1.00
MMI	7.10
NCA	1.57







## KOTAK GUARANTEED GROWTH FUND

(ULIF-013-27/06/03-GRTGWTFND-107)

🔓 Market Outlook 🔓 Fund Performance 🔓 Contents 🗳 Individual Funds 🗳 Group Funds 🚮 🔇 🔪 🖂



#### Investment Objective

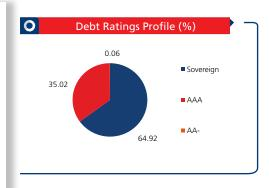
Aims for a high level of capital growth by holding a significant portion in large sized company equities.

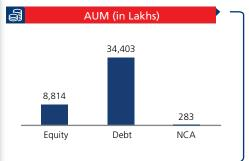
🛗 Date of Inception
27 <sup>th</sup> June 2003
👌 🛛 AUM (in Lakhs)
43,500.35
₹ NAV
67.9320
)
👭 Fund Manager
<b>Equity :</b> Rohit Agarwal <b>Debt :</b> Gajendra Manavalan
💁 Benchmark Details
Equity - 40% (BSE 100); Debt - 60% (Crisil Composite Bond)
Modified Duration
Debt & Money
Market Instruments : 2.44
C Asset Allocation
Approved (%) Actual (%)


$\smile$		
	Approved (%)	Actual (%)
Equity	00 - 80	20
Gsec / Debt	20 - 60	48
MMI / Others	00 - 40	32

Performance Meter		
	Guaranteed Growth Fund (%)	Benchmark (%)
1 month	1.7	3.6
3 months	2.8	4.6
6 months	5.7	9.6
1 year	10.1	22.3
2 years	-0.1	15.4
3 years	0.6	11.8
4 years	2.2	10.5
5 years	3.8	10.7
6 years	5.4	10.9
7 years	6.4	10.5
10 years	7.8	10.8
Inception	11.1	11.4
Past performance is not necessarily indicative of future performance		

Portfolio	
Holdings	% to Fund
Equity	20.26
Infosys Ltd	1.51
ICICI Bank Ltd	1.45
Reliance Industries Ltd	1.42
Tata Consultancy Services Ltd	1.13
ICICI Prudential Bank ETF Nifty Bank Index	0.88
SBI ETF Nifty Bank	0.85
Kotak Banking ETF - Dividend Payout Option	0.76
HDFC Bank Ltd	0.72
Larsen And Toubro Ltd	0.63
Axis Bank Ltd	0.62
State Bank of India	0.56
Maruti Suzuki India Ltd	0.48
S R F Ltd	0.47
Mahindra & Mahindra Ltd	0.44
Housing Development Finance Corp. Ltd	0.43
UltraTech Cement Ltd	0.40
Dalmia Bharat Limited	0.32
Somany Ceramics Ltd	0.31
Hindustan Unilever Ltd	0.30
Hindalco Industries Ltd	0.29
Others	6.29
G-Sec	21.49
1.44% INFLATION INDEX GS 2023	2.81
6.79% GOI - 15.05.2027	2.21
6.67% GOI - 17.12.2050	1.94
6.85% NABARD - 21.03.2031	1.41
8.54% REC - 15.11.2028	1.27
7.88% GOI - 19.03.2030	1.22
7.05% AP SDL 01.09.2035	0.95
6.76% GOI - 22.02.2061	0.82
8.24% NABARD - 22.03.2029	0.71
7.69% GOI - 17.06.2043	0.69
Others	7.46
Corporate Debt	22.83
GOI FRB - 22.09.2033	4.09
8.56% REC - 29.11.2028	1.40
8.55% HDFC - 27.03.2029	1.31
7.85% PFC - 03.04.2028	0.90
5.65% Bajaj Finance Ltd - 10.05.2024	0.68
7.25% HDFC - 17.06.2030	0.59
5.78% HDFC - 25.11.2025	0.59
7.50% Sundaram Finance - 07.11.2022	0.57
10.08% IOT Utkal Energy Services Limited -	
20.03.2025	0.52
5.10% Sundaram Finance - 01.12.2023	0.51
	0.51 11.68 <b>34.77</b>







## KOTAK GUARANTEED BALANCED FUND

(ULIF-010-27/06/03-GRTBALFND-107)

📱 Market Outlook 🗣 Fund Performance 🗣 Contents 🗳 Individual Funds 🗳 Group Funds 🚮 🔇 🔪 🖂



#### Investment Objective

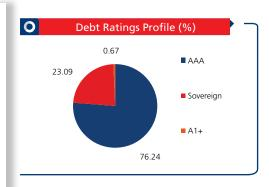
Aims for moderate growth by holding a diversified mix of equities and fixed interest instruments.

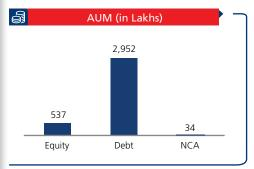
🛗 C	Date of Incep	tion
27 <sup>th</sup> June	2003	
₹	AUM (in Lak	hs)
3,521.8	7	
₹	NAV	-
61.4293	i	
<del>Ш</del>	Fund Manag	er
Equity : Debt :	Rohit Agarwa Gajendra Mar	
	enchmark De	
1 2	0% (BSE 100); % (Crisil Compo	site Bond)
5651 70	/o (crisii compe	Joice Doridy
	lodified Dura	ation
Debt & M	loney	
Market In	struments :	3.43
Ċ	Asset Allocat	ion
A	pproved (%) A	ctual (%)

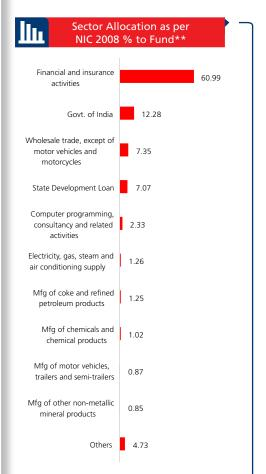
	Approved (%)	Actual (%)
Equity	00 - 60	15
Gsec / Debt	20 - 70	66
MMI / Others	00 - 40	19

A P	Performance Meter	
	Guaranteed Balanced Fund (%)	Benchmark (%)
1 month	1.5	3.0
3 months	2.4	3.7
6 months	5.5	8.2
1 year	9.3	17.9
2 years	1.7	13.7
3 years	2.6	11.4
4 years	3.4	9.9
5 years	4.8	10.1
6 years	6.2	10.4
7 years	7.1	10.2
10 years	8.1	10.3
Inception	10.5	10.4
Past performance is not necessarily indicative of future performance		

Portfolio	
Holdings	% to Fund
Equity	15.24
Infosys Ltd	1.18
ICICI Bank Ltd	1.08
Reliance Industries Ltd	0.96
Tata Consultancy Services Ltd	0.83
SBI ETF Nifty Bank	0.66
ICICI Prudential Bank ETF Nifty Bank Index	0.59
Kotak Banking ETF - Dividend Payout Option	0.57
HDFC Bank Ltd	0.54
Larsen And Toubro Ltd	0.34
Axis Bank Ltd	0.47
Maruti Suzuki India Ltd	
	0.34
UltraTech Cement Ltd	0.33
Mahindra & Mahindra Ltd	0.32
Housing Development Finance Corp. Ltd	0.30
S R F Ltd	0.29
Hindustan Unilever Ltd	0.27
Hindalco Industries Ltd	0.27
State Bank of India	0.27
Shree Cement Ltd	0.25
Dalmia Bharat Limited	0.25
Others	5.00
G-Sec	28.69
8.54% REC - 15.11.2028	3.14
6.79% GOI - 15.05.2027	2.60
6.67% GOI - 17.12.2050	2.09
8.24% NABARD - 22.03.2029	1.56
1.44% INFLATION INDEX GS 2023	1.55
7.69% GOI - 17.06.2043	1.54
7.43% NABARD - 31.01.2030	1.48
6.45% REC - 07.01.2031	1.39
7.05% AP SDL 01.09.2035	1.16
7.65% RJ SDL - 29.11.2027	0.79
Others	11.38
Corporate Debt	36.66
7.25% HDFC - 17.06.2030	2.53
8.56% REC - 29.11.2028	2.20
8.55% HDFC - 27.03.2029	2.18
7.85% PFC - 03.04.2028	1.81
10.08% IOT Utkal Energy Services Limited - 20.03.2023	1.59
10.08% IOT Utkal Energy Services Limited - 20.03.2024	1.50
GOI FRB - 22.09.2033	1.49
7.09% HDB Financial services Ltd - 17.04.2023	1.47
7.35% Bajaj Finance Ltd - 10.11.2022	1.47
10.08% IOT Utkal Energy Services Limited - 20.03.2026	1.35
Others	19.06
MMI	18.45
NCA	0.96







## PENSION CLASSIC OPPORTUNITIES FUND


(ULIF-042-07/01/10-PNCLAOPFND-107)

📱 Market Outlook 🖺 Fund Performance 🔓 Contents 🖺 Individual Funds 🗳 Group Funds 🚮 🔇 🔪 🖂



#### Investment Objective

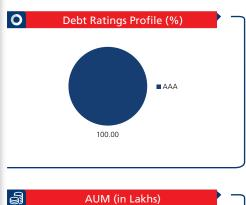
Aims to maximize opportunity for long term capital growth by holding significant portions in a diversified and flexible mix of large/medium sized stocks.



C	Asset Allocation	
	Approved (%)	Actual (%)
Equity	75 - 100	85
Gsec / Debt	00 - 25	0
MMI / Others	00 - 25	15

Performance Meter		
	Pension Classic Opportunities Fund (%)	Benchmark (%)
1 month	7.1	7.4
3 months	7.8	9.8
6 months	12.1	18.8
1 year	37.8	53.7
2 years	20.3	26.6
3 years	10.8	13.6
4 years	10.8	14.3
5 years	11.8	14.4
6 years	12.2	14.0
7 years	12.6	12.5
10 years	14.1	13.6
Inception	12.9	10.9
Past performance is not necessarily indicative of future performance		

🗐 Portfolio		
Holdings	% to Fund	
Equity	88.26	
Infosys Ltd	8.38	
Reliance Industries Ltd	7.51	
ICICI Bank Ltd	6.61	
Tata Consultancy Services Ltd	5.84	
HDFC Bank Ltd	5.70	
SBI ETF Nifty Bank	4.97	
Hindustan Unilever Ltd	4.34	
Housing Development Finance Corp. Ltd	4.28	
Larsen And Toubro Ltd	4.25	
I T C Ltd	3.57	
Bharti Airtel Ltd	3.13	
ICICI Prudential Bank ETF Nifty Bank Index	2.97	
Bajaj Finance Ltd	2.78	
Kotak Banking ETF - Dividend Payout Option	2.46	
UltraTech Cement Ltd	2.18	
Maruti Suzuki India Ltd	2.10	
Axis Bank Ltd	1.96	
Mahindra & Mahindra Ltd	1.64	
Britannia Industries Ltd	1.54	
Dr Reddys Laboratories Ltd	1.54	
Others	10.51	
Corporate Debt	0.01	
5.50% Britannia Industries Ltd - 03.06.2024	0.01	
MMI	11.69	
NCA	0.04	







## **KOTAK PENSION OPPORTUNITIES FUND**


(ULIF-032-17/07/09-PNOPPFND-107)

🔮 Market Outlook 🗳 Fund Performance 🗳 Contents 🗳 Individual Funds 🗳 Group Funds 🕋 🔇 🔪 🖂



#### Investment Objective

Aims to maximize opportunity for long term capital growth by holding significant portions in a diversified and flexible mix of large/medium sized stocks

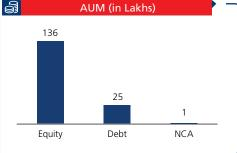


C	Asset Allocation	
	Approved (%)	Actual (%)
Equity	75 - 100	84
Gsec / Debt	00 - 25	0
MMI / Others	00 - 25	16

Performance Meter		
	Pension Opportunities Fund (%)	Benchmark (%)
1 month	7.1	7.4
3 months	8.3	9.8
6 months	13.3	18.8
1 year	39.7	53.7
2 years	21.6	26.6
3 years	11.4	13.6
4 years	11.0	14.3
5 years	11.8	14.4
6 years	12.0	14.0
7 years	12.3	12.5
10 years	13.6	13.6
Inception	12.2	12.1
Past performance is not necessarily indicative of future performance		

Portfolio		
Holdings	% to Fund	
Equity	83.74	
Reliance Industries Ltd	6.93	
Infosys Ltd	6.72	
HDFC Bank Ltd	5.40	
ICICI Bank Ltd	5.39	
Tata Consultancy Services Ltd	4.17	
SBI ETF Nifty Bank	4.03	
Larsen And Toubro Ltd	3.81	
Hindustan Unilever Ltd	3.78	
Housing Development Finance Corp. Ltd	3.70	
Bajaj Finance Ltd	3.05	
Bharti Airtel Ltd	2.95	
Asian Paints Ltd	2.60	
Maruti Suzuki India Ltd	2.36	
Mahindra & Mahindra Ltd	2.07	
UltraTech Cement Ltd	1.88	
State Bank of India	1.84	
Kotak Banking ETF - Dividend Payout Option	1.83	
Axis Bank Ltd	1.81	
Dr Reddys Laboratories Ltd	1.74	
Titan Industries Ltd	1.59	
Others	16.10	
Corporate Debt	0.01	
5.50% Britannia Industries Ltd - 03.06.2024	0.01	
MMI	15.37	
NCA	0.88	







## PENSION FRONTLINE EQUITY FUND

(ULIF-044-11/01/10-PNFRLEQFND-107)

📱 Market Outlook 🔓 Fund Performance 🗳 Contents 🗳 Individual Funds 🗳 Group Funds 🚮 🔍 📡 🖂

# **kotak** life

#### Investment Objective

Aims for a high level of capital growth by holding a significant portion in large sized company equities.

🛗 D	ate of Inception	ר 🛉
11 <sup>th</sup> Janua	ary 2010	J
~		
₹	AUM (in Lakhs)	ך
562.44		
1	NAV	ך א
40.6746		
<del>Ж</del>	Fund Manager	ך
Equity :	Hemant Kanawala	
Debt :	Gajendra Manavalan	
а В	enchmark Details	<b>ר</b>
Equity - 1	00% (BSE 100)	
		_
O	lodified Duration	ר 📘
	0001	

Debt & Money Market Instruments :

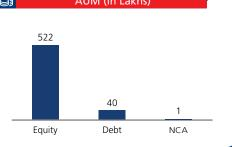
œ	Asset Allocation	
	Approved (%)	Actual (%)
Equity	60 - 100	92
Gsec / Debt	00 - 40	0
MMI / Others	00 - 40	8

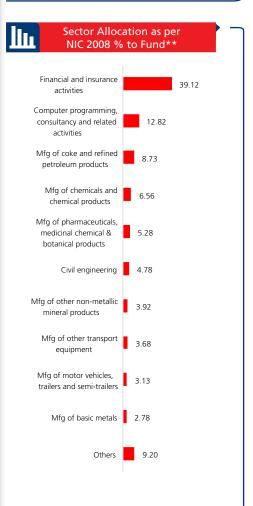
0.01

л Р	Performance Meter	
	Pension Frontline Equity Fund (%)	Benchmark (%)
1 month	7.4	7.9
3 months	8.5	9.8
6 months	14.3	18.0
1 year	43.0	51.3
2 years	23.5	24.9
3 years	12.6	13.1
4 years	12.8	13.9
5 years	12.7	14.0
6 years	13.1	13.5
7 years	13.1	11.7
10 years	14.2	13.1
Inception	12.8	10.5
	rmance is not of future perfor	

🗐 Portfolio		
Holdings	% to Fund	
Equity	92.74	
Infosys Ltd	6.99	
ICICI Bank Ltd	6.40	
Reliance Industries Ltd	6.15	
HDFC Bank Ltd	5.19	
Larsen And Toubro Ltd	4.78	
SBI ETF Nifty Bank	4.64	
Tata Consultancy Services Ltd	4.33	
Axis Bank Ltd	4.10	
Hindustan Unilever Ltd	3.78	
Bajaj Finance Ltd	3.26	
Hindalco Industries Ltd	2.78	
Asian Paints Ltd	2.78	
Bharti Airtel Ltd	2.76	
Titan Industries Ltd	2.69	
Bharat Petroleum Corporation Ltd	2.58	
I T C Ltd	2.49	
ICICI Prudential Bank ETF Nifty Bank Index	2.19	
Kotak Banking ETF - Dividend Payout Option	2.17	
Eicher Motors Ltd	2.14	
Cipla Ltd	2.07	
Others	18.47	
Corporate Debt	0.01	
5.50% Britannia Industries Ltd - 03.06.2024	0.01	
MMI	7.11	
NCA	0.14	







## PENSION GUARANTEE FUND

(ULIF-038-21/12/09-PNGRTFND-107)

🔓 Market Outlook 🔓 Fund Performance 🗳 Contents 🗳 Individual Funds 🗳 Group Funds 🚮 🔇 🔪 🖂

#### Investment Objective

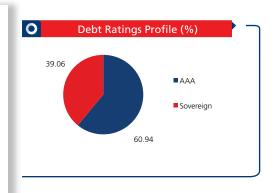
Aims to provide stable, long-term inflation beating growth over medium to long-term and defend capital against short-term capital shocks

🛗 Date of Inception
21 <sup>st</sup> December 2009
💰 AUM (in Lakhs)
2,061.89
3
24.4845
Rund Manager
Equity : Hemant Kanawala Debt : Gajendra Manavalan
Benchmark Details
Equity - 37.5% (Nifty);
Debt - 62.5% (Crisil Composite Bond)
Modified Duration
Debt & Money
Market Instruments : 2.39
Asset Allocation
Approved (%) Actual (%)

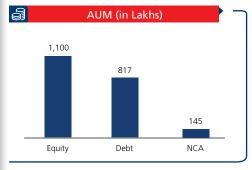
	Approved (%)	Actual (%)
Equity	00 - 75	60
Gsec / Debt	00 - 100	33
MMI / Others	00 - 100	7


Performance Meter		Meter
	Pension Guarantee Fund (%)	Benchmark (%)
1 month	4.8	3.8
3 months	6.2	4.4
6 months	11.4	9.2
1 year	25.6	20.9
2 years	13.6	14.9
3 years	9.4	11.9
4 years	9.1	10.7
5 years	9.2	10.7
6 years	9.4	10.8
7 years	8.5	10.4
10 years	8.9	10.7
Inception	8.0	9.7

Portfolio		
Holdings	% to Fund	
Equity	53.34	
Reliance Industries Ltd	4.72	
Infosys Ltd	3.79	
HDFC Bank Ltd	3.48	
Housing Development Finance Corp. Ltd	2.55	
ICICI Bank Ltd	2.51	
Tata Consultancy Services Ltd	2.35	
Hindustan Unilever Ltd	2.29	
Larsen And Toubro Ltd	2.06	
I T C Ltd	1.97	
Bharti Airtel Ltd	1.87	
Asian Paints Ltd	1.36	
Maruti Suzuki India Ltd	1.16	
UltraTech Cement Ltd	1.14	
Sun Pharmaceuticals Ltd	1.09	
Axis Bank Ltd	1.02	
Bajaj Finance Ltd	1.01	
Mahindra & Mahindra Ltd	0.97	
Tata Steel Ltd	0.92	
Hindalco Industries Ltd	0.84	
State Bank of India	0.83	
Others	15.42	
G-Sec	17.55	
1.44% INFLATION INDEX GS 2023	5.61	
9.72% PN SDL - 28.08.2023	0.67	
8.90% KA SDL - 19.12.2022	0.56	
8.09% REC - 21.03.2028	0.53	
8.05% REC - 27.03.2028 8.06% REC - 27.03.2028	0.53	
7.60% PFC - 20.02.2027	0.52	
7.10% PFC - 20.02.2027 7.10% PFC - 11.01.2027		
8.30% Fertilizer Co GOI - 07.12.23	0.50	
8.13% GOI - 22.06.2045	0.43	
6.67% GOI - 17.12.2050	0.32	
Others	7.40	
Corporate Debt	14.09	
8.57% REC - 21.12.2024	1.07	
7.70% REC - 10.12.2027	1.04	
8.83% EXIM- 09.01.2023	1.02	
7.83% LIC Housing Finance - 25.09.2026 P 26.11.2020	1.02	
6.73% IRFC - 06.07.2035	0.94	
8.85% PGC - 19.10.2021	0.61	
9.09% IRFC - 29.03.2026	0.55	
8.95% PFC - 10.10.2028	0.55	
9.34% REC - 25.08.2024	0.54	
8.63% REC - 25.08.2028	0.54	
Others	6.23	
ММІ	8.00	
NCA	7.02	



kotak life





## **KOTAK PENSION GROWTH FUND**

(ULIF-030-07/01/09-PNGWTFND-107)

📱 Market Outlook 🗣 Fund Performance 🗣 Contents 🗣 Individual Funds 🗳 Group Funds 🚮 🔇 🔪 🖂

# **kotak** life

#### Investment Objective

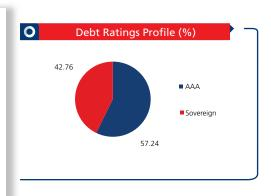
Aims for a high level of capital growth by holding a significant portion in large sized company equities.

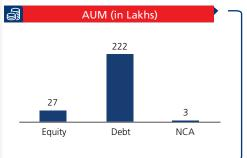
oate of Incepti	on
ary 2009	
AUM (in Lakh	s)
NAV	
Fund Manage	r 🛃
Hemant Kanaw Gajendra Mana	
	ails
. ,,	ite Bond)
lodified Durat	ion
oney	2.07
	AUM (in Lakh NAV Fund Manage Hemant Kanaw

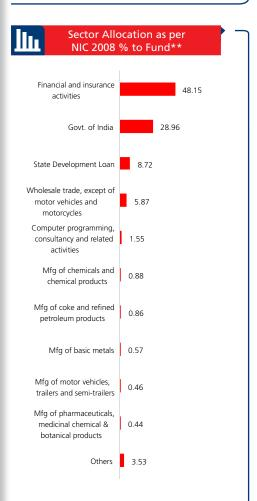
Ð	Asset Allocation		
	Approved (%)	Actual (%)	
Equity	00 - 80	10	
Gsec / Debt	20 - 60	53	
MMI / Others	00 - 40	37	

Performance Meter		
	Pension Growth Fund (%)	Benchmark (%)
1 month	1.31	3.6
3 months	1.9	4.6
6 months	4.0	9.6
1 year	7.0	22.3
2 years	-1.8	15.4
3 years	-0.4	11.8
4 years	1.4	10.5
5 years	3.1	10.7
6 years	4.7	10.9
7 years	5.8	10.5
10 years	7.4	10.8
Inception	8.4	11.3
Past performance is not necessarily indicative of future performance		

📋 Portfolio	
Holdings	% to Fund
Equity	10.83
Reliance Industries Ltd	0.75
Infosys Ltd	0.74
Housing Development Finance Corp. Ltd	0.63
SBI ETF Nifty Bank	0.51
HDFC Bank Ltd	0.50
Tata Consultancy Services Ltd	0.45
Hindustan Unilever Ltd	0.44
ICICI Bank Ltd	0.40
Larsen And Toubro Ltd	0.40
I T C Ltd	0.37
ICICI Prudential Bank ETF Nifty Bank Index	0.37
Bharti Airtel Ltd	0.32
Kotak Banking ETF - Dividend Payout Option	0.26
Asian Paints Ltd	0.25
Axis Bank Ltd	0.25
Sun Pharmaceuticals Ltd	0.21
Bajaj Finance Ltd	0.21
State Bank of India	0.21
Tata Steel Ltd	0.20
Hindalco Industries Ltd	0.20
Others	3.15
G-Sec	37.67
6.79% GOI - 15.05.2027	16.54
1.44% INFLATION INDEX GS 2023	7.89
8.30% Fertilizer Co GOI - 07.12.23	0.82
9.72% PN SDL - 28.08.2023	0.61
9.39% GJ SDL - 20.11.2023	0.54
8.98% PN SDL - 14.10.2021	0.48
8.13% GOI - 22.06.2045	0.47
8.72% TN SDL -19.09.2026	0.43
9.69% PN SDL - 12.02.2024	0.39
6.65% Fertilizer Co GOI - 29.01.23	0.39
Others	9.12
Corporate Debt	14.64
8.57% REC - 21.12.2024	4.38
9.39% LIC Housing Finance - 23.08.2024 - P - 26.08.15	4.38
10.08% IOT Utkal Energy Services Limited - 20.03.2025	4.05
10.08% IOT Utkal Energy Services Limited - 20.03.2027	1.82
MMI	35.79
NCA	1.07







### KOTAK PENSION FLOOR FUND

(ULIF-031-13/07/09-PNFLRFND-107)

🔓 Market Outlook 🔓 Fund Performance 🔓 Contents 🗳 Individual Funds 🗳 Group Funds 🚮 🔍 🔪 🖂

# **kotak** life

#### Investment Objective

Aims to provide stable, long-term inflation beating growth over medium to long-term and defend capital against short-term capital shocks.

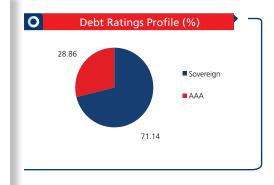
bii D	ate of Inceptio	n -
13 <sup>th</sup> July 2		
	AUM (in Lakhs)	) - (
254.46		
イ	NAV	-
20.0986		
<u>11</u>	Fund Manager	
Equity : Debt :	Hemant Kanawa Gajendra Manav	
ата B	enchmark Deta	ils -
Equity - 3	7.5% (Nifty);	
. ,	5% (Crisil Compos	site Bond)
O	lodified Duration	on
Debt & M Market In:	oney struments :	3.06
		_
	Asset Allocatio	n

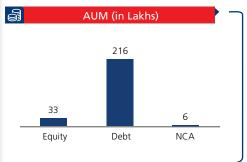
G	Asset Allocation		
	Approved (%)	Actual (%)	
Equity	00 - 75	12	
Gsec / Debt	00 - 100	78	
MMI / Others	00 - 40	10	

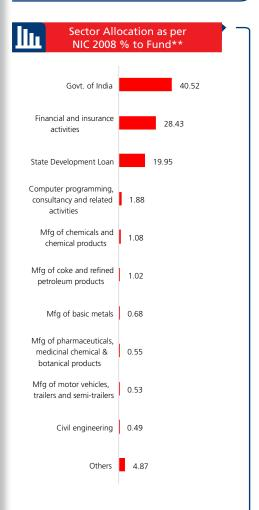
Performance Meter		
	Pension Floor Fund (%)	Benchmark (%)
1 month	1.7	3.8
3 months	2.8	4.4
6 months	5.5	9.2
1 year	9.1	20.9
2 years	2.1	14.9
3 years	3.1	11.9
4 years	3.5	10.7
5 years	4.6	10.7
6 years	6.0	10.8
7 years	5.6	10.4
10 years	6.6	10.7
Inception	5.9	10.2
Past perfo	ormance is not	necessarily

			TICLU		
:	: Hemant Kanawala Gajendra Manavalan				
	Gajeridia Ivi		Bharti A		
	Benchmark Details				
- 3	37.5% (Nifty);		Bajaj Fir		
6	2.5% (Crisil Co	mposite Bond	d) Sun Pha		
			State Ba		
1	Modified Du	ration	UltraTec		
	Money	ration	Hindalco		
t I	Tata Ste				
			Others		
			G-Sec		
	Asset Alloca	ation	1.44%		
	Approved (%)	Actual (%)	7.10%		
T			8.13%		
	00 - 75	12	8.72%		
			9.50%		
	00 - 100	78	6.65%		
t			7.40%		
	00 - 40	10	8.44%		
			9.29%		
			8.17%		
P	erformance	Meter	Others		
	Pension Floor	Benchmark	Corpor		
	Fund (%)	(%)	7.70%		
	1.7	3.8	7.49%		
_	,	5.0	7.83%		
s	2.8	4.4	26.11.2		

Portfolio	
Holdings	% to Fund
Equity	12.83
Infosys Ltd	0.94
Reliance Industries Ltd	0.94
Housing Development Finance Corp. Ltd	0.90
SBI ETF Nifty Bank	0.61
HDFC Bank Ltd	0.60
Tata Consultancy Services Ltd	0.60
Hindustan Unilever Ltd	0.54
ICICI Bank Ltd	0.54
Larsen And Toubro Ltd	0.32
IT C Ltd	0.43
ICICI Prudential Bank ETF Nifty Bank Index	0.44
Bharti Airtel Ltd	0.38
Asian Paints Ltd	0.38
Axis Bank Ltd	0.30
Bajaj Finance Ltd	0.27
Sun Pharmaceuticals Ltd	0.27
State Bank of India	0.25
UltraTech Cement Ltd	0.25
Hindalco Industries Ltd	0.23
Tata Steel Ltd	0.24
Others	3.60
G-Sec	64.55
1.44% INFLATION INDEX GS 2023	29.42
7.10% PFC - 11.01.2027	4.07
8.13% GOI - 22.06.2045	1.22
8.72% TN SDL -19.09.2026	1.11
9.50% MAH SDL - 18.12.2023	1.06
6.65% Fertilizer Co GOI - 29.01.23	1.00
7.40% GOI 2035 - 09.09.35	0.91
8.44% RJ SDL - 27.06.2028	0.91
9.29% PN SDL - 09.10.2023	0.87
8.17% GOI - 01.12.2044	0.83
Others	23.15
Corporate Debt	12.60
7.70% REC - 10.12.2027	4.21
7.49% IRFC - 30.05.2027	4.15
7.49 // INC = 50.05.2027 7.83% LIC Housing Finance - 25.09.2026 P 26.11.2020	4.13
8.49% NTPC - 25.03.2025	0.12
MMI	7.86
NCA	2.16







\*\*NIC 2008 - Industrial sector as defined under National Industrial Classification 2008.

indicative of future performance

## **PENSION FLOOR FUND II**

(ULIF-043-08/01/10-PNFLRKFND2-107)

🐒 Market Outlook 💱 Fund Performance 🗳 Contents 🗳 Individual Funds 🗳 Group Funds 🚮 < 🔪 🖂

#### Investment Objective

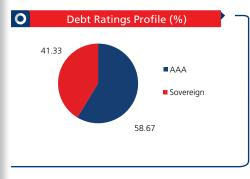
Aims to provide stable, long-term inflation beating growth over medium to long-term and defend capital against short-term capital shocks.

🛗 Date of Inception 📑
08 <sup>th</sup> January 2010
×
AUM (in Lakhs)
854.60
₹ NAV
20.2694
😃 Fund Manager
<b>Equity :</b> Hemant Kanawala <b>Debt :</b> Gajendra Manavalan
🙅 Benchmark Details
Equity - 37.5% (Nifty);
Debt - 62.5% (Crisil Composite Bond)
Modified Duration
Debt & Money Market Instruments : 2.68
Asset Allocation

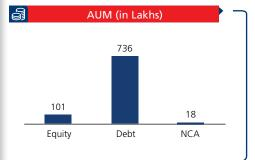
G	Sect Allocation		
	Approved (%)	Actual (%)	
Equity	00 - 75	11	
Gsec / Debt	00 - 100	77	
MMI / Others	00 - 40	11	

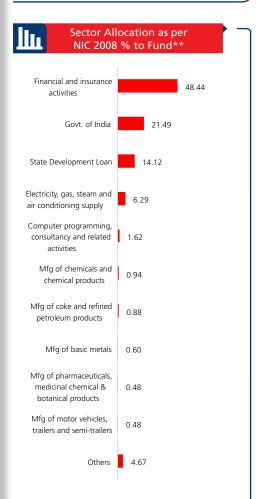
A Performance Meter		
	Pension Floor Fund II (%)	Benchmark (%)
1 month	1.5	3.8
3 months	2.2	4.4
6 months	5.0	9.2
1 year	9.0	20.9
2 years	1.9	14.9
3 years	3.2	11.9
4 years	3.6	10.7
5 years	4.9	10.7
6 years	6.1	10.8
7 years	5.7	10.4
10 years	6.9	10.7
Inception	6.3	9.5
Past performance is not necessarily indicative of future performance		

Portfolio	
Holdings	% to Fund
Equity	11.76
Infosys Ltd	0.81
Reliance Industries Ltd	0.77
Housing Development Finance Corp. Ltd	0.65
ICICI Bank Ltd	0.58
SBI ETF Nifty Bank	0.52
Tata Consultancy Services Ltd	0.51
Hindustan Unilever Ltd	0.47
HDFC Bank Ltd	0.46
Larsen And Toubro Ltd	0.42
I T C Ltd	0.38
ICICI Prudential Bank ETF Nifty Bank Index	0.37
Bharti Airtel Ltd	0.32
Kotak Banking ETF - Dividend Payout Option	0.30
Asian Paints Ltd	0.28
Bajaj Finance Ltd	0.26
Axis Bank Ltd	0.26
UltraTech Cement Ltd	0.23
Sun Pharmaceuticals Ltd	0.22
State Bank of India	0.22
Maruti Suzuki India Ltd	0.21
Others	3.52
G-Sec	40.59
1.44% INFLATION INDEX GS 2023	14.93
9.72% PN SDL - 28.08.2023	1.56
8.20% GOI - 15.02.22	1.55
8.09% REC - 21.03.2028	1.27
8.06% REC - 27.03.2028 7.60% PFC - 20.02.2027	1.26
	1.24
7.10% PFC - 11.01.2027	1.21
8.94% GJ SDL - 07.03.2022	1.10
8.30% Fertilizer Co GOI - 07.12.23	1.03
9.18% PN SDL - 09.11.2021	0.78
Others	14.65
Corporate Debt	35.61
7.85% PFC - 03.04.2028	3.73
7.35% Bajaj Finance Ltd - 10.11.2022	3.63
8.57% REC - 21.12.2024	2.58
8.83% EXIM- 09.01.2023	2.47
6.73% IRFC - 06.07.2035	2.26
9.30% PGC - 28.06.2024	1.62
9.25% PGC - 26.12.2023	1.61
8.85% PGC - 19.10.2021	1.47
9.09% IRFC - 29.03.2026	1.32
9.34% REC - 25.08.2024	1.30
Others	13.62
ММІ	9.95
NCA	2.09



**kotak** life





### **KOTAK PENSION BALANCED FUND**

(ULIF-011-27/06/03-PNBALFND-107)

🖺 Market Outlook 🔓 Fund Performance 🔓 Contents 🗳 Individual Funds 🗳 Group Funds 🚮 🔇 🔪 🖂

#### Investment Objective

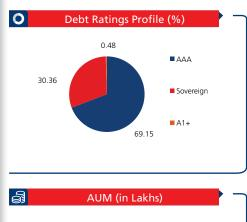
Aims for moderate growth by holding a diversified mix of equities and fixed interest instruments.

🛗 Da	te of Inception	ר ا
27 <sup>th</sup> June 20		<b>-</b> J
à A	UM (in Lakhs)	ר 🕨
4,647.60		J
₹	NAV	ר 🕨
61.0206		J
😃 Fi	und Manager	ר 🕨
Equity : Debt :	Hemant Kanawala Gajendra Manavalan	
Debt .		
Ber	nchmark Details	<b>ר</b> ל
Equity - 309	% (BSE 100);	-
Debt - 70%	(Crisil Composite Bon	id)
	dified Duration	ך 🗖
Debt & Mor Market Inst		37
A	sset Allocation	ר 🕨
A		

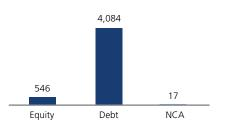
$\bigcirc$	AJJCCAROCACIÓN	
	Approved (%)	Actual (%)
Equity	00 - 60	11
Gsec / Debt	20 - 70	66
MMI / Others	00 - 40	23

Performance Meter		
	Pension Balanced Fund (%)	Benchmark (%)
1 month	1.5	3.0
3 months	1.7	3.7
6 months	4.4	8.2
1 year	7.4	17.9
2 years	0.8	13.7
3 years	1.9	11.4
4 years	2.8	9.9
5 years	4.3	10.1
6 years	5.8	10.4
7 years	6.7	10.2
10 years	7.9	10.3
Inception	10.5	10.4

Portfolio		
Holdings	% to Fund	
Equity	11.75	
Reliance Industries Ltd	0.91	
Infosys Ltd	0.90	
Housing Development Finance Corp. Ltd	0.62	
ICICI Bank Ltd	0.60	
HDFC Bank Ltd	0.57	
Tata Consultancy Services Ltd	0.56	
SBI ETF Nifty Bank	0.54	
ICICI Prudential Bank ETF Nifty Bank Index	0.48	
Hindustan Unilever Ltd	0.42	
Larsen And Toubro Ltd	0.39	
Kotak Banking ETF - Dividend Payout Option	0.36	
I T C Ltd	0.33	
Bharti Airtel Ltd	0.31	
Asian Paints Ltd	0.25	
Bajaj Finance Ltd	0.22	
Axis Bank Ltd	0.22	
UltraTech Cement Ltd	0.20	
Tata Steel Ltd	0.19	
Sun Pharmaceuticals Ltd	0.18	
Maruti Suzuki India Ltd	0.18	
Others	3.32	
G-Sec	28.00	
6.76% GOI - 22.02.2061	4.37	
6.67% GOI - 17.12.2050	2.49	
6.79% GOI - 15.05.2027	2.45	
8.54% REC - 15.11.2028	2.14	
7.05% AP SDL 01.09.2035	1.17	
6.10% GOI - 12.07.2031	1.13	
6.45% REC - 07.01.2031	1.05	
7.10% PFC - 11.01.2027	0.89	
7.69% GOI - 17.06.2043	0.64	
6.42% NABARD - 25.11.2030	0.63	
Others	11.05	
Corporate Debt	34.28	
GOI FRB - 22.09.2033	5.74	
8.56% REC - 29.11.2028	1.67	
8.55% HDFC - 27.03.2029	1.65	
7.25% HDFC - 17.06.2030	1.49	
9.39% LIC Housing Finance - 23.08.2024 - P - 26.08.15	0.95	
7.85% PFC - 03.04.2028	0.91	
10.08% IOT Utkal Energy Services Limited - 20.03.2025	0.90	
7.35% Bajaj Finance Ltd - 10.11.2022	0.89	
10.08% IOT Utkal Energy Services Limited - 20.03.2027	0.76	
8.57% REC - 21.12.2024	0.71	
Others	18.60	
ММІ	25.60	
NCA	0.37	



**kotak** life





PENSION BALANCED FUND II (ULIF-046-24/01/10-PNBALFND2-107)

📱 Market Outlook 💱 Fund Performance 🖺 Contents 🗳 Individual Funds 🗳 Group Funds 🚮 🔇 🔪 🖂

# **kotak** life

#### Investment Objective

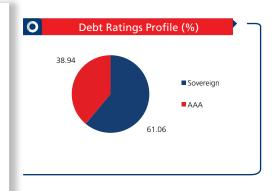
Aims for moderate growth by holding a diversified mix of equities and fixed interest instruments.

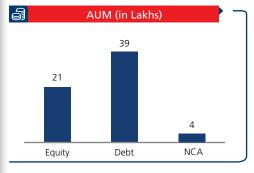
	Date of Inceptic	on 🕨 –
24 <sup>th</sup> Janua	ary 2010	
<ul> <li>Image: A second s</li></ul>	AUM (in Lakhs	) –
63.90		
₹	NAV	-
30.2328		
		-
R	Fund Manager	-
LL Equity : Debt :	Fund Manager Hemant Kanawa Gajendra Manawa	ala
Equity :	Hemant Kanawa	ala
Equity : Debt :	Hemant Kanawa	ala valan
Equity : Debt :	Hemant Kanawa Gajendra Manav	ala valan
Equity : Debt : Equity - 6	Hemant Kanawa Gajendra Manaw enchmark Deta	ala valan ails -
Equity : Debt : Equity - 6	Hemant Kanawa Gajendra Manaw enchmark Deta 0% (BSE 100);	ala valan ails -
Equity : Debt : Equity - 6 Debt - 40	Hemant Kanawa Gajendra Manaw enchmark Deta 0% (BSE 100);	ala valan hils -
Equity : Debt : Equity - 6 Debt - 40	Hemant Kanawa Gajendra Manawa enchmark Deta 0% (BSE 100); % (Crisil Composit 1odified Durati	ala valan hils re Bond)

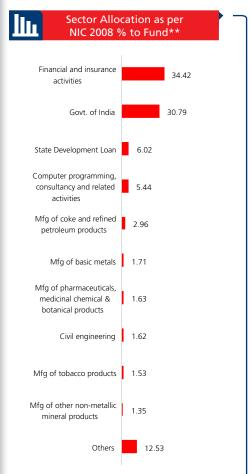
Ċ	Asset Allocation	
	Approved (%)	Actual (%)
Equity	30 - 60	35
Gsec / Debt	20 - 70	32
MMI / Others	00 - 40	33

n P	Performance Meter	
	Pension Balanced Fund II (%)	Benchmark (%)
1 month	2.9	5.0
3 months	3.9	6.3
6 months	7.3	12.4
1 year	19.0	31.4
2 years	13.9	18.8
3 years	9.5	12.4
4 years	9.0	11.8
5 years	9.3	12.0
6 years	10.0	11.9
7 years	10.3	11.0
10 years	11.2	11.7
Inception	10.0	10.1
	rmance is not of future perfor	

Portfolio	
Holdings	% to Fund
Equity	33.31
Infosys Ltd	2.91
Reliance Industries Ltd	2.37
ICICI Bank Ltd	2.23
HDFC Bank Ltd	2.05
Tata Consultancy Services Ltd	2.01
SBI ETF Nifty Bank	2.01
Kotak Banking ETF - Dividend Payout Option	1.99
Larsen And Toubro Ltd	1.62
I T C Ltd	1.53
Axis Bank Ltd	1.48
UltraTech Cement Ltd	1.35
Bajaj Finance Ltd	1.18
Asian Paints Ltd	1.15
Titan Industries Ltd	1.14
Bharti Airtel Ltd	1.09
Hindalco Industries Ltd	1.00
Dr Reddys Laboratories Ltd	0.88
Maruti Suzuki India Ltd	0.75
Cipla Ltd	0.74
Tata Steel Ltd	0.70
Others	3.11
G-Sec	36.81
5.63% GOI - 12.04.2026	14.07
8.15% GOI FCI Bonds - 16.10.22	8.17
1.44% INFLATION INDEX GS 2023	5.76
8.30% Fertilizer Co GOI - 07.12.23	0.61
9.72% PN SDL - 28.08.2023	0.36
9.39% GJ SDL - 20.11.2023	0.34
8.72% TN SDL -19.09.2026	0.30
6.65% Fertilizer Co GOI - 29.01.23	0.28
8.84% PN SDL - 11.06.2024	0.27
9.69% PN SDL - 12.02.2024	0.26
Others	6.39
Corporate Debt	0.01
5.50% Britannia Industries Ltd - 03.06.2024	0.005
MMI	23.48
NCA	6.39







### **KOTAK PENSION BOND FUND**

(ULIF-017-15/04/04-PNBNDFND-107)

📱 Market Outlook 🔓 Fund Performance 🗣 Contents 🗳 Individual Funds 🗳 Group Funds 👘 < 📡 🖂



#### Investment Objective

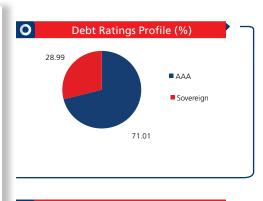
Aims to preserve capital and minimize downside risk, with investment in debt and government instruments.

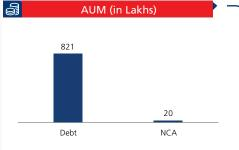
E		
15th Apri	Date of Incepti	ion
	12004	
ě	AUM (in Lakh	s)
840.83		
₹	NAV	ך א
41.7475	,	J
业	Fund Manage	er 🦳
Debt :	Gajendra Mana	avalan
Debt :	Gajendra Mana	avalan
	Gajendra Mana enchmark Det	
	enchmark Det	
Equity - 0	enchmark Det	tails
Equity - 0 Debt - 10	enchmark Det % (NA); 0% (Crisil Compo	tails osite Bond)
Equity - 0 Debt - 10	enchmark Det % (NA); 0% (Crisil Compc 1odified Durat	tails osite Bond)

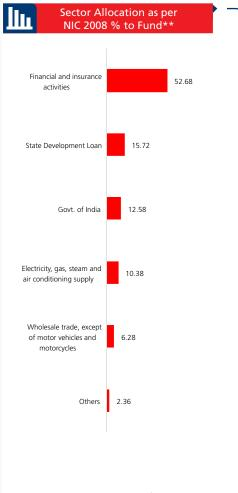
œ	Asset Allocation	
	Approved (%)	Actual (%)
Gsec	00 - 75	41
Debt	25 - 100	42
MMI / Others	00 - 40	17

🥼 Р	erformance	Meter
	Pension Bond Fund (%)	Benchmark (%)
1 month	0.7	0.9
3 months	1.0	1.2
6 months	3.5	4.2
1 year	5.2	5.5
2 years	7.7	8.2
3 years	10.3	9.9
4 years	7.5	7.6
5 years	7.6	7.9
6 years	8.4	8.5
7 years	9.0	9.0
10 years	8.9	8.7
Inception	8.6	7.0
	ormance is not of future perfor	

Holdings	% to Fund
G-Sec	41.09
1.44% INFLATION INDEX GS 2023	3.98
8.80% REC - 22.01.2029	2.64
8.06% REC - 27.03.2028	2.56
7.10% PFC - 11.01.2027	2.46
8.30% Fertilizer Co GOI - 07.12.23	1.68
8.29% NABARD - 24.01.2029	1.30
8.09% REC - 21.03.2028	1.29
8.01% REC - 24.03.2028	1.27
7.60% PFC - 20.02.2027	1.26
8.98% PN SDL - 14.10.2021	0.98
Others	21.67
Corporate Debt	42.28
8.02% EXIM- 20.04.2026	2.56
7.70% REC - 10.12.2027	2.55
10.08% IOT Utkal Energy Services Limited - 20.03.2027	2.45
10.08% IOT Utkal Energy Services Limited - 20.03.2022	1.36
9.33% IRFC - 10.05.2026	1.35
8.90% PFC - 18.03.2028	1.34
9.35% PGC - 29.08.2025	1.33
8.78% NHPC - 11.02.2026	1.32
8.63% REC - 25.08.2028	1.31
9.47% LIC Housing Finance - 23.08.2024	1.31
Others	25.39
MMI	14.27
NCA	2.36







### **KOTAK PENSION GILT FUND**


(ULIF-008-27/06/03-PNGLTFND-107)

🖇 Market Outlook 🗳 Fund Performance 🗳 Contents 🗳 Individual Funds 🗳 Group Funds 🚮 🔇 🔪 🖂



#### Investment Objective

Aims to preserve your capital and minimize your downside risk, with investment in debt and government instruments.



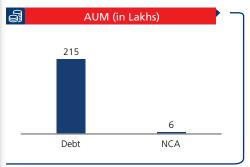
Modified Dura	tion
& Money t Instruments :	3.41

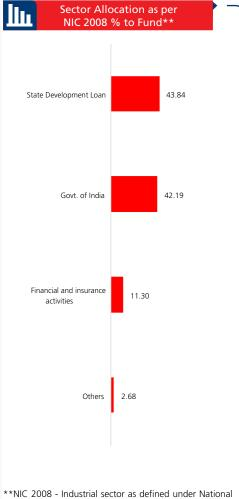
œ	Asset Allocation	
	Approved (%)	Actual (%)
Gsec	80 - 100	86
MMI / Others	00 - 40	14

Performance Meter		Meter
	Pension Gilt Fund (%)	Benchmark (%)
1 month	0.9	1.0
3 months	1.4	1.3
6 months	3.3	3.7
1 year	5.0	5.4
2 years	6.6	7.4
3 years	9.8	10.2
4 years	7.1	7.9
5 years	7.3	8.0
6 years	8.3	8.8
7 years	9.0	9.3
10 years	8.8	9.1
Inception	7.7	7.8
Past performance is not necessarily indicative of future performance		

📋 Portfolio	
Holdings	% to Fund
G-Sec	86.03
7.88% GOI - 19.03.2030	9.03
1.44% INFLATION INDEX GS 2023	6.53
7.71% GJ SDL - 01.03.2027	5.50
7.38% MP SDL - 14.09.2026	5.42
6.65% Fertilizer Co GOI - 29.01.23	5.20
9.25% RJ SDL - 09.10.2023	3.76
5.22% GOI - 15.06.2025	3.76
7.00% GOI Fertilizer Bond - 10.12.22	3.34
8.91% MAH SDL - 05.09.2022	3.11
7.63% GOI - 17.06.2059	3.09
Others	37.28
ММІ	11.30
NCA	2.68







### **KOTAK PENSION FLOATING RATE FUND**

(ULIF-022-07/12/04-PNFLTRFND-107)

📱 Market Outlook 🔓 Fund Performance 🔓 Contents 🗳 Individual Funds 🗳 Group Funds 🚮 🔇 🔪 🖂



#### Investment Objective

Aims to preserve capital and minimize downside risk, with investment in debt and government instruments.

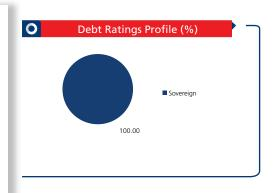
		_
<b>*</b>	Date of Inception	ר 1
07 <sup>th</sup> Dece	mber 2004	
ě	AUM (in Lakhs)	<b>ר</b> (
74.50		
₹	NAV	ר <b>ו</b>
31.7603	3	
Ж	Fund Manager	ך 🕈
Debt :	Gajendra Manavalan	
STO B	enchmark Details	
Equity - 0		
, ,	0% (CRISIL Liquid)	

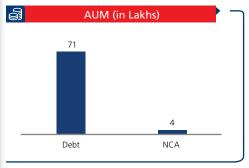
	Modified Dura	ation
Debt	& Money	
Mark	ket Instruments :	1.09

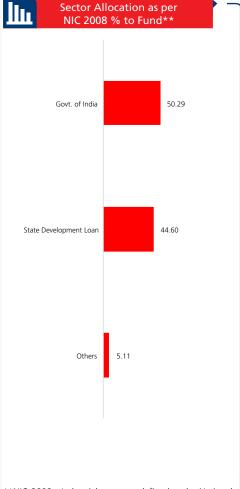
C	Asset Allocation		
	Approved (%)	Actual (%)	
Gsec	00 - 75	54	
Debt	25 - 100	41	
MMI / Others	00 - 40	5	

🔏 P	erformance	Meter
	Pension Floating Rate Fund (%)	Benchmark (%)
1 month	0.4	0.3
3 months	1.0	0.9
6 months	2.1	1.8
1 year	3.6	3.6
2 years	5.0	4.5
3 years	6.3	5.5
4 years	5.5	5.9
5 years	5.8	6.1
6 years	6.2	6.4
7 years	6.6	6.7
10 years	7.5	7.3
Inception	7.1	6.9
Past performance is not necessarily indicative of future performance		

Portfolio	
Holdings	% to Fund
G-Sec	53.70
9.37% MAH SDL - 04.12.2023	20.20
8.84% PN SDL - 11.06.2024	5.58
8.39% RJ SPL SDL - 15.03.2022	2.87
8.90% MH SDL -19.12.2022	2.85
8.92% RJ SDL - 21.11.2022	2.84
8.51% PN SDL - 10.04.2023	2.79
8.15% GOI FCI Bonds - 16.10.22	2.70
8.21% RJ SPL SDL - 31.03.2022	2.67
6.13% GOI - 04.06.2028	2.40
8.30% Fertilizer Co GOI - 07.12.23	2.16
Others	6.62
Corporate Debt	41.20
GOI FRB - 07.11.2024	41.20
ММІ	0.00
NCA	5.11








### PENSION MONEY MARKET FUND II

(ULIF-039-28/12/09-PNMNMKFND-107)

🎍 Market Outlook 🗳 Fund Performance 🗳 Contents 🗳 Individual Funds 🗳 Group Funds 🚮 🔇 🔪 🖂



### Investment Objective Ē Date of Inception 28th December 2009



	Fund Manager	
Debt :	Gajendra Manavalan	

#### <u>4</u> **Benchmark Details** Equity - 0% (NA);

Debt - 100% (CRISIL Liquid)

$\bigcirc$	Modified D	uration
	ebt & Money Iarket Instruments :	0.00

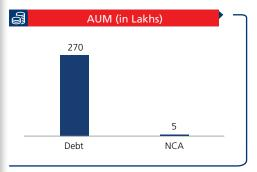
œ	Asset Allocation	
	Approved (%)	Actual (%)
MMI / Others	100	100

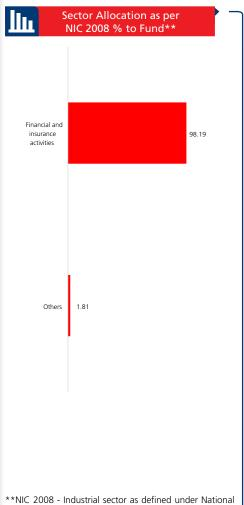
A P	erformance	Meter
	Pension Money Market Fund II (%)	Benchmark (%)
1 month	0.2	0.3
3 months	0.6	0.9
6 months	1.3	1.8
1 year	2.4	3.6
2 years	3.8	4.5
3 years	4.8	5.5
4 years	5.2	5.9
5 years	5.5	6.1
6 years	5.9	6.4
7 years	6.2	6.7
10 years	7.0	7.3
Inception	6.8	7.2
Past performance is not necessarily indicative of future performance		

	Portfolio	
Holdings		% to Fund
ММІ		98.19
NCA		1.81

Aims to protect your capital and not have downside risks

# 0 Debt Ratings Profile (%) 100.00





Industrial Classification 2008.

### KOTAK ADVANTAGE MULTIPLIER FUND II

(ULIF-026-21/04/06-ADVMULFND2-107)

🔓 Market Outlook 🔓 Fund Performance 🔓 Contents 🗳 Individual Funds 🔮 Group Funds 🚮 🔇 🔪 🖂



#### Investment Objective

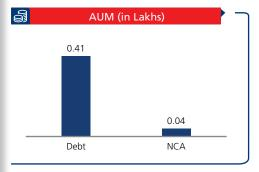
Aims for a high level of capital growth by holding a significant portion in equities. May experience high levels of shorter term volatility (downside risk).

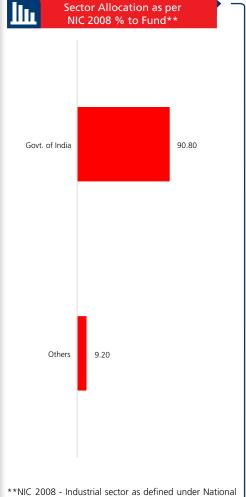
	Date of Ince	eption
21 <sup>st</sup> Ap	ril 2006	
X	A 1 1 B A / 1	
0.45	AUM (in La	akhs)
0.45		
₹	NAV	
19.81	58	
L.	Fund Mana	ager
Equity Debt :	: Rohit Agan Gaiendra N	
	,-	
	Benchmark I	Details
Equity -	50% (Nifty);	
Equity -		
Equity - Debt - 5	50% (Nifty);	iposite Bond)
Equity - Debt - 5	50% (Nifty); 50% (Crisil Com Modified Du Money	posite Bond)
Equity - Debt - 5	50% (Nifty); 50% (Crisil Com Modified Du	iposite Bond)
Equity - Debt - 5	50% (Nifty); 50% (Crisil Com Modified Du Money	posite Bond) Iration 4.72
Debt - 5	50% (Nifty); 50% (Crisil Com Modified Du Money Instruments :	iration 4.72 ation
Equity - Debt - 5 Debt & Market	50% (Nifty); 50% (Crisil Com Modified Du Money Instruments : Asset Alloc	iration 4.72 ation
Equity - Debt - 5 Debt & Market	50% (Nifty); 50% (Crisil Com Modified Du Money Instruments : Asset Alloc Approved (%)	aposite Bond) Iration 4.72 ation Actual (%)
Equity - Debt - 5	50% (Nifty); 50% (Crisil Com Modified Du Money Instruments : Asset Alloc Approved (%)	aposite Bond) Iration 4.72 ation Actual (%)

Performance Meter		
	Kotak Advantage Multiplier Fund II (%)	Benchmark (%)
1 month	1.0	4.7
3 months	1.1	5.5
6 months	1.1	11.0
1 year	1.1	26.4
2 years	2.3	17.0
3 years	3.8	12.4
4 years	3.0	11.6
5 years	3.0	11.5
6 years	3.2	11.5
7 years	3.7	10.7
10 years	4.2	11.3
Inception	4.5	9.9
Past performance is not necessarily indicative of future performance		

	Portfolio	
Holdings		% to Fund
G-Sec		90.80
7.17% GOI - 08.01.2028		82.86
9.20% GOI - 30.09.2030		7.94
ММІ		0.00
NCA		9.20
ilea		5.20







### **DISCONTINUED POLICY FUND**

(ULIF-050-23/03/11-DISPOLFND-107)

📱 Market Outlook 🖺 Fund Performance 📲 Contents 🖺 Individual Funds 🖺 Group Funds 🚮 < 🔪 🖂

#### Investment Objective

Aims to provide secure returns to policies in the discontinued state, by investing in low- risk debt instruments.

	Date of Inception	ר <b>ו</b>
23 <sup>rd</sup> Marc	h 2011	
ě	AUM (in Lakhs)	
68,251.	04	
₹	NAV	
20.1471		
JIL .	Fund Managor	
	Fund Manager	
Debt :	Gajendra Manavalan	
<u>Ф</u> В	enchmark Details	ך
Debt - 10	0% (CRISIL Liquid)	
() ()	Iodified Duration	ר 📘
Debt & N	loney	

Asset Allocation		
	Approved (%)	Actual (%)
Gsec	60 - 100	91
MMI / Others	00 - 40	9

0.94

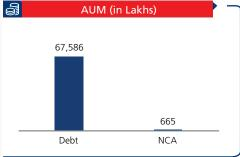
Market Instruments :

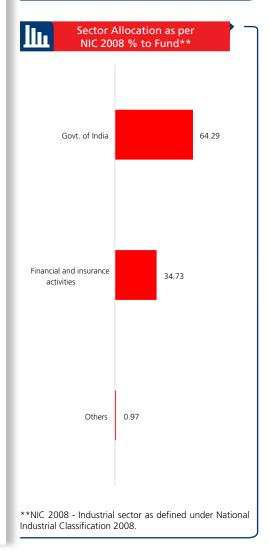
R P	Performance	Meter
	Discontinued Policy Fund (%)	Benchmark (%)
1 month	0.6	0.3
3 months	1.4	0.9
6 months	2.6	1.8
1 year	4.3	3.6
2 years	4.5	4.5
3 years	5.1	5.5
4 years	5.3	5.9
5 years	5.5	6.1
6 years	5.8	6.4
7 years	6.1	6.7
10 years	7.0	7.3
Inception	6.9	7.4
Past performance is not necessaril indicative of future performance		

🗐 Portfolio	
Holdings	% to Fund
G-Sec	53.62
7.68% GOI - 15.12.2023	25.84
7.16% GOI - 20.05.2023	15.66
7.32% GOI - 28.01.2024	7.69
182 Days T Bill - 30.12.2021	3.90
8.90% MH SDL -19.12.2022	0.53
Corporate Debt	10.67
Others	10.67
ММІ	34.73
NCA	0.97



🔀 kotak life







🖫 Market Outlook 🖺 Fund Performance 🗳 Contents 📲 Individual Funds 🗳 Group Funds 🚮 🔇 🔪 🖂



### **KOTAK GROUP DYNAMIC FLOOR FUND**

(ULGF-015-07/01/10-DYFLRFND-107)

🖫 Market Outlook 🖺 Fund Performance 🔓 Contents 🗳 Individual Funds 🗳 Group Funds 🚮 🗶 🔪 🖂

# **kotak** life

#### Investment Objective

Aims to provide stable long term inflation beating growth over the medium to longer term and defend capital against short term capital shocks. Is likely to out-perform traditional balanced or equity funds during sideways or falling markets and shadow the rising equity markets.

<b>*</b>	Date of Ince	ption
07 <sup>th</sup> Jan	uary 2010	
ě	AUM (in La	khs)
420.3	5	
-		
<u>र</u>	NAV	
32.59	10	
ж	Eurol Mana	-
Equity	Fund Mana Hemant Ka	9
Debt :	Gajendra N	lanavalan
<b>1</b>	Benchmark [	Details
1 3	- 30% (Nifty)	
Debt -	· 70% (Crisil Cor	nposite Bona)
	Modified Du	ration
Debt &		
Market	Instruments :	2.13
G	Asset Alloca	
	Approved (%)	Actual (%)
Equity	00 - 60	7
Gsec / Debt	00 - 100	55

Performance Meter		Meter
	Kotak Group Dynamic Floor Fund (%)	Benchmark (%)
1 month	1.1	3.2
3 months	1.5	3.8
6 months	3.5	8.2
1 year	6.1	17.7
2 years	2.1	13.6
3 years	3.9	11.5
4 years	3.9	10.1
5 years	4.9	10.2
6 years	6.1	10.4
7 years	5.8	10.1
10 years	6.9	10.3
Inception	6.2	9.3
	ormance is not of future perfor	

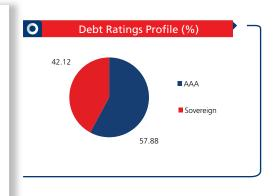
00 - 40

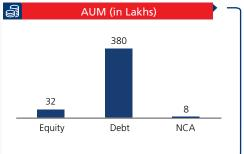
38

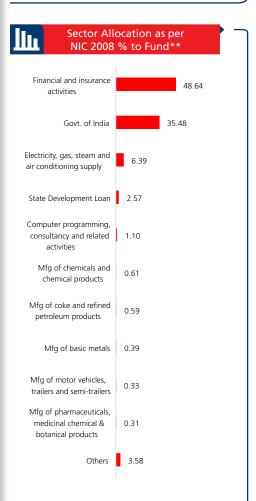
MMI/

Others

Portfolio		
Holdings	% to Fund	
Equity	7.72	
Infosys Ltd	0.54	
Reliance Industries Ltd	0.52	
Housing Development Finance Corp. Ltd	0.42	
ICICI Bank Ltd	0.42	
HDFC Bank Ltd	0.36	
SBI ETF Nifty Bank	0.34	
Tata Consultancy Services Ltd	0.34	
Hindustan Unilever Ltd	0.30	
Larsen And Toubro Ltd	0.29	
I T C Ltd	0.25	
ICICI Prudential Bank ETF Nifty Bank Index	0.25	
Bharti Airtel Ltd	0.23	
Kotak Banking ETF - Dividend Payout Option	0.21	
Asian Paints Ltd	0.18	
Axis Bank Ltd	0.18	
Bajaj Finance Ltd	0.16	
UltraTech Cement Ltd	0.15	
Maruti Suzuki India Ltd	0.15	
Sun Pharmaceuticals Ltd	0.14	
Tata Steel Ltd	0.13	
Others	2.14	
G-Sec	38.05	
6.79% GOI - 15.05.2027	12.37	
6.18% GOI - 04.11.2024	12.36	
8.15% GOI FCI Bonds - 16.10.22	4.97	
9.20% GOI - 30.09.2030	2.81	
1.44% INFLATION INDEX GS 2023	1.39	
7.65% RJ SDL - 29.11.2027	0.44	
6.67% GOI - 17.12.2050	0.38	
6.45% GOI - 07.10.2029	0.31	
7.62% KA SDL - 01.11.2027	0.28	
7.26% HR SDL 28.06.2027	0.27	
Others	2.47	
Corporate Debt	16.60	
9.30% PGC - 28.06.2023	3.22	
8.85% PGC - 19.10.2021	2.99	
8.90% PFC - 18.03.2028	2.68	
8.63% REC - 25.08.2028	2.63	
7.62% EXIM- 01.09.2026	2.55	
7.85% PFC - 03.04.2028	2.53	
MMI	35.68	
NCA	1.94	







### **KOTAK GROUP BALANCED FUND**

(ULGF-003-27/06/03-BALFND-107)

📱 Market Outlook 💱 Fund Performance 🗳 Contents 🗳 Individual Funds 🗳 Group Funds 🚮 🔇 🔪 🖂

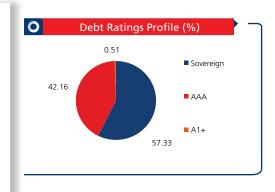
#### Investment Objective

Aims for moderate growth by holding a diversified mix of equities and fixed interest instruments. May also be susceptible to moderate levels of shorter-term volatility (downside risk).

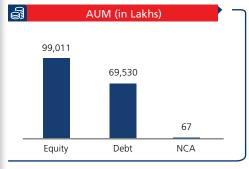
27 <sup>th</sup> Jur	Date of Ince e 2003	ption
×	ALINA /: L -	lala a)
	AUM (in La i08.32	KNS)
ξ 100 0	NAV	
100.3	073	
£	Fund Mana	iger
Equity Debt :	: Rohit Agan Gajendra N	
3	Benchmark [	Details
Equity	- 60% (BSE 100	))
Equity		))
Equity	- 60% (BSE 100 40% (Crisil Cor	)) mposite Bond
Equity Debt -	- 60% (BSE 100 40% (Crisil Cor Modified Du Money	)) nposite Bond <mark>ration</mark>
Equity Debt -	- 60% (BSE 100 40% (Crisil Cor Modified Du	)) mposite Bond
Equity Debt -	- 60% (BSE 100 40% (Crisil Cor Modified Du Money	)) nposite Bond ration 3.83
Debt -	- 60% (BSE 100 40% (Crisil Cor Modified Du Money Instruments :	)) nposite Bond ration 3.83 ation
Equity Debt - Debt & Market	- 60% (BSE 100 40% (Crisil Cor Modified Du Money Instruments : Asset Alloca	)) nposite Bond ration 3.83 ation
Equity Debt -	- 60% (BSE 100 40% (Crisil Cor Modified Du Money Instruments : Asset Alloca Approved (%)	)) nposite Bond ration 3.83 ation Actual (%)

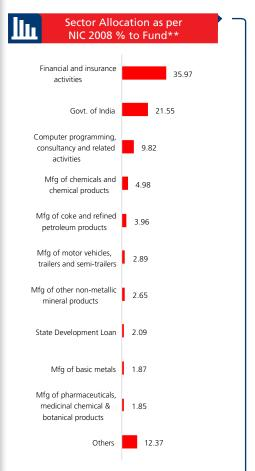
F P	erformance	Meter
	Kotak Group Balanced Fund (%)	Benchmark (%)
1 month	4.2	5.0
3 months	7.0	6.3
6 months	12.8	12.4
1 year	32.0	31.4
2 years	19.6	18.8
3 years	13.6	12.4
4 years	12.2	11.8
5 years	12.0	12.0
6 years	12.2	11.9
7 years	12.4	11.0
10 years	12.7	11.7
Inception	13.5	12.1
	ormance is not of future perfor	

🛑 Portfolio	
Holdings	% to Fund
Equity	58.72
Infosys Ltd	4.49
ICICI Bank Ltd	3.88
Reliance Industries Ltd	3.86
Tata Consultancy Services Ltd	3.21
ICICI Prudential Bank ETF Nifty Bank Index	2.33
SBI ETF Nifty Bank	2.28
HDFC Bank Ltd	2.17
Kotak Banking ETF - Dividend Payout Option	2.03
Larsen And Toubro Ltd	1.82
Axis Bank Ltd	1.69
State Bank of India	1.56
S R F Ltd	1.47
Housing Development Finance Corp. Ltd	1.37
Hindustan Unilever Ltd	1.25
ICICI Prudential IT ETF	1.25
Maruti Suzuki India Ltd	1.20
Mahindra & Mahindra Ltd	1.08
Dalmia Bharat Limited	0.98
UltraTech Cement I td	0.98
Hindalco Industries Ltd	0.90
Others	18.93
G-Sec	15.86
6.76% GOI - 22.02.2061	2.48
6.79% GOI - 15.05.2027	1.75
6.67% GOI - 17.12.2050	1.47
6.10% GOI - 12.07.2031	1.32
7.61% GOI - 09.05.2030	0.96
7.05% AP SDL 01.09.2035	0.84
6.79% GOI - 26.12.2029	0.63
8.54% REC - 15.11.2028	0.61
6.45% REC - 07.01.2031	0.51
6.85% NABARD - 21.03.2031	0.45
Others	4.83
Corporate Debt	19.46
GOI FRB - 22.09.2033	10.20
6.99% IRFC - 04.06.2041	0.89
7.35% Bajaj Finance Ltd - 10.11.2022	0.75
5.65% Bajaj Finance Ltd - 10.05.2024	0.71
8.56% REC - 29.11.2028	0.61
8.55% HDFC - 27.03.2029	0.54
7.09% HDB Financial services Ltd - 17.04.2023	0.42
7.85% PFC - 03.04.2028	0.42
5.10% Sundaram Finance - 01.12.2023	0.29
5.10% Sundaram Finance - 01.12.2025 5.78% HDFC - 25.11.2025	0.29
Others	4.39
	4.39 5.93
MMI NCA	0.04



**kotak** life





### **KOTAK GROUP BOND FUND**

(ULGF-004-15/04/04-BNDFND-107)

🖺 Market Outlook 🖺 Fund Performance 🗳 Contents 🗳 Individual Funds 🗳 Group Funds 🚮 < 🔪 🖂

# **kotak** life

#### Investment Objective

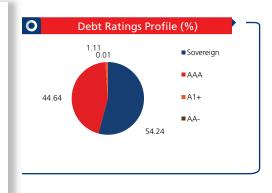
Returns will be in line with those of fixed interest instruments, and may provide little protection against unexpected inflation increases. Will preserve capital and minimize downside risk, with investment in debt and government instruments.

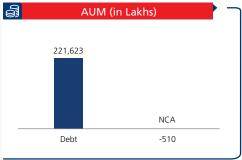
🛗 Da	ate of Incept	ion 💦
15 <sup>th</sup> April 2	004	J
ě A	AUM (in Lakh	ns)
2,21,113.	.23	J
₹	NAV	ך א
45.2644		
🗶 F	und Manage	er 🔰
Debt :	Gajendra Mar	navalan
💁 Be	nchmark De	tails
Equity - 0	. ,	
Debt - 10	0% (Crisil Com	posite Bond)
	odified Dura	

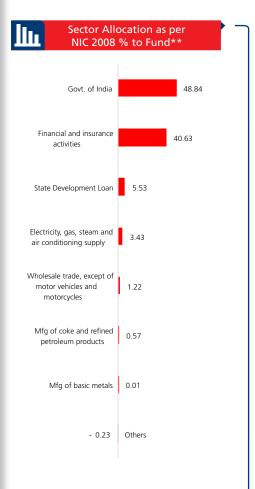
C	Asset Allocation	
	Approved (%)	Actual (%)
Gsec	00 - 75	64
Debt	25 - 100	29
MMI / Others	00 - 40	7

Performance Meter		Meter
	Kotak Group Bond Fund (%)	Benchmark (%)
1 month	1.0	0.9
3 months	1.1	1.2
6 months	3.6	4.2
1 year	5.4	5.5
2 years	8.2	8.2
3 years	10.7	9.9
4 years	8.0	7.6
5 years	8.1	7.9
6 years	8.9	8.5
7 years	9.5	9.0
10 years	9.4	8.7
Inception	9.1	7.0
Past performance is not necessarily indicative of future performance		

Portfolio	
Holdings	% to Fund
G-Sec	35.95
6.76% GOI - 22.02.2061	5.73
6.67% GOI - 17.12.2050	4.79
6.79% GOI - 15.05.2027	4.09
7.05% AP SDL 01.09.2035	2.12
6.79% GOI - 26.12.2029	2.12
8.54% REC - 15.11.2028	1.92
6.45% REC - 07.01.2031	1.73
6.10% GOI - 12.07.2031	1.72
7.37% GOI - 16.04.2023	0.82
1.44% INFLATION INDEX GS 2023	0.81
Others	10.09
Corporate Debt	52.41
GOI FRB - 22.09.2033	23.92
7.35% Bajaj Finance Ltd - 10.11.2022	2.25
8.55% HDFC - 27.03.2029	1.84
8.56% REC - 29.11.2028	1.77
7.09% HDB Financial services Ltd - 17.04.2023	1.77
5.65% Bajaj Finance Ltd - 10.05.2024	1.68
5.10% Sundaram Finance - 01.12.2023	1.26
6.99% IRFC - 04.06.2041	0.95
7.85% PFC - 03.04.2028	0.87
6.99% HDFC - 13.02.2023	0.84
Others	15.25
MMI	11.87
NCA	-0.23







### **KOTAK GROUP GILT FUND**

(ULGF-002-27/06/03-GLTFND-107)

🖺 Market Outlook 🖺 Fund Performance 🔓 Contents 🗳 Individual Funds 🗳 Group Funds 🚮 🔍 🔪 🖂

#### Investment Objective

Returns will be in line with those of fixed interest instruments, and may provide little protection against unexpected inflation increases. Will preserve capital and minimize downside risk, with investment in debt and government instruments.

🛗 Date of Inception	
27 <sup>th</sup> June 2003	J
👌 AUM (in Lakhs)	ר
13,238.85	J
₹ NAV	٦
39.8863	J
😃 Fund Manager	ר
Debt : Gajendra Manavalan	J
Benchmark Details	- -
Equity - 0% (NA) Debt - 100% (IBEX)	

	Modified Dura	tion
Debt	& Money	
Mark	et Instruments :	4.02

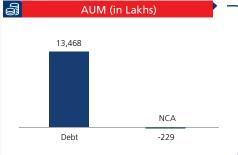
G	Asset Allocation	
	Approved (%)	Actual (%)
Gsec	80 - 100	89
MMI / Others	00 - 20	11

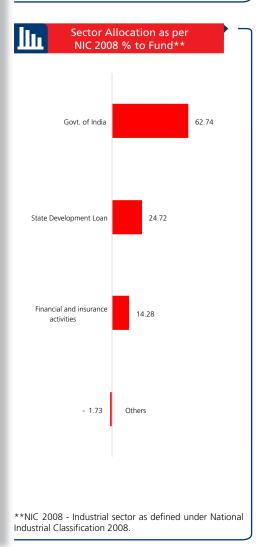
Performance Meter		
	Kotak Group Gilt Fund (%)	Benchmark (%)
1 month	1.1	1.0
3 months	0.9	1.3
6 months	3.0	3.7
1 year	4.7	5.4
2 years	7.0	7.4
3 years	10.2	10.2
4 years	7.5	7.9
5 years	7.7	8.0
6 years	8.6	8.8
7 years	9.3	9.3
10 years	9.0	9.1
Inception	7.9	7.8
Past performance is not necessarily indicative of future performance		

💼 Portfolio	
Holdings	% to Fund
G-Sec	64.74
6.79% GOI - 15.05.2027	7.84
6.67% GOI - 17.12.2050	5.73
7.69% GOI - 17.06.2043	5.00
9.12% GJ SDL - 23.05.2022	4.70
6.76% GOI - 22.02.2061	4.50
7.05% AP SDL 01.09.2035	3.37
7.65% TN SDL -06.12.2027	3.14
7.16% GOI - 20.09.2050	3.12
8.15% GOI FCI Bonds - 16.10.22	2.68
8.15% GOI - 24.11.2026	2.37
Others	22.29
Corporate Debt	22.72
GOI FRB - 22.09.2033	22.72
MMI	6.28
NCA	4.47



**kotak** life





### KOTAK GROUP FLOATING RATE FUND

(ULGF-005-07/12/04-FLTRFND-107)

🖺 Market Outlook 🔓 Fund Performance 🗳 Contents 🗳 Individual Funds 🗳 Group Funds 🚮 🔇 🔪 🖂

# **kotak** life

#### Investment Objective

Returns will be in line with those of fixed interest instruments, and may provide little protection against unexpected inflation increases Will preserve capital and minimize downside risk, with investment in debt and government instruments.

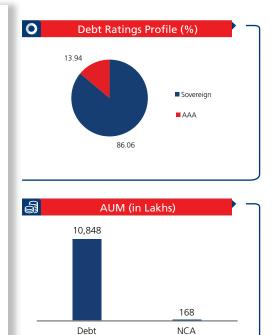
E D	Pate of Inception	<b>&gt;</b>
	mber 2004	
<b>₹</b>	AUM (in Lakhs)	ר <b>ו</b>
11,016.2	22	
₹	NAV	ר <b>ו</b>
33.8630		
ж	Fund Manager	ך ן
Debt :	Gajendra Manavalan	
ata R	enchmark Details	
Equity -	0% (NA) 00% (CRISIL Liquid)	
	lodified Duration	ר <b>ו</b>

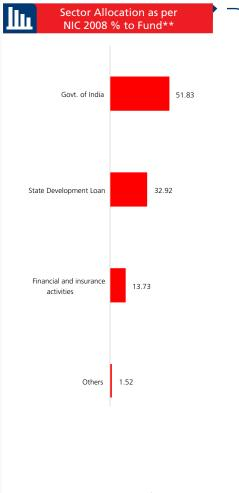
$\bigcirc$	Modified Dura	ation
Deb	t & Money	
Mar	ket Instruments :	1.18

œ	Asset Allocation	
	Approved (%)	Actual (%)
Gsec	00 - 75	63
Debt	25 - 100	34
MMI / Others	00 - 40	3

Performance Meter		
	Kotak Group Floating Rate Fund (%)	Benchmark (%)
1 month	0.5	0.3
3 months	1.2	0.9
6 months	2.7	1.8
1 year	4.1	3.6
2 years	5.4	4.5
3 years	6.7	5.5
4 years	5.9	5.9
5 years	6.3	6.1
6 years	6.6	6.4
7 years	7.0	6.7
10 years	7.9	7.3
Inception	7.6	6.9
Past performance is not necessarily indicative of future performance		

Portfolio		
Holdings	% to Fund	
G-Sec	55.15	
9.37% MAH SDL - 04.12.2023	13.67	
6.84% GOI - 19.12.2022	9.42	
5.15% GOI - 09.11.2025	7.34	
8.92% RJ SDL - 21.11.2022	3.94	
9.12% GJ SDL - 23.05.2022	2.82	
8.39% RJ SPL SDL - 15.03.2022	2.21	
7.20% MH SDL -09.08.2027	2.12	
8.62% MAH SDL - 20.02.2023	1.93	
8.84% PN SDL - 11.06.2024	1.82	
8.30% Fertilizer Co GOI - 07.12.23	1.40	
Others	8.48	
Corporate Debt	37.83	
GOI FRB - 07.11.2024	28.49	
HDB Financial services Ltd FBIL MIBOR 3M - 20.10.2022	8.24	
GOI FRB - 22.09.2033	1.11	
ММІ	5.49	
NCA	1.52	





### **KOTAK GROUP MONEY MARKET FUND**

(ULGF-001-27/06/03-MNMKFND-107)

📱 Market Outlook 💱 Fund Performance 🗣 Contents 💱 Individual Funds 💱 Group Funds 🚮 🔇 🔪 🖂

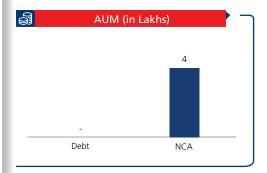



Investment Objective Will protect capital and not have downside risks. Ē Date of Inception 12<sup>th</sup> August 2013 Ř AUM (in Lakhs) 3.63 NAV ₹ 18.3482 ж Fund Manager Debt : Gajendra Manavalan Benchmark Details <u>4</u> Equity - 0% (NA) Debt - 100% (CRISIL Liquid)  $\bigcirc$ **Modified Duration** Debt & Money Market Instruments : 0.003 (1) Asset Allocation Approved (%) Actual (%) MMI / 100 100 Others

Performance Meter		
	Kotak Group Money Market Fund (%)	Benchmark (%)
1 month	-0.1	0.3
3 months	-0.2	0.9
6 months	0.8	1.8
1 year	11.8	3.6
2 years	13.5	4.5
3 years	10.0	5.5
4 years	8.7	5.9
5 years	7.8	6.1
6 years	7.5	6.4
7 years	7.6	6.7
10 years	n.a	n.a
Inception	7.8	7.1

	Portfolio	
Holdings		% to Fund
ММІ		0.00
NCA		100.00

0	Debt Ratings Profile (%)
	■ AAA 100.00





### **KOTAK GROUP SECURE CAPITAL FUND**

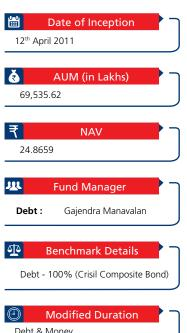
(ULGF-016-12/04/11-SECCAPFND-107)

🖺 Market Outlook 💱 Fund Performance 🗳 Contents 🗳 Individual Funds 🗳 Group Funds 🚮 🔇 🔪 🖂

# **kotak** life

Investment Objective

The portfolio will consist of highly rated debt instruments including corporate debt and infrastructure debt assets as defined in the IRDA regulations, Government securities and short term investments.



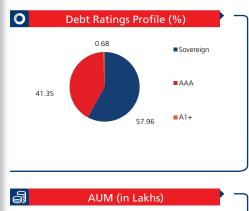
Debt & Money Market Instruments :

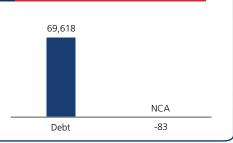
3.97

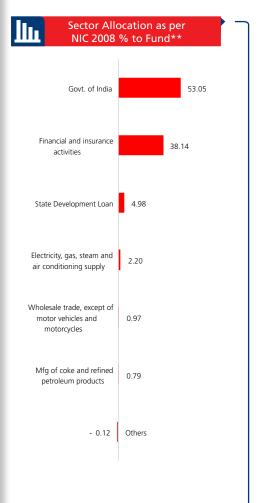
G	Asset Allocation	
	Approved (%)	Actual (%)
Gsec	00 - 75	64
Debt	25 - 100	27
MMI / Others	00 - 40	8

F F	Performance	Meter
	Kotak Group Secure Capital Fund (%)	Benchmark (%)
1 month	1.0	0.9
3 months	1.0	1.2
6 months	3.5	4.2
1 year	5.3	5.5
2 years	8.1	8.2
3 years	10.5	9.9
4 years	7.8	7.6
5 years	8.0	7.9
6 years	8.7	8.5
7 years	9.3	9.0
10 years	9.2	8.7
Inception	9.2	8.6

🛑 Portfolio		
Holdings	% to Fund	
G-Sec	37.34	
6.67% GOI - 17.12.2050	5.81	
6.76% GOI - 22.02.2061	4.61	
6.10% GOI - 12.07.2031	4.41	
6.79% GOI - 15.05.2027	3.78	
7.05% AP SDL 01.09.2035	2.12	
6.79% GOI - 26.12.2029	1.88	
6.45% REC - 07.01.2031	1.83	
8.54% REC - 15.11.2028	1.61	
7.69% GOI - 17.06.2043	0.89	
7.37% GOI - 16.04.2023	0.86	
Others	9.55	
Corporate Debt	54.15	
GOI FRB - 22.09.2033	26.53	
7.09% HDB Financial services Ltd - 17.04.2023	2.56	
7.35% Bajaj Finance Ltd - 10.11.2022	1.77	
8.55% HDFC - 27.03.2029	1.62	
5.65% Bajaj Finance Ltd - 10.05.2024	1.62	
9.05% HDFC - 20.11.2023	1.56	
6.99% IRFC - 04.06.2041	1.42	
8.56% REC - 29.11.2028	1.32	
6.90% IRFC - 05.06.2035	0.99	
5.78% HDFC - 25.11.2025	0.98	
Others	13.78	
ММІ	8.62	
NCA	-0.12	







### KOTAK GROUP SHORT TERM BOND FUND

(ULGF-018-18/12/13-SHTRMBND-107)

📱 Market Outlook 🗣 Fund Performance 🗣 Contents 🗣 Individual Funds 🗳 Group Funds 🚮 🔇 🔪 🖂



#### Investment Objective

Will generate stable returns through investments in a suitable mix of debt and money market instruments.

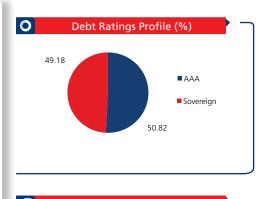
🛗 Date of Ince	eption
19 <sup>th</sup> October 2015	
AUM (in Li	akhs)
10,663.41	
₹ NAV	<b>Г</b>
14.8854	
😃 Fund Man	ager
Debt : Gajendra I	Manavalan
Benchmark 100%-CRISIL Short Term	
	i bond i unu index
Modified Du	uration

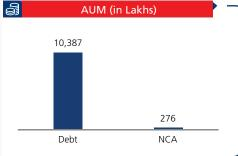
$\Theta$	Modified D	ouration
Debt & Market	Money Instruments :	1.70

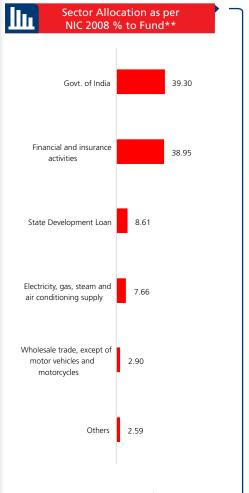
C	Asset Allocation	
	Approved (%)	Actual (%)
Gsec	00 - 50	43
Debt	25 - 75	39
MMI / Others	10 - 75	18

Performance Meter		
	Kotak Group Short Term Bond Fund (%)	Benchmark (%)
1 month	0.7	0.8
3 months	1.3	1.5
6 months	3.0	3.8
1 year	4.6	6.0
2 years	6.2	8.1
3 years	7.5	8.8
4 years	6.5	7.7
5 years	6.7	7.8
6 years	n.a	n.a
7 years	n.a	n.a
10 years	n.a	n.a
Inception	7.0	8.0
	ormance is not of future perfor	

🛑 Portfolio		
Holdings	% to Fund	
G-Sec	27.57	
7.17% GOI - 08.01.2028	4.95	
6.84% GOI - 19.12.2022	4.87	
7.59% GOI - 11.01.2026	4.03	
5.63% GOI - 12.04.2026	3.28	
9.50% GJ SDL - 11.09.2023	2.05	
6.65% Fertilizer Co GOI - 29.01.23	1.46	
9.69% PN SDL - 12.02.2024	1.04	
8.90% KA SDL - 19.12.2022	1.00	
9.17% PN SDL - 11.04.2022	0.97	
7.20% MH SDL -09.08.2027	0.94	
Others	2.99	
Corporate Debt	59.39	
GOI FRB - 22.09.2033	20.33	
7.35% Bajaj Finance Ltd - 10.11.2022	7.75	
5.45% NTPC - 15.10.2025	7.54	
9.05% HDFC - 20.11.2023	5.09	
5.32% NHB - 01.09.2023	4.80	
10.08% IOT Utkal Energy Services Limited - 20.03.2022	2.90	
5.10% Sundaram Finance - 01.12.2023	2.85	
5.78% HDFC - 25.11.2025	1.87	
7.25% HDFC - 17.06.2030	1.67	
9.25% LIC Housing Finance - 12.11.2022	1.18	
Others	3.39	
ММІ	10.46	
NCA	2.59	







### KOTAK GROUP PRUDENT FUND

(ULGF-019-04/07/17-KGPFFND-107)

📱 Market Outlook 💱 Fund Performance 🖺 Contents 🗳 Individual Funds 🗳 Group Funds 👘 🔇 🔪 🖂

#### Investment Objective

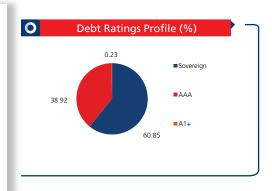
Aims to provide enhanced long term returns by taking a moderate exposure to equity and equity related securities and active management of a fixed income portfolio.



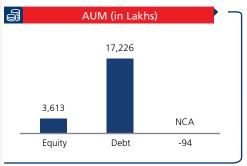
🕒 Asset Allocation			
	Approved (%)	Actual (%)	
Equity	00 - 20	16	
Gsec / Debt	40 - 100	69	
MMI / Others	00 - 40	14	

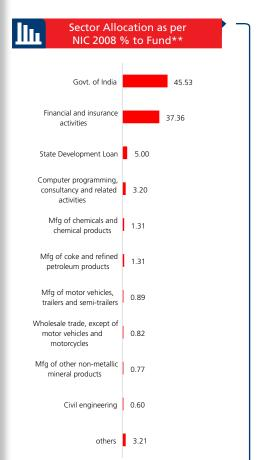
Performance Meter		
	Kotak Group Prudent Fund (%)	Benchmark (%)
1 month	1.97	2.3
3 months	2.6	2.9
6 months	5.9	6.9
1 year	12.5	13.7
2 years	11.0	11.9
3 years	11.4	10.9
4 years	n.a	n.a
5 years	n.a	n.a
6 years	n.a	n.a
7 years	n.a	n.a
10 years	n.a	n.a
Inception	42.1	40.5

Portfolio	
Holdings	% to Fund
Equity	17.42
Infosys Ltd	1.53
Reliance Industries Ltd	1.21
Tata Consultancy Services Ltd	0.98
ICICI Bank Ltd	0.80
SBI ETF Nifty Bank	0.77
ICICI Prudential Bank ETF Nifty Bank Index	0.72
HDFC Bank Ltd	0.66
Kotak Banking ETF - Dividend Payout Option	0.63
Larsen And Toubro Ltd	0.60
Axis Bank Ltd	0.53
State Bank of India	0.50
Housing Development Finance Corp. Ltd	0.44
ICICI Prudential IT ETF	0.41
Maruti Suzuki India Ltd	0.40
Hindustan Unilever Ltd	0.37
Mahindra & Mahindra Ltd	0.34
UltraTech Cement Ltd	0.29
Hindalco Industries Ltd	0.29
S R F Ltd	0.29
Bharti Airtel Ltd	0.25
Others	5.43
G-Sec	31.01
	6.53
6.76% GOI - 22.02.2061 6.67% GOI - 17.12.2050	4.21
6.79% GOI - 26.12.2029	
	3.72
6.10% GOI - 12.07.2031	2.71
6.79% GOI - 15.05.2027	2.25
7.17% GOI - 08.01.2028	2.11
7.05% AP SDL 01.09.2035	1.69
9.50% GJ SDL - 11.09.2023	1.58
6.85% NABARD - 21.03.2031	1.07
7.69% GOI - 17.06.2043	0.59
Others	4.54
Corporate Debt	32.29
GOI FRB - 22.09.2033	21.89
6.99% IRFC - 04.06.2041	3.81
5.65% Bajaj Finance Ltd - 10.05.2024	1.14
9.24% LIC Housing Finance - 30.09.2024	0.64
8.56% REC - 29.11.2028	0.53
5.78% HDFC - 25.11.2025	0.53
7.85% PFC - 03.04.2028	0.51
10.08% IOT Utkal Energy Services Limited - 20.03.2027	0.47
7.35% Bajaj Finance Ltd - 10.11.2022	0.45
7.09% HDB Financial services Ltd - 17.04.2023	0.40
Others	1.92
ММІ	19.74
NCA	-0.46



kotak life





# ANNEXURE



### 🖺 Market Outlook 🖺 Fund Performance 🗳 Contents 🖺 Individual Funds 🖺 Group Funds 🚮 🔇 🔪 🖂

The Break-up of Others is as given below

Equity	Classic Opportunities Fund
Others	36.20
P I Industries Ltd	1.32
Tata Steel Ltd	1.32
Axis Bank Ltd	1.30
Bharat Petroleum Corporation Ltd	1.24
Asian Paints Ltd	1.20
Supreme Industries Ltd	1.05
United Spirits Ltd	1.04
Shree Cement Ltd	1.00
Godrej Consumer Products Limited	0.98
Crompton Greaves Consumer Electricals Limited	
JK Cement Limited	0.97
Emami I td	0.95
Max Financial Services Ltd	0.93
SBI Life Insurance Company Ltd	0.89
Brigade Enterprises Ltd Tech Mahindra Ltd	0.88
Bharat Electronics Ltd	0.85
Wipro Ltd	0.84
Indiamart Intermesh Ltd	0.80
AU Small Finance Bank Ltd	0.78
J B Chemicals & Pharmaceuticals Ltd	0.78
Kajaria Ceramics Ltd	0.78
Titan Industries Ltd	0.76
Mphasis Ltd	0.75
Motherson Sumi Systems Ltd	0.72
ICICI Prudential IT ETF	0.70
Alkem Laboratories Ltd	0.69
Jindal Steel and Power Ltd	0.67
National Thermal Power Corporation Ltd	0.58
Persistent Systems Limited	0.58
Jubilant Foodworks Ltd	0.58
Aavas Financiers Ltd	0.56
P N C Infratech Ltd	0.56
Solara Active Pharma Sciences Limited	0.56
Gujarat Gas Ltd	0.55
Indraprastha Gas Ltd	0.55
V I P Industries Ltd	0.54
Balkrishna Industries Ltd	0.53
United Breweries LTD	0.47
Sheela Foam Limited	0.46
Century Plyboards India Ltd	0.40
Voltas Ltd	0.44
Shriram Transport Finance Co. Ltd	0.43
	0.42
Ashok Leyland Ltd	
Aurobindo Pharma Ltd	0.33
Zomato Ltd	0.32
Angel Broking Ltd	0.31
Zee Entertainment Enterprises Ltd	0.26
Krsnaa Diagnostics Ltd	0.26
ICICI Lombard General Insurance Company Ltd	0.20
Page Industries Ltd	0.15
Sona BLW Precision Forgings Ltd	0.13
6% Zee Entertainment Enterprises Ltd Pref Shar	es 0.001

, Equity	Balanced Fund
Others	18.34
Emami Ltd	0.56
Titan Industries Ltd	0.56
Tech Mahindra Ltd	0.53
P I Industries Ltd	0.52
The Ramco Cements Ltd	0.51
Godrej Consumer Products Limited	0.49
Tata Steel Ltd	0.47
Brigade Enterprises Ltd	0.45
United Spirits Ltd	0.45
Ashok Leyland Ltd	0.45
Aavas Financiers Ltd	0.41
United Breweries LTD	0.40
Kajaria Ceramics Ltd	0.38
V Í P Industries Ltd	0.38
Greenply Industries Ltd	0.38
AU Small Finance Bank Ltd	0.37
Greenpanel Industries Limited	0.36
Jindal Steel and Power Ltd	0.32
Larsen & Toubro Infotech Ltd	0.30
Page Industries Ltd	0.30
Info Edge (India) Limited	0.29
Shriram Transport Finance Co. Ltd	0.29
Krsnaa Diagnostics Ltd	0.29
Bharat Electronics Ltd	0.25
Motherson Sumi Systems Ltd	0.22
Container Corporation of India Ltd	0.21
Angel Broking Ltd	0.12
Indiamart Intermesh Ltd	0.10
Vijava Diagnostic Centre Ltd	0.08
Ami Organics Limited	0.08
6% Zee Entertainment Enterprises Ltd Pref Shares	0.0003

Equity	Frontline Equity Fund
Others	32.30
Bharti Airtel Ltd	1.27
Shree Cement Ltd	1.26
Somany Ceramics Ltd	1.12
Indraprastha Gas Ltd	1.08
Tata Steel Ltd	1.05
Sun Pharmaceuticals Ltd	1.02
Max Financial Services Ltd	0.98
Dixon Technologies India Ltd	0.98
Titan Industries Ltd	0.97
Asian Paints Ltd	0.94
Alkem Laboratories Ltd	0.92
J B Chemicals & Pharmaceuticals Ltd	0.92
Aavas Financiers Ltd	0.92
Emami Ltd	0.90
Interglobe Aviation Ltd	0.89
P I Industries Ltd	0.84
Supreme Industries Ltd	0.83
The Ramco Cements Ltd	0.83
Ashok Leyland Ltd	0.79
Godrej Consumer Products Limited	0.79
Tech Mahindra Ltd	0.76
Brigade Enterprises Ltd	0.76
AU Small Finance Bank Ltd	0.72
United Spirits Ltd	0.72
Larsen & Toubro Infotech Ltd	0.68
Page Industries Ltd	0.67
United Breweries LTD	0.65
Kajaria Ceramics Ltd	0.64
V Í P Industries Ltd	0.64
Bajaj Finance Ltd	0.62
Greenpanel Industries Limited	0.59
Jindal Steel and Power Ltd	0.57
Greenply Industries Ltd	0.55
Rolex Rings Ltd	0.50
Shriram Transport Finance Co. Ltd	0.50
Info Edge (India) Limited	0.49
Krsnaa Diagnostics Ltd	0.48
Bharat Electronics Ltd	0.42
Motherson Sumi Systems Ltd	0.37
Container Corporation of India Ltd	0.33
IndusInd Bank Ltd	0.31
Ami Organics Limited	0.29
Vijaya Diagnostic Centre Ltd	0.29
Indiamart Intermesh Ltd	0.28
Angel Broking Ltd	0.20
6% Zee Entertainment Enterprises Ltd Pref Shares	0.001

Equity	Kotak Opportunities Fund
Others	37.09
P I Industries Ltd	1.36
Tata Steel Ltd	1.35
Axis Bank Ltd	1.31
Bharat Petroleum Corporation Ltd	1.27
Asian Paints Ltd	1.24
Supreme Industries Ltd	1.08
United Spirits Ltd	1.06
Shree Cement Ltd	1.03
Crompton Greaves Consumer Electricals Limiter	
JK Cement Limited	0.98
Emami Ltd	0.98
Godrej Consumer Products Limited	0.98
Max Financial Services Ltd	0.95
SBI Life Insurance Company Ltd	
Brigade Enterprises Ltd	0.90
Tech Mahindra Ltd	0.88
Wipro Ltd	0.87
Bharat Electronics Ltd	0.85
Indiamart Intermesh Ltd	0.84
AU Small Finance Bank Ltd	0.83
Mphasis Ltd	0.80
Titan Industries Ltd	0.79
J B Chemicals & Pharmaceuticals Ltd	0.79
Kajaria Ceramics Ltd	0.78
Alkem Laboratories Ltd	0.75
Motherson Sumi Systems Ltd	0.73
ICICI Prudential IT ETF	0.68
Jindal Steel and Power Ltd	0.67
Jubilant Foodworks Ltd	0.62
National Thermal Power Corporation Ltd	0.60
Aavas Financiers Ltd	0.60
Persistent Systems Limited	0.59
Solara Active Pharma Sciences Limited	0.57
P N C Infratech Ltd	0.57
Indraprastha Gas Ltd	0.57
Guiarat Gas Ltd	0.56
V I P Industries I td	0.55
Balkrishna Industries Ltd	0.54
Sheela Foam Limited	0.48
United Breweries LTD	0.48
Voltas Ltd	0.46
Century Plyboards India Ltd	0.45
Shriram Transport Finance Co. Ltd	0.44
Ashok Leyland Ltd	0.44
Aurobindo Pharma Ltd	0.34
Angel Broking Ltd	0.32
Zomato Ltd	0.28
Zee Entertainment Enterprises Ltd	0.27
Krsnaa Diagnostics Ltd	0.24
ICICI Lombard General Insurance Company Ltd	
Page Industries Ltd	0.16
Sona BLW Precision Forgings Ltd	0.14
6% Zee Entertainment Enterprises Ltd Pref Sha	res 0.01

# ANNEXURE



### 🖫 Market Outlook 🖺 Fund Performance 🔓 Contents 🗳 Individual Funds 🗳 Group Funds 🚮 🔍 🔪 🖂

The Break-up of Others is as given below

Equity K	otak Aggressive Growth Fund
Others	26.69
Bharti Airtel Ltd	1.63
Shree Cement Ltd	1.61
Sun Pharmaceuticals Ltd	1.57
Titan Industries Ltd	1.48
Dalmia Bharat Limited	1.36
Tata Steel Ltd	1.18
Alkem Laboratories Ltd	1.16
Max Financial Services Ltd	1.05
Interglobe Aviation Ltd	1.02
Supreme Industries Ltd	0.99
Godrej Consumer Products Limited	0.99
Indraprastha Gas Ltd	0.93
Ashok Leyland Ltd	0.91
Emami Ltd	0.89
United Breweries LTD	0.88
Page Industries Ltd	0.88
P I Industries Ltd	0.87
Bajaj Finance Ltd	0.80
Jindal Steel and Power Ltd	0.79
The Ramco Cements Ltd	0.78
AU Small Finance Bank Ltd	0.70
Tech Mahindra Ltd	0.66
Shriram Transport Finance Co. Ltd	0.55
Larsen & Toubro Infotech Ltd	0.50
Bharat Petroleum Corporation Ltd	0.44
Container Corporation of India Ltd	0.44
Bharat Electronics Ltd	0.38
IndusInd Bank Ltd	0.36
TATA CONSUMER PRODUCTS LIMITED	0.34
Motherson Sumi Systems Ltd	0.33
SBI Life Insurance Company Ltd	0.21
6% Zee Entertainment Enterprises Ltd Pref	Shares 0.01

Equity	Kotak Dynamic Growth Fund
Others	24.04
Shree Cement Ltd	1.12
Bharti Airtel Ltd	1.01
Somany Ceramics Ltd	0.96
Indraprastha Gas Ltd	0.91
Tata Steel Ltd	0.89
Max Financial Services Ltd	0.83
Sun Pharmaceuticals Ltd	0.79
Titan Industries Ltd	0.77
Asian Paints Ltd	0.77
J B Chemicals & Pharmaceuticals Ltd	0.77
Dixon Technologies India Ltd	0.76
Brigade Enterprises Ltd	0.76
Alkem Laboratories Ltd	0.74
Bajaj Finance Ltd	0.74
Interglobe Aviation Ltd	0.72
Supreme Industries Ltd	0.70
P I Industries Ltd	0.68
The Ramco Cements Ltd	0.67
Emami Ltd	0.65
Tech Mahindra Ltd	0.63
Aavas Financiers Ltd	0.62
United Spirits Ltd	0.59
Page Industries Ltd	0.56
AU Small Finance Bank Ltd	0.54
Larsen & Toubro Infotech Ltd	0.54
United Breweries LTD	0.53
Kajaria Ceramics Ltd	0.52
V I P Industries Ltd	0.50
Greenpanel Industries Limited	0.47
Greenply Industries Ltd	0.46
Godrej Consumer Products Limited	0.42
Info Edge (India) Limited	0.38
Krsnaa Diagnostics Ltd	0.37
Motherson Sumi Systems Ltd	0.29
Container Corporation of India Ltd	0.27
Shriram Transport Finance Co. Ltd	0.26
Indiamart Intermesh Ltd	0.20
Ashok Leyland Ltd	0.17
Angel Broking Ltd	0.16
Bharat Electronics Ltd	0.15
Ami Organics Limited	0.08
Vijava Diagnostic Centre Ltd	0.08
6% Zee Entertainment Enterprises Ltd Pref S	

Equity	Guarantee Fund
Others	15.75
J S W Steel Ltd	0.83
Divis Laboratories Ltd	0.82
Nestle (India) Ltd	0.81
HCL Technologies Ltd	0.79
Power Grid Corporation of India Ltd	0.78
Dr Reddys Laboratories Ltd	0.74
National Thermal Power Corporation Ltd	0.72
Adani Ports and Special Economic Zone Ltd	0.72
Titan Industries Ltd	0.67
Cipla Ltd	0.63
Britannia Industries Ltd	0.62
Wipro Ltd	0.58
Oil & Natural Gas Corporation Ltd	0.58
Grasim Industries Ltd	0.55
Tech Mahindra Ltd	0.55
Bajaj Auto Ltd	0.54
Bajaj Finserv Ltd	0.52
Eicher Motors Ltd	0.49
Shree Cement Ltd	0.47
Hero Honda Motors Ltd	0.46
TATA CONSUMER PRODUCTS LIMITED	0.43
Tata Motors Ltd	0.43
UPL Ltd	0.39
Bharat Petroleum Corporation Ltd	0.35
HDFC Standard Life Insurance Company Ltd	0.31
IndusInd Bank Ltd	0.31
SBI Life Insurance Company Ltd	0.27
Indian Oil Corporation Ltd	0.23
Coal India Ltd	0.16

Equity	Kotak Dynamic Balanced Fund
Others	14.54
HCL Technologies Ltd	0.87
Titan Industries Ltd	0.86
Maruti Suzuki India Ltd	0.85
Hindalco Industries Ltd	0.85
Brigade Enterprises Ltd	0.82
Sun Pharmaceuticals Ltd	0.79
HDFC Standard Life Insurance Company	Ltd 0.76
Coromandel International Ltd	0.74
Mahindra & Mahindra Ltd	0.72
Hero Honda Motors Ltd	0.70
Eicher Motors Ltd	0.65
ICICI Lombard General Insurance Compa	ny Ltd 0.64
Interglobe Aviation Ltd	0.57
Petronet L N G Ltd	0.56
Nestle (India) Ltd	0.52
P N C Infratech Ltd	0.51
Hindustan Petroleum Corporation Ltd	0.50
Jubilant Foodworks Ltd	0.49
SBI Life Insurance Company Ltd	0.44
National Thermal Power Corporation Ltd	0.43
Supreme Industries Ltd	0.34
Bajaj Auto Ltd	0.32
P I Industries Ltd	0.22
TATA CONSUMER PRODUCTS LIMITED	0.22
Britannia Industries Ltd	0.18

Equity	Pension Classic Opportunities Fund
Others	10.51
Titan Industries Ltd	1.53
Shree Cement Ltd	1.44
Sun Pharmaceuticals Ltd	1.41
Hero Honda Motors Ltd	1.32
National Thermal Power Corpora	tion Ltd 1.14
HDFC Standard Life Insurance Co	mpany Ltd 1.09
Cipla Ltd	0.99
Jindal Steel and Power Ltd	0.98
Bharat Petroleum Corporation Lte	d 0.61

# ANNEXURE



🖺 Market Outlook 🖺 Fund Performance 🔓 Contents 🗳 Individual Funds 🗳 Group Funds 🚮 🔇 🔪 🖂

The Break-up of Others is as given below

Equity	Pension Frontline Equity Fund
Others	18.47
Shree Cement Ltd	2.01
UltraTech Cement Ltd	1.91
Sun Pharmaceuticals Ltd	1.80
Mahindra & Mahindra Ltd	1.71
State Bank of India	1.54
Hero Honda Motors Ltd	1.54
HCL Technologies Ltd	1.51
Housing Development Finance Corp. Ltd	1.42
Dr Reddys Laboratories Ltd	1.41
Maruti Suzuki India Ltd	1.41
Britannia Industries Ltd	1.12
IndusInd Bank Ltd	0.55
HDFC Standard Life Insurance Company L	td 0.53

Equity	Kotak Pension Opportunities Fund
Others	16.10
HCL Technologies Ltd	1.58
ICICI Prudential Bank ETF Nifty Bank	k Index 1.58
Hindalco Industries Ltd	1.46
Nestle (India) Ltd	1.20
Cipla Ltd	1.18
Tech Mahindra Ltd	1.17
JK Cement Limited	1.03
National Thermal Power Corporatio	on Ltd 1.00
Britannia Industries Ltd	0.98
Shree Cement Ltd	0.87
Bharat Petroleum Corporation Ltd	0.86
HDFC Standard Life Insurance Com	pany Ltd 0.64
Supreme Industries Ltd	0.62
Hero Honda Motors Ltd	0.61
Brigade Enterprises Ltd	0.58
Eicher Motors Ltd	0.58
I T C Ltd	0.18

Equity	Pension Guarantee Fund
Others	15.42
Nestle (India) Ltd	0.81
Divis Laboratories Ltd	0.81
J S W Steel Ltd	0.81
HCL Technologies Ltd	0.77
Power Grid Corporation of India Ltd	0.77
Dr Reddys Laboratories Ltd	0.73
National Thermal Power Corporation Ltd	0.70
Adani Ports and Special Economic Zone Ltd	0.70
Titan Industries Ltd	0.65
Cipla Ltd	0.62
Britannia Industries Ltd	0.60
Wipro Ltd	0.57
Oil & Natural Gas Corporation Ltd	0.56
Grasim Industries Ltd	0.54
Tech Mahindra Ltd	0.54
Bajaj Auto Ltd	0.53
Bajaj Finserv Ltd	0.52
Eicher Motors Ltd	0.48
Shree Cement Ltd	0.47
Hero Honda Motors Ltd	0.45
TATA CONSUMER PRODUCTS LIMITED	0.42
Tata Motors Ltd	0.42
UPL Ltd	0.38
Bharat Petroleum Corporation Ltd	0.34
IndusInd Bank Ltd	0.30
HDFC Standard Life Insurance Company Ltd	0.30
SBI Life Insurance Company Ltd	0.26
Indian Oil Corporation Ltd	0.22
Coal India Ltd	0.15

Equity	Pension Balanced Fund II
Others	3.11
Britannia Industries Ltd	0.69
HCL Technologies Ltd	0.52
Bharat Petroleum Corporation Ltd	0.41
Eicher Motors Ltd	0.38
Mahindra & Mahindra Ltd	0.35
Interglobe Aviation Ltd	0.33
Hero Honda Motors Ltd	0.26
Indian Oil Corporation Ltd	0.19

Equity k	otak Group Balanced Fund
Others	18.93
Shree Cement Ltd	0.80
Bharti Airtel Ltd	0.76
Asian Paints Ltd	0.72
Somany Ceramics Ltd	0.70
Indraprastha Gas Ltd	0.66
Tata Steel Ltd	0.65
Titan Industries Ltd	0.64
Sun Pharmaceuticals Ltd	0.63
Max Financial Services Ltd	0.62
Dixon Technologies India Ltd	0.59
J B Chemicals & Pharmaceuticals Ltd	0.58
Alkem Laboratories Ltd	0.56
Bajaj Finance Ltd	0.56
Emami Ltd	0.55
Interglobe Aviation Ltd	0.54
Supreme Industries Ltd	0.52
P I Industries Ltd	0.51
The Ramco Cements Ltd	0.51
Godrei Consumer Products Limited	0.49
Tech Mahindra Ltd	0.47
United Spirits Ltd	0.44
Page Industries Ltd	0.44
Brigade Enterprises Ltd	0.44
Larsen & Toubro Infotech Ltd	0.41
Aavas Financiers Ltd	0.41
United Breweries LTD	0.40
V I P Industries Ltd	0.38
Ashok Leyland Ltd	0.38
Kajaria Ceramics Ltd	0.38
AU Small Finance Bank Ltd	0.36
Greenpanel Industries Limited	0.35
Greenply Industries Ltd	0.33
lindal Steel and Power Ltd	0.32
Shriram Transport Finance Co. Ltd	0.32
Krsnaa Diagnostics Ltd	0.29
Bharat Electronics Ltd	
	0.25
Motherson Sumi Systems Ltd	0.22
Container Corporation of India Ltd	0.20
Indiamart Intermesh Ltd	0.19
Angel Broking Ltd	0.12
Info Edge (India) Limited	0.09
Vijaya Diagnostic Centre Ltd	0.08
Ami Organics Limited	0.08
IndusInd Bank Ltd	0.02
6% Zee Entertainment Enterprises Ltd Pref Sh.	
Cipla Ltd	0.0003

#### 🖞 Market Outlook 🗳 Fund Performance 🗳 Contents 🗳 Individual Funds 🗳 Group Funds 🕋 🔍 刘 🖂



#### **Disclaimer** :

Though document is thoroughly researched & prepared by our fund experts, Kotak Mahindra Life Insurance Company Ltd however makes no warranties, representations, promises or statements that the information contained herein is clear, correct, precise or accurate. This document has been prepared for the purpose of providing an overview of KLI funds without taking account of any particular investor's objectives, financial situation or needs. You are therefore requested not to substitute this document with any professional opinion/advice and to use your discretion basis your financial objectives.

#### **Risk factors :**

- Unit Linked Life Insurance Products are different from traditional insurance products and are subject to the risk factors.
- The premium paid in Unit Linked Life Insurance Products are subject to investment risk associated with capital markets and the NAVs of the units may go up or down based on the performance of the fund and factors influencing the capital market and insured is responsible for his/her decisions.
- Kotak Life Insurance is only the name of the Insurance Company and the specified Unit Linked funds do not in any way indicate the quality of the contract, its future prospects or returns.
- Please know the associated risks and the applicable charges from your insurance agent or the intermediary or policy document of the insurer.
- Past performance of any of the funds is not indicative of their future prospects or returns.

#### About Us :

#### Kotak Mahindra Life Insurance Company Ltd.

Kotak Mahindra Life Insurance Company Limited (Kotak Life Insurance) is a 100% owned subsidiary of Kotak Mahindra Bank (Kotak). Kotak Life Insurance provides world-class insurance products with high customer empathy. Its product suite leverages the combined provess of protection and long term savings. Kotak Life Insurance is one of the fastest growing insurance companies in India and has covered over several million lives. For more information, please visit the company's website at https://www.kotaklife.com

#### Kotak Mahindra Group

Established in 1985, Kotak Mahindra Group is one of India's leading financial services conglomerate. In February 2003, Kotak Mahindra Finance Ltd. (KMFL), the Group's flagship company, received banking license from the Reserve Bank of India (RBI), becoming the first nonbanking finance company in India to convert into a bank - Kotak Mahindra Bank Ltd. The Group offers a wide range of financial services that encompass every sphere of life. From commercial banking, to stock broking, mutual funds, insurance and investment banking, the Group caters to the diverse financial needs of individuals and the corporate sector. The Group has a wide distribution network through branches and franchisees across India, and International Business Units. For more information, please visit the company's website at www.kotak.com

#### Trade Logo Disclaimer

Trade Logo displayed above belongs to Kotak Mahindra Bank Limited and is used by Kotak Mahindra Life Insurance Company Ltd. under license.

Kotak Mahindra Life Insurance Company Ltd; Regn. No.: 107, CIN: U66030MH2000PLC128503, Regd. Office: 2nd Floor, Plot # C- 12, G- Block, BKC, Bandra (E), Mumbai - 400 051.

Website: https://www.kotaklife.com WhatsApp: 9321003007 I Toll Free No. - 1800 209 8800